Water Withdrawals in the Delaware River Basin: 2020 Update

# Water Management Advisory Committee (WMAC)

## June 16, 2022

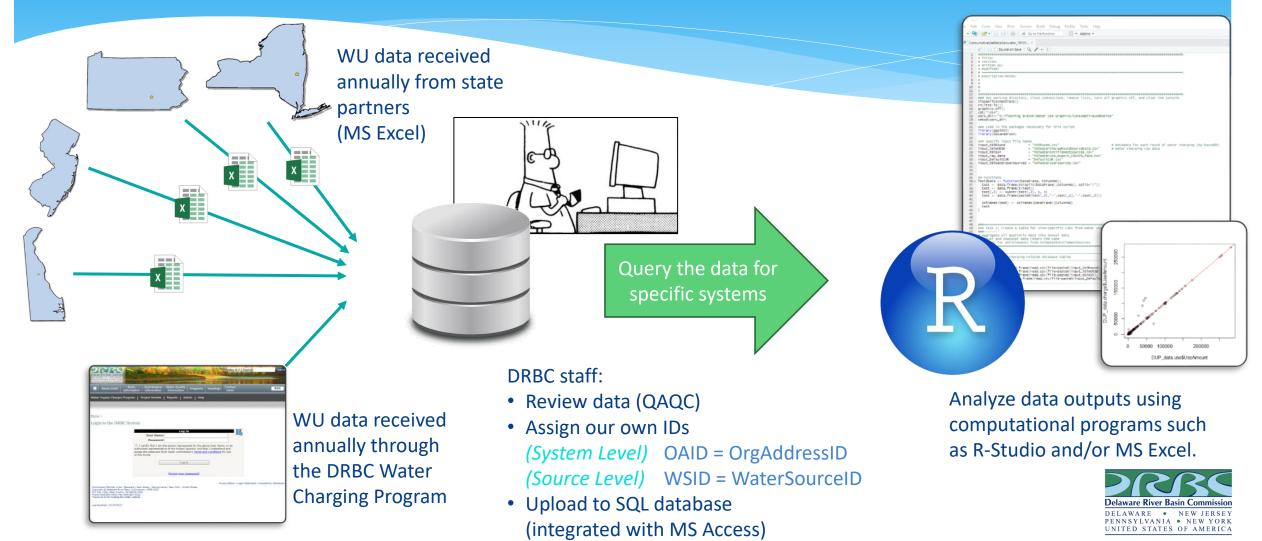
## Michael Thompson, P.E.

DRBC Water Resource Planning Section Water Resource Engineer

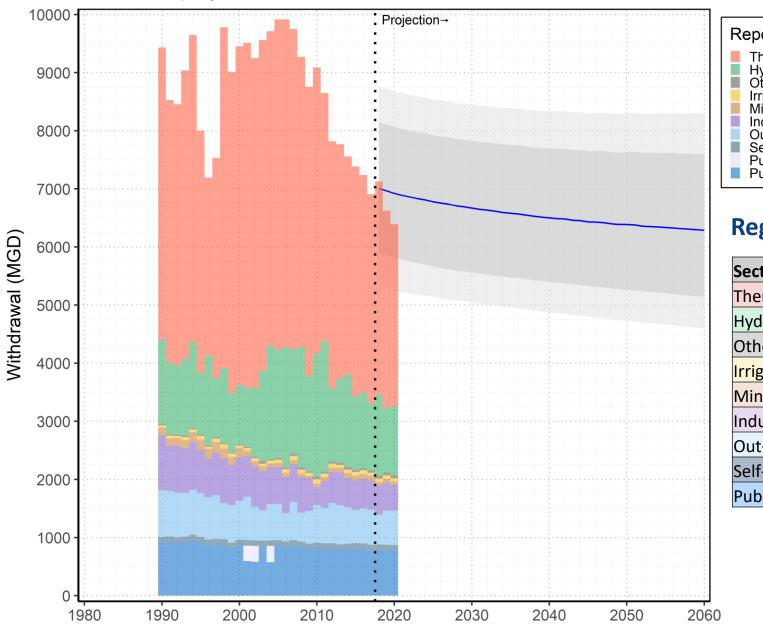
Presented to an advisory committee of the DRBC on June 16, 2022. Contents should not be published or re-posted in whole or in part without permission of DRBC.




## Where does all of this data come from?



#### **Total Water Withdrawals** (ground and surface) from the Delaware River Basin, 2020: Other, 49 DELAWARE PENNSYLVANIA UNITED STATES OF AMERICA 6,390 MGD Irrigation, 55 Mining, 58 Hydroelectric, Industrial, 1,195 NYC Diversion, 499 440 NJ Diversion (D&R Canal), 94 Self-Supplied Domestic, 96 Thermoelectric, **Public Water** 3,128 Supply, 775 Consumptive Use and Out-of-Basin Diversions: 857 MGD Industrial, 18. Thermoelectric Mining,7\_ Hydroelectric Irrigation, 49\_ ■ Other Irrigation Other, Out of Basin Mining Diversions, Thermoelectric, 92 Industrial 594 ■ NYC Diversion NJ Diversion (D&R Canal) Public Water Supply, 83 Self-Supplied Domestic Public Water Supply Self-Supplied Domestic, 10 3



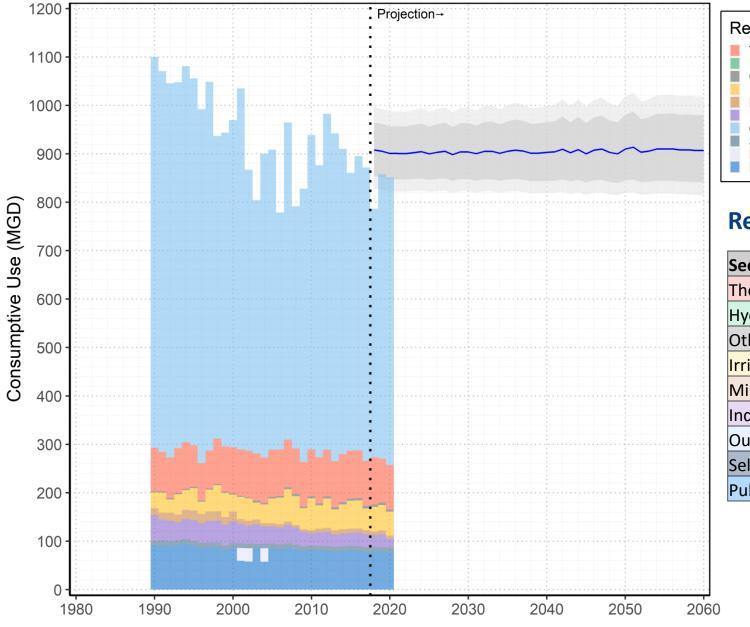
### Historical and projected water withdrawals from the Delaware River Basin



### **Regarding CY2020 data vs. projection:**

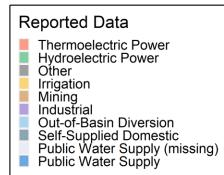
Sector	Projected	Reported	Delta
Thermoelectric Power	3,535.692	3,128.355	-407.338
Hydroelectric Power	1,197.911	1,194.677	-3.233
Other	25.651	48.753	23.102
Irrigation	70.533	54.582	-15.951
Mining	81.383	57.871	-23.513
Industrial	489.268	440.443	-48.825
Out-of-Basin Diversion	618.804	593.571	-25.233
Self-Supplied Domestic	96.159	96.159	0.000
Public Water Supply	806.509	775.257	-31.252





Date (Year)

### Historical and projected consumptive water use in the Delaware River Basin



## **Regarding CY2020 data vs. projection:**

Sector	Projected	Reported	Delta
Thermoelectric Power	94.539	92.016	-2.523
Hydroelectric Power	0.000	0.000	0.000
Other	4.034	4.557	0.523
Irrigation	63.480	49.118	-14.362
Mining	8.721	6.944	-1.776
Industrial	20.905	17.727	-3.179
Out-of-Basin Diversion	618.804	593.571	-25.233
Self-Supplied Domestic	9.616	9.616	0.000
Public Water Supply	80.651	77.526	-3.125

