# New Jersey Resident Return

# NJ-1040

### This Booklet Contains:

- Form NJ-1040 Resident Return
- Form NJ-1040-H Property Tax Credit Application
- Form NJ-1040-V Payment Voucher
- Form NJ-2450 Claim for Excess Unemployment/ Disability/Family Leave Insurance Contributions
- Form NJ-630 Application for Extension
- Form ST-18 Use Tax Return

Did you make Internet, catalog, or out-of-State purchases? You may owe New Jersey use tax. See page 35.

2014 NJ-1040

### 2014 New Jersey Income Tax Resident Return

Located to the right, you will find an insert. If you received a booklet with your name and address preprinted on the face of the NJ-1040 insert, the insert contains your preprinted mailing label, preprinted payment voucher, and an extension application. If your name and address are not preprinted on the insert, it contains only a payment voucher and an extension application.

### What You Need to Know:

- **Filling in the Ovals.** When completing your forms, fill in the applicable ovals completely, as shown. This will ensure that your form is scanned successfully.
- Use only blue or black ink when completing your forms.
- Do not staple, paper clip, tape, or use any other fastening device.
- Do not make any changes or corrections to any information that is preprinted on the forms.
- Do not use the mailing label if any of the preprinted information is inaccurate. Instead, print or type all the information in the spaces provided.
- Do not use the preprinted payment voucher or extension application if you filed a joint return last year and this year you are filing your return under your own social security number or you are filing a joint return with a different person.
- Make no entry on unused lines or any line where the amount to be reported is zero or less. (Exception: If you owe no use tax, enter "0.00" on Line 45.)
- Do not place the mailing label on the payment voucher or extension application.
- Make sure all numbers entered on these forms are placed within the boundaries of each box. Do not use dollar signs or dashes.
   When rounding, enter zeros after the decimal point for cents.

Print or type numbers as follows:

П	2	3	4	5	6	7	8	9	0
---	---	---	---	---	---	---	---	---	---

### **Return Label**

If the insert to the right contains a preprinted name and address label, and all the information on the label is correct, use the label on your Form NJ-1040 (or Form NJ-1040-H). See page 14 for more information about the mailing label.

# INSERT

### Payment Voucher (Form NJ-1040-V)

Use the payment voucher (Form NJ-1040-V) only if you owe tax on your 2014 return and you are paying by check or money order. Do not send in the payment voucher if you are due a refund and/or credit on your 2014 return. Mail the payment voucher with your check or money order in the same envelope with your tax return. If you are paying your taxes by check or money order, enter the amount of your payment in the boxes below the signature line on the front of the return.

### Paying by E-Check or Credit Card

You may pay your 2014 New Jersey income taxes or make a payment of estimated tax for 2015 by electronic check (e-check) or credit card (Visa, American Express, MasterCard, or Discover). See "How to Pay" on page 10. If you pay your taxes by e-check or credit card, do not send in the payment voucher, and do not enter the amount of your payment on the front of the return.

### **Extension Application (Form NJ-630)**

See the instructions on page 9 of this booklet for information on filing an application for extension of time to file your income tax return. Mail the completed extension application and any related payment to the address on the front of Form NJ-630.

Note: You may file a request for a six-month extension online until 11:59 p.m. on April 15, 2015, at: www.state.nj.us/treasury/taxation/. If you are required to make a payment with your online extension application, you must make your payment by e-check or credit card.

# **Table of Contents**

NJ FastFile	<u>2</u>
General Filing Information	<u>5</u>
Who Must File	<u>5</u>
Part-Year Residents	<u>6</u>
Military Personnel	<u>8</u>
Extension of Time to File	9
How to Pay <u>1</u>	<u>0</u>
Where to Send Your Return1	<u>0</u>
Estimated Tax11	<u>2</u>
Penalties, Interest, and Collection Fees1	<u>2</u>
Taxpayer Identification1	4
Filing Status1	<u>4</u>
Personal and Dependent Exemptions1	<u>5</u>
Dependents' Information1	<u>6</u>
Income <u>1</u>	<u>6</u>
Pension and Other Retirement Income Exclusions2	<u>5</u>
Deductions2	<u>7</u>
Property Taxes/Rent2	<u>9</u>
Property Tax Deduction/Credit3	<u>2</u>
Computing Your Tax Liability3	<u>5</u>
Payments/Credits	<u>7</u>
Credit for Income Taxes Paid to Other Jurisdictions3	<u>5</u>
New Jersey Earned Income Tax Credit3	<u>8</u>
Use Tax Due3	<u>5</u>
Charitable Contributions3	<u>9</u>
Schedule A — Taxes Paid to Other Jurisdiction	0
Schedule B — Disposition of Property4	<u>4</u>
Schedule NJ-BUS-1 — Business Income Summary4	<u>5</u>
Assembling Your Return4	<u>7</u>
Property Tax Credit Application (for Qualified Seniors Only)4	<u>8</u>
County/Municipality Codes5	<u>0</u>
Tax Table5	<u>2</u>
Tax Rate Schedules <u>6</u>	<u>1</u>
Information, Forms, and Assistance6	<u>2</u>
Index 6	4



CHRIS CHRISTIE

Governor

KIM GUADAGNO

Lt. Governor

Andrew P. Sidamon-Eristoff
State Treasurer

Dear Taxpayer,

Every year more and more New Jersey residents file their State income tax returns electronically. That means each year more of your friends and neighbors are filing their returns more easily and getting their refunds faster than if they filed a paper return. If you are not taking advantage of one of our electronic filing options, why not? Give it a try and get your refund faster! See the next page to determine which option is best for you.

Before you begin, review what's new for tax year 2014:

- Electronic Filing Opt-Out Form. Many tax preparers are required to electronically file all the returns they prepare. If you have a tax preparer complete your return, you can still choose to file by paper as long as you fill out Form NJ-1040-O, E-File Opt-Out Request Form. Beginning this year, you must include the form with your return when you file, and your preparer must indicate that it is enclosed by filling in the oval in the section where he or she signs your return. See page 13.
- Alternative Business Calculation Adjustment. The percentage used to calculate the Alternative Business Calculation Adjustment on Schedule NJ-BUS-2 increases to 30 percent for 2014 as part of a five-year phase-in. If you have losses in certain business-related income categories, you will use this percentage to calculate an adjustment to your taxable income. See page 28 for more information.

Look for "New for 2014" throughout the instructions for other changes. Make sure you read and follow all of the instructions carefully. Review the checklists for "Avoiding Common Mistakes" on page 6 and "Assembling Your Return" on page 47 before you submit your return to prevent processing delays.

If you have questions about filing your New Jersey return, visit our website at www.state.nj.us/treasury/taxation/ for additional resources. You can also call our Automated Tax Information System at 1-800-323-4400 or 609-826-4400 for prerecorded information on a variety of tax topics. If you would rather speak with a Division representative, contact our Customer Service Center at 609-292-6400 for assistance.

Sincerely,

Michael J. Bryan

Director

Division of Taxation



# It's Fast, Secure & **PAPER-FREE!**

Whether you use NJ WebFile or NJ E-File, there's an NJ FastFile option for you! When you file electronically you'll get your refund faster, and you can choose direct deposit. Check the chart below, then visit **www.njfastfile.com** or call 1-800-323-4400.

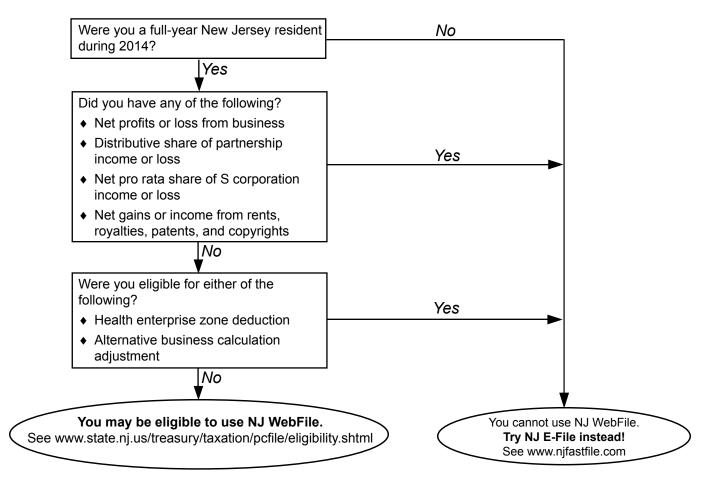
### NJ WebFile

You must be a full-year resident of New Jersey for 2014 and meet certain other eligibility criteria to use NJ WebFile. Visit www.njwebfile.com to prepare your Form NJ-1040 return on our secure website. Nothing to buy and no filing fees.

### NJ E-File

You can file your Form NJ-1040 for 2014 using NJ E-File, whether you are a full-year resident or a part-year resident. Use tax software you purchase, go to an online tax preparation website, or have a tax preparer file your return. (You may file *both* Federal and State income tax returns.)

### Which Works Best for Me — NJ WebFile or NJ E-File?



# **NJ** Charitable Funds

### Line 59 - New Jersey — Endangered Wildlife Fund



Help keep NJ's wildlife in our future! Over 70 endangered and threatened species struggle for survival in NJ and each day brings them closer to extinction. Your donation goes directly to conservation, research, restoration, and education — real dollars that help the

Endangered & Nongame Species Program protect imperiled animals such as the bald eagle, bobcat, and bog turtle, plus over 400 other nongame species in NJ. Your contribution will also provide critical matching funds for federal grants, so this year please "Check Off for Wildlife." For more information visit www.NJFishandWildlife.com/ensphome.htm.

### Line 60 - New Jersey — Children's Trust Fund...



"A Person Who Cares Can Prevent Child Abuse" Your donation will make a difference for New Jersey's children! CTF funds are used to prevent child abuse and neglect by implementing programs and practices with a proven track record of promoting

child well-being and strengthening families to ensure that children grow up healthy, happy, and safe. We rely on your support! CTF funds come entirely from voluntary contributions. For more information contact: NJ Children's Trust Fund, PO Box 717, Trenton, NJ 08625-0717. Phone: 609-888-7394. Web: www.njchildrenstrustfund.org.

### Line 61 - New Jersey — Vietnam Veterans' Memorial **Fund**



"To Remember, To Heal, To Honor"

Your support honors 1,563 New Jerseyans whose names are engraved on the Memorial, provides for programs assisting veterans and their families, and helps us teach future generations about this unique time in our nation's

history at the Vietnam Era Museum and Educational Center. For more information, write: New Jersey Vietnam Veterans' Memorial, PO Box 648, Holmdel, NJ 07733 or call: 732-335-0033. Visit us on the Web at www.njvvmf.org.

### Line 62 - New Jersey — Breast Cancer Research Fund



Your State tax refund today helps our daughters tomorrow. Join the fight against breast cancer and help New Jersey based researchers find a cure now so our daughters won't have to fight this disease in the future. 100% of your donation supports research

relating to the prevention, screening, treatment, and cure of breast cancer. For further information, visit: The New Jersey Commission on Cancer Research (www.nj.gov/health/ccr/).

### Line 63 - New Jersey — U.S.S. New Jersey Educational Museum Fund

### Mission: Support the Battleship New Jersey



Help the continued restoration and preservation of our TLESHIP nation's most decorated battleship — the Battleship New Jersey Museum and Memorial along the Camden Waterfront. Your contribution goes directly to restoring

this historic vessel and expanding her educational programs for all residents of our state to enjoy and learn. For more information, visit www. battleshipnewjersey.org or call 1-866-877-6262. Tours available daily or spend a night aboard the Battleship.

### Line 64 - New Jersey — Other Designated Contribution 01 - Drug Abuse Education Fund



The epidemic of drug abuse needs your help! Your contribution helps New Jersey children receive valuable education from highly trained uniformed law enforcement officers and teachers. Research has shown that the more resistance education children receive, the

more likely they will be drug free. The monies raised will help maintain the K-12 programming and educational programs. For more information contact D.A.R.E. New Jersey at 202 Davis Station Rd., Cream Ridge, NJ 08514 or call 1-800 DARENJ1. Web address: www.darenj.com.

### Line 64 - New Jersey — Other Designated Contribution 02 - Korean Veterans' Memorial Fund



"To Honor, Educate, Recognize, and Commemorate." ERSEY Your support to the Korean War Memorial in Atlantic Norean War City honors all the New Jerseyans who served and M E M O R I A L especially the more than 889 soldiers who died during the Forgotten War. Your contribution will be

used to maintain this place of honor. For more information, write: Korean War Memorial, c/o Dept. of Military and Veterans Affairs, PO Box 340, Eggert Crossing Road, Trenton, NJ 08625-0340. Phone: 609-530-7049. http://www.nj.gov/military/korea/.

### Line 64 - New Jersey — Other Designated Contribution 03 - Organ and Tissue Donor Awareness Education Fund



More than 5,000 people in NJ are waiting for a lifesaving organ transplant. Nationally, 18 people die each day while waiting for a donated organ. Say yes to organ lew Jersey and tissue donation each time you apply for or renew your NJ driver's license or State ID, or register online

to be a donor. You have the power to save lives. Begin today by checking off Line 64 to help fund organ and tissue donor awareness and education in NJ. For more information or to register as a donor, visit www.donatelifenj.org.

### Line 64 - New Jersey — Other Designated Contribution 04 - NJ-AIDS Services Fund



New Jersey currently ranks fifth in the country in total cases of HIV infection with an estimated 60,000 people living with HIV/AIDS. Your donation will be used for prevention, education, treatment and research.

### Line 64 - New Jersey — Other Designated Contribution 05 - Literacy Volunteers of America - New Jersev Fund

"Literacy is the key to personal freedom."



Since 1979, Literacy New Jersey has supported literacy programs throughout NJ. Programs train and match volunteers with adults who are learning to read, write or speak English. Over 5,000 adults are served yearly.

Your donation will help adults learn the literacy skills needed as parents, workers, and citizens. For more information call Literacy New Jersey at 1-800-848-0048 or visit our website at literacynj.org.

# **NJ** Charitable Funds

### Line 64 - New Jersey — Other Designated Contribution 06 - New Jersey Prostate Cancer Research Fund



Donate for Dad. Over the past several years, New Jersey has had the dubious distinction of consistently ranking in the top ten states in the nation for prostate cancer incidence and mortality. So join our fight against prostate cancer and help New Jersey cancer

researchers find a cure. 100% of your donation supports approved prostate cancer research relating to the prevention, screening, treatment, and cure of prostate cancer. For further information, visit: The New Jersey Commission on Cancer Research (www.nj.gov/health/ccr/).

### Line 64 - New Jersey — Other Designated Contribution 07 - World Trade Center Scholarship Fund



Contributions to The New Jersey World Trade Center Scholarship will aid the dependent children and surviving spouses of New Jersey residents who were WTC Scholarship killed in the terrorist attacks against the United States on September 11, 2001, or who died as a result of

injuries received in the attacks, or died as a result of illness caused by exposure to the attack sites. This scholarship is intended to defray a portion of higher education expenses incurred by eligible full-time college students. For more information visit www.njgrants.org.

### Line 64 - New Jersey — Other Designated Contribution 08 - New Jersey Veterans Haven Support Fund



New Jersey has an estimated 5,000 to 6,000 homeless veterans within its borders. The military teaches us to retrieve our wounded and bring them home. Our Veteran's Haven programs, North and South, aim to meet this challenge on the streets, in the shelters, and

at the front line of human existence where our brothers and sisters find themselves in their greatest time of need. We have 200 beds where we house veterans for up to 2 years and ensure they are provided with the services that will assist them in returning to their communities as productive members.

### Line 64 - New Jersey — Other Designated Contribution 09 - Community Food Pantry Fund



New Jersey's food pantries assist individuals in need by providing them with nutritious foods they may not be able to afford. The Community Food Pantry Fund was established to allow each taxpayer the opportunity to help by indicating on their New Jersey income tax

return that a portion of their tax refund or an enclosed contribution shall be deposited in this special fund for the purchase and/or distribution of food in conjunction with the terms of the State Food Purchase Program for those in need. For more information, go to www.state.nj.us/agriculture/divisions/fn/.

### Line 64 - New Jersey — Other Designated Contribution 10 - Cat and Dog Spay/Neuter Fund



Help Save the Lives of NJ Dogs and Cats!! Every ew Jersey vear too many dogs and cats are euthanized in NJ //NEUTER animal shelters. Spaying and neutering pets is the most humane and efficient strategy to prevent unwanted births and reduce euthanasia. The Animal Population

Control Program provides spay/neuter services at a reduced rate (\$10 or \$20) for pets owned by NJ residents on public assistance or adopted from NJ animal shelters/rescue groups. Your contribution will help to save animals' lives. For more information, go to http://nj.gov/health/cd/izdp/vph.shtml.

### Line 64 - New Jersey — Other Designated Contribution 11 - New Jersey Lung Cancer Research Fund



Lung Cancer is the #1 cause of cancer mortality among men and women in New Jersey and the United States. Annually, almost 6,000 new cases of lung cancer are diagnosed in New Jersey accompanied by about 4,300 deaths due to the disease. 100% of your donation

supports research grants relating to the prevention, screening, treatment, and eventual cure of this disease. All donations will be used and administered by the New Jersey Commission on Cancer Research (NJCCR). For additional information call 1-609-292-4043 or visit www.state.nj.us/health/ccr/.

### Line 64 - New Jersey — Other Designated Contribution 12 - Boys and Girls Clubs in New Jersey Fund



Studies show that for every \$1 spent by the Boys & Girls Clubs, \$15 of positive economic activity is generated by increased graduation rates and BOYS & GIRLS CLUBS reductions in juvenile crime and pregnancy. Every day tens of thousands of youth end their school day by

participating in local Boys & Girls Clubs' youth development programs. Our kids engage in programming that will provide them with the support and tools to help them succeed. Invest in the future of NJ by making a donation this year, www.bgcnj.org.

### Line 64 - New Jersey — Other Designated Contribution 13 - NJ National Guard State Family Readiness Council **Fund**



New Jersey National Guard members and their families are facing financial hardships as a result of being deployed overseas. These "Hometown Heroes" need our help. The National Guard State Family Readiness Council assesses the needs of these

soldiers, airmen, and their families and finds solutions on a state level. Our grant program provides funds to Guard members and their families in need. For more information visit www.nationalguardsfrc.org.

### Line 64 - New Jersey — Other Designated Contribution 14 - American Red Cross - NJ Fund



Whether it is a hurricane or a heart attack, a call for blood or a call for help, the American Red Cross is there. We empower ordinary people to perform extraordinary acts in emergency situations. We train. We mobilize. We connect donors and volunteers to

those in urgent need of a helping hand. Please check off Line 64 and fund Red Cross services in New Jersey. Join Us! Visit www.redcross.org to learn more.

### Line 64 - New Jersey — Other Designated Contribution 15 - Girl Scouts Councils in New Jersey Fund



Your contribution will ensure that every girl in New Jersey has the opportunity to grow and learn with Girl Scouts. Through Girl Scouts, 93,295 girls in NJ build courage, confidence, and character and make the world a better place. Help us recruit, train, and assist

the 44,580 volunteers who serve our girls and help support the program resources and facilities that give girls a safe, nurturing place to grow and explore their interests. For more information about the premier leadership experience for girls, visit http://girlscouts.org/councilfinder/.

### **Filing Information**

- Your filing status and gross income determine whether you have to file a tax return
- Age is not a factor in determining whether a person must file. Even minors (including students) and senior citizens must file if they meet the income filing requirements.
- Gross income means taxable income after exclusions but before personal exemptions and deductions are subtracted. It does not include nontaxable benefits. See page 18 to find out which types of income are not taxable.
- Members of the Armed Forces (and their spouses) see page 8 for additional information.

Use the chart to determine whether you must file a tax return. This chart is a guide only and may not cover every situation. If you need assistance, contact the Division's Customer Service Center (609-292-6400).

Domicile. A domicile is any place you regard as your permanent home—the place to which you intend to return after a period of absence (as on vacation abroad, business assignment, educational leave, etc.). A person has only one domicile, although he or she may have more than one place to live. Once established, your domicile continues until you move to a new location with the intent to establish your permanent home there and to abandon your New Jersey domicile. Moving to a new location, even for a long time, does not change your domicile if you intend to return to New Jersey.

A place of abode, whether inside or outside of New Jersey, is not permanent if it is maintained only during a temporary stay for the accomplishment of a particular purpose (e.g., temporary job assignment). If New Jersey is your domicile, you will be considered a resident for New Jersey tax purposes *unless* you meet all three conditions for nonresident status (see chart). Likewise, if New Jersey is not your domicile, you will only be considered a New Jersey resident if you maintain a permanent home and spend more than 183 days here.

### Who Must File a New Jersey Income Tax Return

# You must file a return if— your filing status is: Single Married/CU partner, filing separate return Head of household Qualifying widow(er)/surviving CU partner and your gross income from everywhere for the entire year was more than the filing threshold: \$10,000 \$20,000

### Also file a return if-

- You had New Jersey income tax withheld and are due a refund.
- You paid New Jersey estimated taxes for 2014 and are due a refund.
- You are eligible for a New Jersey earned income tax credit or other credit and are due a refund.

### Which Form to File

### Full-Year Resident — Form NJ-1040

- New Jersey was your domicile (permanent legal residence) for the entire year; or
- New Jersey was not your domicile, but you maintained a *permanent\** home in New Jersey for the entire year and spent more than 183 days here. (Members of the Armed Forces and their spouses/civil union partners see page 8.)

### Part-Year Resident — Form NJ-1040

You met the definition of resident for only part of the year.

**Note:** You may have to file both a part-year resident and a part-year nonresident return if you received income from New Jersey sources during the period you were a nonresident. See page 6.

### Nonresident — Form NJ-1040NR

- New Jersey was not your domicile, and you spent 183 days or less here; or
- New Jersey was not your domicile, you spent more than 183 days here, but you did not maintain a *permanent\** home here.

You may also be considered a nonresident for **New Jersey income tax purposes** if you were domiciled in New Jersey and you met **all** three of the following conditions for the entire year:

- 1. You did not maintain a permanent home in New Jersey; and
- 2. You did maintain a permanent home outside of New Jersey; and
- 3. You did not spend more than 30 days in New Jersey.
- \*A home (whether inside or outside of New Jersey) is not permanent if it is maintained only during a temporary or limited period for the accomplishment of a particular purpose. Likewise, a home used only for vacations is not a permanent home.

New Jersey Residents Working/Living Abroad. If New Jersey is your domicile and you are considered a New Jersey resident for tax purposes (see chart above), you are subject to tax on income from all sources (worldwide income) regardless of where you are living. New Jersey resident individuals living abroad are subject to the same income tax filing and payment requirements, including the requirement

to make estimated tax payments (see "Estimated Tax" on page 12), that apply to individuals living in New Jersey. New Jersey residents who have income from abroad are not eligible to claim a credit for taxes paid to other jurisdictions for taxes paid on such income to Canada, Puerto Rico, or any foreign country or territory. See page 40.

# Guidelines for Part-Year Residents

Filing Requirements. Any person who became a resident of this State or moved out of this State during the year is subject to New Jersey income tax for that portion of the income received while a resident of New Jersey. Part-year residents must file a resident return and prorate all exemptions, deductions, and credits, as well as the pension and other retirement income exclusions, to reflect the period covered by the return. A person who receives income from a New Jersey source while a nonresident must file a New Jersey nonresident return.

If you were a New Jersey resident for only part of the taxable year, you are subject to the tax if your income for the *entire* year was more than the filing threshold amount for your filing status (see chart on page 5), even though the income reported for your period of residence was equal to or below the threshold. If the income received during the entire year was equal to or less than the filing threshold amount, you must enclose a copy of your Federal income tax return or a statement to that effect if you did not file a Federal return.

Note: If you derived any income from New Jersey sources during your period of nonresidence, it may also be necessary to file a New Jersey nonresident return. Allocate any withholdings between the resident and nonresident returns. For more information, see Form NJ-1040NR, New Jersey nonresident return and instructions.

Line 14 - Wages. You must determine from each W-2 you receive the portion of your "State wages, tips, etc." that you earned while you were a New Jersey resident. If your W-2 indicates only wages earned while you were a New Jersey resident, use the amount from the "State wages, tips, etc." box. If your employer did not separate your resident and non-resident wages on the W-2, you must prorate the "State wages, tips, etc." amount for the period of time you lived in New Jersey. Add the amounts reportable for the time you were a New Jersey resident and enter the total on Line 14.

### **AVOIDING COMMON MISTAKES**

Check the following items to avoid delays in processing returns and refunds.

- ✓ **Use the correct form.** Form NJ-1040 should be used by part-year residents as well as full-year residents. Use only a 2014 return for the 2014 tax year.
- ✓ **Read the instruction booklet** before completing the return.
- ✓ Use only blue or black ink when completing forms.
- Enter all numbers within the boxes. Do not use dollar signs or dashes.
- ✓ **Do not report a loss on Form NJ-1040.** Make no entry on lines where the amount to be reported is zero or less, *except* for Line 45, Use Tax Due on Internet, Mail-Order, or Other Out-of-State Purchases. If no use tax is owed, enter "0.00" on Line 45.
- Make no entry on unused lines.
- ✓ When rounding, enter zeros after the decimal point for cents.
- ✓ Check name, address, social security number, and county/municipality code for accuracy.
- ✓ Enter last name first when writing it on the tax return. This is different from the Federal return.
- ✓ Fill in only one oval for your filing status.
- ✓ Use "STATE WAGES" figure from Box 16 of your W-2, NOT Federal wages figure. If you received wages from sources outside New Jersey, you may need to adjust this figure to reflect New Jersey tax law.
- ✓ Enclose all W-2s with your return. Also enclose 1099-Rs and 1099-MISCs that indicate NJ withholdings.
- ✓ **Locate the correct column** for your filing status in the Tax Table when calculating your New Jersey tax liability on Line 40.
- ✓ **Request a refund** by completing Line 66.
- ✓ Check your math.
- ✓ **Sign and date your return.** Both spouses/civil union partners must sign a joint return
- ✓ Enclose a copy of death certificate and fill in oval above signature line if refund is due and you want check to be issued in name of surviving spouse or estate. See page 11.
- ✓ Send only one return or property tax credit application per envelope.
- ✓ **Keep a copy of your return** and all supporting documents or schedules.
- ✓ **Changes or mistakes** to your original return may be corrected by filing an amended return. See page 12.

Do not include any W-2(s) where the total W-2 income was derived from out-of-State sources during the time you were a nonresident.

Other Income. For interest, dividends, pensions, and other income, include on your return only those amounts received while a resident of New Jersey. Part-year resident partners and, in general, S corporation shareholders must prorate the entity's income based on the number of days in the entity's fiscal year that you were a resident divided by 365 (366 for leap years). Partners and shareholders

should see Tax Topic Bulletin GIT-9P, *Income From Partnerships*, or GIT-9S, *Income From S Corporations*, for instructions on reporting distributive share of partnership income and net pro rata share of S corporation income.

Line 27a - Pension Exclusion. If you were a New Jersey resident for only part of the taxable year and had total income for the *entire year* of \$100,000 or less before subtracting any pension exclusion, you may qualify for a pension exclusion if you meet the other eligibility requirements. If you qualify, prorate the

Part-Year Residents - continued

exclusion by the number of months you were a New Jersey resident. For this calculation 15 days or more is a month.

Line 27b - Other Retirement Income Exclusion. If you (and/or your spouse/ civil union partner if filing jointly) were 62 or older on the last day of the tax year, you may qualify to exclude other income on Line 27b. There are two parts to the total exclusion: Part I, the unclaimed portion of your prorated pension exclusion, and Part II, a special exclusion for taxpayers who are unable to receive Social Security or Railroad Retirement benefits. Do not complete Worksheet D on page 26 to calculate the total exclusion amount you are eligible to claim. Instead, calculate your total exclusion as follows:

Part I. Total the earned income (wages, net profits from business, partnership income, and S corporation income) you received for the *entire year*. If your earned income for the entire year was \$3,000 or less and you did not use your entire *prorated* pension exclusion at Line 27a, you may be able to use the unclaimed pension exclusion at Line 27b provided total income for the entire year before subtracting any pension exclusion was \$100,000 or less.

**Part II**. If you are unable to receive Social Security or Railroad Retirement benefits, but would have been eligible for benefits had you fully participated in either program, you may also be eligible for an additional exclusion, whether or not you used all of your *prorated* pension exclusion on Line 27a.

For more information see Tax Topic Bulletin GIT-6, *Part-Year Residents*.

### **Line 29 - Total Exemption Amount.**

Your total exemptions must be prorated based on the number of months you were a New Jersey resident. For this calculation 15 days or more is a month.

Total 
$$\times \frac{\text{Mos. NJ Resident}}{12} = \text{Line } 29$$

See the instructions for Line 29 on page 27 to calculate the "total exemption amount" to be prorated.

**Lines 30 through 34 - Deductions.** You may deduct the following based on the actual amounts paid for the period of time you lived in New Jersey:

 Medical expenses, qualified Archer medical savings account (MSA) contributions, and health insurance costs of the self-employed (use Worksheet E on page 28)

# Alimony and separate maintenance payments

Qualified conservation contributions

In addition, eligible taxpayers may qualify for:

- A prorated Health Enterprise Zone (HEZ) deduction.
- An alternative business calculation adjustment based on the business income (losses) reported during their period of residence.

**Line 38 - Property Tax Deduction.** You may also be eligible to claim a deduction for property taxes you paid, or rent constituting property taxes (18% of rent due and paid) during the time you were a resident. When you do the calculation to determine whether the deduction or credit is better for you, prorate the minimum tax benefit of \$50 (\$25 if you and your spouse/civil union partner file separate returns but maintain the same principal residence) based on the number of months you occupied your New Jersey residence. For this calculation 15 days or more is a month. Use this prorated amount instead of \$50 (\$25 if you and your spouse/ civil union partner file separate returns but maintain the same principal residence) at line 8, Worksheet F or line 5, Worksheet I.

Line 49 - Property Tax Credit. You must prorate the amount of any property tax credit on Line 49 based on the number of months you occupied your qualified New Jersey residence. For this calculation 15 days or more is a month.

Line 51 - New Jersey Earned Income Tax Credit. If you are eligible and filed for a Federal earned income credit, you may also qualify for a New Jersey earned income tax credit. The amount of your credit must be prorated based on the number of months you were a New Jersey resident. For this calculation 15 days or more is a month.

For more information, see Tax Topic Bulletin GIT-6, *Part-Year Residents*.

### TAXPAYERS' BILL OF RIGHTS

The New Jersey Taxpayers' Bill of Rights simplifies tax administration and ensures that all taxpayers—individuals and businesses alike—are better informed and receive fair and equitable treatment during the tax collection process. Highlights of the Taxpayers' Bill of Rights include:

### Service—

- Division must respond to taxpayers' questions within a reasonable time period.
- Notices of taxes and penalties due must clearly identify the purpose of the notice and must contain information about appeal procedures.

### Appeals—

• Time to appeal to the Tax Court is generally 90 days.

### Interest on Refunds—

- Interest is paid at the prime rate on refunds for all taxes when the Division takes more than six months to send you a refund.
- You may request that your overpayment of this year's tax be credited towards next year's tax liability, however, interest will not be paid on overpayments that are credited forward.

For more information on the rights and obligations of both taxpayers and the Division of Taxation under the Taxpayers' Bill of Rights, see our publication ANJ-1, *New Jersey Taxpayers' Bill of Rights*.

### Guidelines for Military Personnel

Residents. A member of the Armed Forces whose home of record (domicile) is New Jersey when entering the service remains a resident of New Jersey for income tax purposes, and must file a resident return even if assigned to duty in another state or country, unless he or she qualifies for nonresident status (see chart on page 5). If you are a New Jersey resident, you are subject to tax on all your income regardless of where it is earned, unless the income is specifically exempt from tax under New Jersey law. You must report your military pay, including combat pay, as taxable income on your resident return. Mustering-out payments, subsistence and housing allowances are exempt.

Military pensions are exempt from New Jersey income tax, regardless of

your age or disability status. See instructions for Line 19a on page 20.

A member of the Armed Forces whose home of record is New Jersey and who is stationed outside the State (whether living aboard ship, in barracks, billets, apartment, or house) and does not intend to remain outside New Jersey, continues to be a resident and must file a resident return and report all taxable income. However, if a serviceperson pays for and maintains facilities such as an apartment or a home outside of New Jersey, either by out-ofpocket payments or forfeiture of quarters allowance, such facilities will constitute a permanent home outside of New Jersey. In this case, the serviceperson is not considered a New Jersey resident for tax purposes.

Nonresidents. A member of the Armed Forces whose home of record (domicile) is outside of New Jersey does not become a New Jersey resident when assigned to duty in this State. A nonresident service-person's military pay is not subject to New Jersey income tax and he or she is not required to file a New Jersey return unless he or she has received income from New Jersey sources other than military pay. Mustering-out payments,

subsistence and housing allowances are also exempt. A nonresident serviceperson who has income from New Jersey sources such as a civilian job in off-duty hours, income or gain from property located in New Jersey, or income from a business, trade, or profession carried on in this State must file a New Jersey nonresident return, Form NJ-1040NR.

If your permanent home (domicile) was New Jersey when you entered the military, but you have changed your state of domicile or you satisfy the conditions for nonresident status (see chart on page 5). then your military pay is not subject to New Jersey income tax. File Form DD-2058-1 or DD-2058-2 with your finance officer to stop future withholding of New Jersey income tax. If New Jersey income tax was erroneously withheld from your military pay, you must file a nonresident return (Form NJ-1040NR) to obtain a refund of the tax withheld. For more information, see the nonresident return instructions.

Spouses/Civil Union Partners of Military Personnel. Under the Federal Military Spouses Residency Relief Act (P.L. 111-97), a military servicemember's nonmilitary spouse/civil union partner is allowed to keep a tax domicile while moving from state to state, as long as he or she moves into a state to be with a spouse/civil union partner who is in the state on military orders. Nonmilitary spouses/civil union partners (of military personnel) who were domiciled outside of New Jersey when they married the military spouse or entered into the civil union are not considered residents of New Jersev if:

- The principal reason for moving to this State was the transfer of the military spouse/civil union partner; and
- The nonmilitary spouse/civil union partner maintains a domicile in another state: and
- The nonmilitary spouse/civil union partner intends to leave New Jersey when the military spouse/civil union partner is transferred or leaves the service.

Under the Military Spouses Residency Relief Act, a nonmilitary spouse/civil union partner who meets these requirements is not subject to New Jersey income tax on income (wages) earned from services performed in this State. If you are a nonmilitary spouse/civil union partner whose wages are exempt from New Jersey income tax, file Form NJ-165, Employee's Certificate of Nonresidence in New Jersey, with your employer to stop future withholding of New Jersey income tax. You must notify your employer if conditions for the withholding exemption no longer apply. If New Jersey income tax was withheld or estimated payments were made in error, you must file a nonresident return (Form NJ-1040NR) to obtain a refund.

The Military Spouses Residency Relief Act applies only to income (wages) from services performed by a nonresident civilian spouse/civil union partner of a servicemember. Nonresident civilian spouses/civil union partners are subject to New Jersey income tax on all other types of income earned from New Jersey sources (e.g., income from a business carried on in this State, gain from sale of property located in New Jersey) and must file a New Jersey nonresident return if required. See chart on page 5. Wages earned in New Jersey by a nonresident civilian spouse/civil union partner who lives outside the State are also subject to New Jersey income tax. A nonresident civilian spouse/civil union partner who lives outside New Jersey may not use Form NJ-165 to claim an exemption from New Jersey income tax withholding on wages earned in this State as the nonmilitary spouse/civil union partner of a servicemember.

New Jersey law requires that a married couple's filing status for New Jersey income tax purposes be the same as for Federal income tax purposes unless they are a civil union couple. A married couple filing a joint Federal return must file a joint return in New Jersey. However, when one spouse/civil union partner is a New Jersey resident and the other is a nonresident for the entire year, the resident may file a separate return unless both

Military Personnel - continued

agree to file jointly as residents. If a joint resident return is filed, their joint income will be taxed as if both were residents.

**Extensions.** Special rules apply to members of the Armed Forces of the United States and civilians providing support to the Armed Forces. See "Military Extensions" below.

Death Related to Duty. When a member of the Armed Forces serving in a combat zone or qualified hazardous duty area dies as a result of wounds, disease, or injury received there, no income tax is due for the taxable year the death occurred, nor for any earlier years served in the zone or area.

For more information on military personnel (and the rules affecting their spouses), see Tax Topic Bulletin GIT-7, *Military Personnel*.

### When to File

In general, your New Jersey income tax return is due when your Federal income tax return is due. For calendar year filers, the 2014 New Jersey income tax return is due by April 15, 2015. Fiscal year filers must file their New Jersey income tax return by the 15th day of the fourth month following the close of the fiscal year.

Postmark Date. All New Jersey income tax returns postmarked on or before the due date of the return are considered to be filed on time. Tax returns postmarked after the due date are considered to be filed late. When a return is postmarked after the due date, the filing date for that return is the date the return was received by the Division, not the postmark date of the return. Interest on unpaid liabilities is assessed from the due date of the return.

### **Extension of Time to File**

An extension of time is granted only to file your New Jersey income tax return. There is no extension of time to pay tax due. We will notify you only if your extension request is denied, but not until after your return is actually filed. **Penalties and interest are imposed whenever tax is paid after the original due date.** 

### **Six-Month Extension**

You may receive a six-month extension of time to file your New Jersey resident income tax return. An application for an extension of time to file is accepted only if at least 80% of the tax liability computed on Line 42 of your Form NJ-1040 when filed is paid in the form of withholdings, estimated, or other payments by the original due date, and

- 1. Federal extension filed. A copy of your Federal Application for Automatic Extension is enclosed with your final return and the oval at the top of the NJ-1040 is filled in (or your confirmation number is entered in the space provided at the top of Form NJ-1040 if the extension application or payment was filed online or by phone); or
- 2. No Federal extension filed. You file a request for a six-month extension on Form NJ-630, Application for Extension of Time to File New Jersey Gross Income Tax Return, by the original due date of the return. Taxpayers who file Form NJ-630 will not receive an approved copy. We will notify you only if your request is denied, but not until after your return is actually filed.

**Note:** If a Federal extension is filed, Form NJ-630 must still be filed by the original due date if you are required to make a payment to satisfy the 80% requirement.

**Civil Union Couples.** Civil union partners filing a joint return must either provide copies of the Federal extension application (or confirmation number) for both partners, or they must file Form NJ-630.

If you fail to satisfy the requirements outlined for an extension, or you fail to file your return by the extended due date, your extension will be denied and penalties and interest will be imposed from the original due date of the return. See "Penalties, Interest, and Collection Fees" on page 12.

You will find an application for extension (Form NJ-630) at the front of this booklet. Do not use the preprinted Form NJ-630 if you filed a joint return last year and this year you are filing your return using only

your own social security number or you are filing a joint return with a different person. Or, you can file an extension application online until April 15 at www. state.nj.us/treasury/taxation/.

### **Military Extensions**

Special rules apply to members of the Armed Forces of the United States and civilians providing support to the Armed Forces.

A person on active duty with the Armed Forces of the United States, who may not be able to file timely because of distance, injury, or hospitalization as a result of this service, will automatically receive a sixmonth extension by enclosing an explanation with the return when filed.

Combat Zone. New Jersey allows extensions of time to file income tax returns and pay any tax due for members of the Armed Forces and civilians providing support to the Armed Forces serving in an area which has been declared a "combat zone" by executive order of the President of the United States or a "qualified hazardous duty area" by Federal statute. Once you leave the combat zone or qualified hazardous duty area, you have 180 days to file your tax return. Enclose a statement with your return to explain the reason for the extension.

In addition, if you are hospitalized outside of the State of New Jersey as a result of injuries you received while serving in a combat zone or qualified hazardous duty area, you have 180 days from the time you leave the hospital or you leave the combat zone or hazardous duty area, whichever is later.

Qualifying military and support personnel, as defined above, are granted an extension of time for paying tax for the period of combat service or hospitalization, plus 180 days.

Enclose a statement of explanation with your return when you file. No interest or penalties will be assessed during a valid extension for service in a combat zone or qualified hazardous duty area. This extension is also granted to a taxpayer's spouse/civil union partner who files a joint return.

### **How to Pay**

The balance of tax due must be paid in full by the original due date of the return. If you owe less than \$1, no payment is required. You may make your payment by check or money order, electronic check (e-check), or credit card.

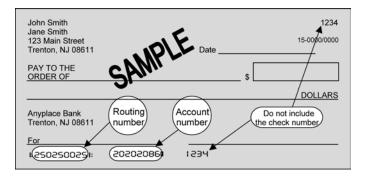
Check or Money Order. You will find a payment voucher (Form NJ-1040-V) at the front of this booklet. If you owe tax and are sending the payment with your 2014 return, enter the amount of tax due in the boxes on the payment voucher. Do not make changes to any information preprinted on the payment voucher. Instead, make any necessary changes on Form NJ-1040. Do not use the preprinted payment voucher if you filed a joint return last year and this year you are filing your return using only your own social security number or you are filing a joint return with a different person.

If you are paying by check or money order, enter the amount of your payment in the boxes below the signature line on the front of the return.

Make check or money order payable to **State of New Jersey – TGI.** Write your social security number on the check or money order. For a joint return use social security numbers of both husband and wife/civil union partners in the same order the names are listed on the return. Send your payment for the balance due with the payment voucher in the same envelope with your tax return. For information about mailing forms, see "Where to Send Your Return" below.

If you are paying a balance due for the 2014 tax year and are making the first installment of estimated tax for 2015, use separate checks or money orders for each payment. Send your 2015 estimated tax payment with an NJ-1040-ES voucher to the address on that payment voucher. Do not include the estimated tax payment with your 2014 income tax return.

**Electronic Check (e-check).** You may be able to pay your 2014 New Jersey income taxes or make a payment of estimated



You will need your bank's 9-digit routing number and your account number to make a payment by e-check. Do not enter the check number as part of the account number. Note: The routing and account numbers may be in different places on your check.

tax for 2015 by e-check. This option is available on the Division's website (www.state.nj.us/treasury/taxation/). Taxpayers who do not have Internet access can make a payment by e-check by contacting the Division's Customer Service Center at 609-292-6400 or by visiting a Regional Office (see page 62). Do not send in the payment voucher if you pay your taxes by e-check, and do not enter the amount of your payment in the boxes on the front of the return.

When using e-check on the web, you will need your social security number and date of birth to make a payment. Be sure the social security number you enter matches the first social security number shown on the form for which you are making your payment, and the date of birth you enter is the date of birth for that person.

### Note:

- (1) You must enter your social security number and date of birth properly, or you will not be able to pay by e-check.
- (2) If you are filing a New Jersey return for the first time, or your filing status is different than the filing status on your 2013 return, you may not be able to pay by e-check.
- (3) E-check payments made using an account that is funded from a financial institution outside the United States will not be accepted.

Credit Card. You may pay your 2014 New Jersey income taxes or make a payment of estimated tax for 2015 online (www.state.nj.us/treasury/taxation/) or by phone (1-888-673-7694) and use a Visa, American Express, MasterCard, or Discover credit card. You may also make a payment by credit card by contacting the Division's Customer Service Center at 609-292-6400 or by visiting a Regional Office (see page 62). A usage fee will be added to the total tax payment when you pay by credit card. Do not send in the payment voucher if you pay your taxes by credit card, and do not enter the amount of your payment in the boxes on the front of the return.

### Time Limit for Assessing Additional

**Taxes.** The Division of Taxation has three years from the date you filed your income tax return or the original due date of the return, whichever is later, to send you a bill for additional taxes you owe. There is no time limit if you did not file your tax return, or if you filed a false or fraudulent return with the intent to evade tax. The time limit may be extended if:

- You amended or the IRS adjusted your Federal taxable income or your Federal earned income credit;
- You amended your New Jersey taxable income;
- You entered into a written agreement with the Division extending the time to make an assessment;
- You omitted more than 25% of your gross income on your New Jersey income tax return; or
- You were issued an erroneous refund as a result of fraud or misrepresentation by you.

### Where to Send Your Return

Use the envelope contained in your packet to mail your NJ-1040 along with related enclosures, payment voucher, and check or money order for any tax due. Send only one return or property tax credit application per envelope. On the flap of the envelope you will find preprinted address labels with different

Where to Send Your Return - continued

addresses for different categories of returns. To ensure your return is mailed properly:

- 1. Remove all labels along perforations from envelope flap; and
- 2. Choose the correct label for your return

### Mail Returns Indicating Tax Due Together With Payment Voucher and Check or Money Order to:

State of New Jersey Division of Taxation Revenue Processing Center – Payments PO Box 111 Trenton NJ 08645-0111

# Mail Returns Requesting a Refund (or with No Tax Due)

or

# Mail Property Tax Credit Applications Filed Without Income Tax Returns to:

State of New Jersey
Division of Taxation
Revenue Processing Center – Refunds
PO Box 555
Trenton NJ 08647-0555

3. Moisten and affix only the correct label on the front of the return envelope.

Do not staple, paper clip, or tape your check or money order to the voucher.

### Refunds

A return must be filed to claim a refund for overpayment of tax. If the refund is \$1 or less, you must enclose a statement specifically requesting it.

Time Period for Refunds. To get a refund, you generally must file your return within three years from the date the return was due (including extensions). If you and the Division agree in writing to extend the period of assessment, the period for filing a refund claim will also be extended.

**Interest Paid on Refunds.** If the Division takes more than six months to send your income tax refund, you have a right to receive interest on that refund. Interest at the prime rate, compounded annually, will be paid from the *later* of:

- The date the refund claim was filed;
- The date the tax was paid; or
- The due date of the return.

No interest will be paid when an overpayment is credited to the next year's tax liability or on an overpayment or portion of an overpayment which consists of a New Jersey earned income tax credit.

New Jersey law requires that any money owed to the State of New Jersey, any of its agencies, the Internal Revenue Service, or another claimant state or city that has a personal income tax set-off agreement with New Jersey be deducted from your refund or credit before it is issued. Homestead benefits may also be affected. These debts include, among other things, money owed for past due taxes, child support due under a court order, school loans, hospital bills, and IRS levies. If the Division applies your refund, credit, or benefit to any of these debts, you will be notified by mail.

### **Deceased Taxpayers**

If a person received income in 2014 but died before filing a return, the New Jersey income tax return should be filed by the surviving spouse/civil union partner or personal representative (executor or administrator of an estate or anyone who is in charge of the decedent's personal property). The due date for filing is the same as for Federal purposes.

**Filing Status.** Use the same filing status that was used on the final Federal income tax return, unless the decedent was a partner in a civil union.

### Name and Address

- Joint return: Write the name and address of the decedent and the surviving spouse/civil union partner in the name and address fields. Print "Deceased" and the date of death above the decedent's name.
- Other filing status: Write the decedent's name in the name field and the personal representative's name and address in the remaining fields. Print "Deceased" and the date of death above the decedent's name.

**Exemptions and Deductions.** Prorate exemptions or deductions *only if* the decedent was a New Jersey resident for part of the year and a nonresident for part of the year.

### **Signatures**

- Personal representative: If a personal representative has been appointed, that person must sign the return in his or her official capacity. The surviving spouse/civil union partner must also sign if it is a joint return.
- No personal representative joint return: If no personal representative has been appointed, the surviving spouse/civil union partner signs the return and writes "Filing as Surviving Spouse" or "Filing as Surviving Civil Union Partner" in the signature section.
- No personal representative other filing status: If no personal representative has been appointed and there is no surviving spouse/civil union partner, the person in charge of the decedent's property must file and sign the return as "personal representative."

If there is a refund due and you want the check to be issued to the decedent's surviving spouse/civil union partner or estate:

- Fill in the oval above the signature line (below the signature line if filing Form NJ-1040-H), and
- Enclose a copy of the decedent's death certificate.

Income in Respect of a Decedent. If you had the right to receive income that the deceased person would have received had he or she lived, and the income was not included on the decedent's final return, you must report the income on your own return when you receive it. The income or gain is included on Line 25 as "Other" income.

### **Estates and Trusts**

**Filing Requirements for Estates and Trusts.** The fiduciary of an estate or trust may be required to file a New Jersey income tax return for that estate or trust. The return must be filed on a New Jersey

Estates and Trusts - continued

Fiduciary Return, Form NJ-1041. The fiduciary must also provide each beneficiary with a New Jersey Schedule NJK-1, which shows the beneficiary's share of the estate or trust income actually distributed or required to be distributed during the taxable year.

Revocable grantor trusts are required to file Form NJ-1041 where there is sufficient nexus with this State and the statutory filing requirement is met. For further information, see the NJ-1041 instructions.

### Filing Requirements for Beneficiaries.

The net income earned by an estate or trust does not retain its character (i.e., interest, partnership income); rather, it is a specified income category – "Net Gains or Income Derived Through Estates or Trusts." You must report as net income from estates or trusts the Total Distribution reported on your Schedule NJK-1, Form NJ-1041 and include it on Line 25, Other Income. If a Schedule NJK-1 was not received, the interest, dividends, capital gains, business or partnership income, etc. listed on your Federal K-1 must be adjusted to reflect New Jersey tax law and then netted together before inclusion on the "Other" income line. Enclose a copy of your NJK-1 or Federal K-1 with your return.

If the income from a grantor trust is reportable by or taxable to the grantor for Federal income tax purposes, it is also taxable to the grantor for New Jersey income tax purposes. See instructions for Line 25 on page 24 for reporting requirements.

### **Partnerships**

A partnership is not subject to gross income tax. Individual partners are subject to tax on the income they earned from the partnership under the Federal Internal Revenue Code and the New Jersey Gross Income Tax Act. See page 24 for information on reporting income from a partnership. Every partnership having a New Jersey resident partner or income from New Jersey sources must file a New Jersey Partnership Return, Form NJ-1065, by the 15th day of the fourth month following the close of the partnership's taxable year. For

more information on partnership filing, see Form NJ-1065 and instructions.

### **Estimated Tax**

Estimated tax means the amount which you estimate to be your income tax for the taxable year after subtracting withholdings and other credits.



TAX TIP You are required to make estimated tax payments using Form NJ-1040-ES

when your estimated tax exceeds \$400. Instructions for computing the estimated tax and making the payments are included with the form. Review the amount of your New Jersey income tax on your expected income (after deductions and credits) to determine if you need to make estimated tax payments for 2015.

To avoid having to make estimated tax payments, you may ask your employer to withhold an additional amount from your wages by completing Form NJ-W4. Failure to file a Declaration of Estimated Tax or pay all or part of an underpayment will result in interest charges on the underpayment.

**Underpayment of Estimated Tax.** If you failed to make all of the required estimated tax payments as described above, you should obtain Form NJ-2210, Underpayment of Estimated Tax by Individuals, Estates or Trusts. Complete Form NJ-2210 to determine if interest is due and if so, calculate the amount. Enter on Line 46 the amount of interest due from line 19, Form NJ-2210. Be sure to fill in the oval below Line 46 and enclose Form NJ-2210 with your return.

For more information see Tax Topic Bulletin GIT-8, Estimating Income Taxes.

### **Amended Returns**

If you received an additional tax statement (W-2 or 1099) after your return was filed, or you discovered that you made any error or omission on your return, file an amended New Jersey resident return, Form NJ-1040X.

**Changes in Your Federal Income Tax** or Federal Earned Income Credit, If

you receive a notice from the Internal Revenue Service that they changed your reported income, and that change altered your New Jersey taxable income, or if you receive a notice that your Federal earned income credit has been changed, and that change alters your New Jersey earned income tax credit, you must notify the Division of the change in writing within 90 days. File an amended tax return and pay any additional tax due. If you file an amended Federal return which changes your New Jersey taxable income or your Federal earned income credit, you must file an amended New Jersey resident return, Form NJ-1040X, within 90 days.

### Accounting Method

Use the same accounting method for New Jersey income tax that you used for Federal income tax purposes. Income must be recognized and reported in the same period as it is recognized and reported for Federal income tax purposes.

### **Rounding Off to Whole Dollars**

When completing your return and the accompanying schedules, you may show the money items in whole dollars. If you have to add two or more items to figure the total to enter on a line, include cents when adding the items and round off only the total. When entering the rounded total on the line, eliminate any amount under 50 cents and increase any amount 50 cents or more to the next higher dollar. If you do round off, do so for all amounts. When rounding, enter zeros after the decimal point for cents.

### Penalties, Interest, and **Collection Fees**

Penalty and interest should be included with the payment of any tax due.

### **Late Filing Penalty**

5% per month (or fraction of a month) up to a maximum of 25% of the outstanding tax liability when a return is filed after the due date or extended due date. A penalty of \$100 for each month the return is late may also be imposed.

Penalties, Interest, and Collection Fees - continued

### **Late Payment Penalty**

5% of the outstanding tax balance may be imposed.

### **Interest**

3% above the prime rate for every month or fraction of a month the tax is unpaid, compounded annually. At the end of each calendar year, any tax, penalties, and interest remaining due (unpaid) will become part of the balance on which interest is charged.

### **Collection Fees**

In addition, if your tax bill is sent to our collection agency, a referral cost recovery fee of 10% of the tax due will be added to your liability. If a certificate of debt is issued for your outstanding liability, a fee for the cost of collection of the tax may also be imposed.

### **Signatures**

Sign and date your return in blue or black ink. Both husband and wife/civil union partners must sign a joint return. If you are filing *only* a property tax credit application (Form NJ-1040-H), the application must be signed and dated in ink. The signature(s) on the form you file must be original; photocopied signatures are not acceptable. A return without the proper signatures cannot be processed and will be returned to you. This causes unnecessary processing delays and may result in penalties for late filing.

### Don't Need Forms Mailed to You Next

Year? Taxpayers who pay someone else to prepare their returns probably do not use the income tax return booklets mailed to them each year. If you do **not** need a booklet mailed to you next year, fill in the oval above the signature line. Telling us that you do not need a booklet next year will help us reduce printing and mailing costs.

Preparer Authorization. Because of the strict provisions of confidentiality, Division of Taxation personnel may not discuss your return or enclosures with anyone other than you without your written authorization. If, for any reason, you want a Division of Taxation representative to discuss your tax return with the individual who signed your return as your "Paid Tax Preparer," we must have your permission to do so. To authorize the Division of Taxation to discuss your return and enclosures with your "Paid Tax Preparer," fill in the oval above the preparer's signature line.

Tax Preparers. Anyone who prepares a return for a fee must sign the return as a "Paid Preparer" and enter his or her social security number or Federal preparer tax identification number. Include the company or corporation name and Federal identification number, if applicable. A tax preparer who fails to sign the return or provide a tax identification number may incur a \$25 penalty for each omission. Someone who prepares your return but does not charge you should not sign your return.

Note: Preparers that reasonably expect to prepare 11 or more individual resident income tax returns (including those filed for trusts and estates) during the tax year must use electronic methods to file those returns for which an electronic filing option is available. A tax preparer is liable for a penalty of \$50 for each return he or she fails to file electronically when required to do so.



**Opting Out of Electronic** 

**Filing.** If your tax preparer is required to file all returns electronically but you want to file a paper

return, you can opt out by enclosing Form NJ-1040-O, E-File Opt-Out Request Form, with your paper return. Both you and your preparer must sign the form, and your preparer must fill in the oval above his or her signature on your return to indicate that Form NJ-1040-O is enclosed.

### **Keeping Tax Records**

Keep copies of your tax returns and the supporting documentation of income, age and/or disability, deductions, and credits until the statute of limitations has expired for each return. Generally, this is three years after the filing date or two years from the date the tax was paid, whichever is later.

### **Privacy Act Notification**

The Federal Privacy Act of 1974 requires an agency requesting information from individuals to inform them why the request is being made and how the information is being used.

Your social security number is used primarily to account for and give credit for tax payments. The Division of Taxation also uses social security numbers in the administration and enforcement of all tax laws for which it is responsible. In addition, the Division of Taxation is required by law to forward an annual list to the Administrative Office of the Courts containing the names, addresses, and social security numbers of individuals who file a New Jersey resident tax return or property tax credit application. This list will be used to avoid duplication of names on jury lists. The Division of Taxation is also required to transmit to the Department of Human Services (DHS) annually information from New Jersey resident tax returns that will permit DHS to identify individuals who do not have health insurance and who may be eligible for Medicaid or the NJ FamilyCare Program.

### Federal/State Tax Agreement

The New Jersey Division of Taxation and the Internal Revenue Service have entered into a Federal/State Agreement to exchange income tax information in order to verify the accuracy and consistency of information reported on Federal and New Jersey income tax returns.

### Fraudulent Return

Any person who deliberately fails to file a return, files a fraudulent return, or attempts to evade the tax in any manner may be liable for a penalty up to \$7,500 or imprisonment for a term between three and five years or both.

### Name and Address

Place the peel-off label at the front of this booklet in the name and address section at the top of the return. Do not use the label if any of the information is incorrect.

If your label contains inaccurate information or you do not have a label, print or type your name (last name first), complete address, and zip code in the spaces provided. Also include your spouse's/ civil union partner's name if filing jointly. Your refund and next year's form will be sent to the address you provide. If your legal residence and the address on the return differ, enclose a statement of explanation to avoid a delay in processing.

**TAX TIP** Fill in the "Change of Address" oval if your address has changed since you last

filed a New Jersey return or if any of the address information on your label is incorrect.

### Social Security Number

Your social security number(s) is not printed on your name and address label. You must enter your social security number(s) in the space provided on the return, one digit in each box. If your filing status is married/CU couple, filing joint return, remember to report both filers' numbers in the order in which the names are listed on the return.

If you (or your spouse/civil union partner) do not have a social security number, file Form SS-5 with the Social Security Administration to apply for one. Taxpayers who are not eligible for a social security number must file Form W-7 with the Internal Revenue Service to obtain an individual taxpayer identification number (ITIN). Enter on Form NJ-1040 the same number (social security number or ITIN) that you entered on your Federal income tax return. If you (or your spouse/civil union partner) applied for but have not received an ITIN by the return due date, enclose a copy of your Federal Form W-7 application with your New Jersey income tax return.

Note: A copy of Form W-7 (or W-7A) cannot be used in place of a valid social security number, ITIN, or ATIN for a dependent when completing Line 13, Dependents' Information.

### County/Municipality Code

Enter your four-digit county/municipality code, one digit in each box, from the table on page 50. This code identifies the county and municipality of your current residence. The county and municipality codes in these instructions are for Division of Taxation purposes only.

If the local name of the place where you live is not listed, enter the code for the municipality where the property taxes were paid on your dwelling. (Go to www.state.nj.us/infobank/locality.htm for a listing of local names in the State and the county and municipality in which they are located.)

### NJ Residency Status

If you were a New Jersey resident for only part of the taxable year, list the month, day, and year your residency began and the month, day, and year it ended. List all months as two-digit numbers using 01 for January, 02 for February, 03 for March, etc. Enter the correct number for the beginning and ending months directly in the boxes containing the letter "M," one digit in each box.

List the days of the months as two-digit numbers beginning with 01 for the first day of the month and ending with 31 for the last day of the month. Enter the correct number for the beginning and ending dates directly in the boxes containing the letter "D," one digit in each box.

Calendar year filers should enter the number 14 for the year directly in the boxes containing the letter "Y," one digit in each box. Fiscal year filers should enter the appropriate year in the "Y" boxes.

### Filing Status (Lines 1-5)

In general, you must use the same filing status on your New Jersey return as you do for Federal income tax purposes, unless you are a partner in a civil union.

Indicate the appropriate filing status. Fill in only **one** oval.

TAX TIP Partners in a civil union recognized under New Jersey law must file their

New Jersey income tax returns using the same filing statuses accorded spouses under New Jersey Gross Income Tax Law. Civil union partners may not use the filing status single. Any reference in this booklet to a spouse also refers to a spouse that entered into a valid same-sex marriage in another state or foreign nation and a partner in a civil union (CU) recognized under New Jersey law. More information on civil unions, including legally sanctioned same-sex relationships established outside New Jersey, can be found on the Division's website (www.state.nj.us/ treasury/taxation/).

Single. Your filing status is single if you are unmarried or not a partner in a civil union on the last day of the tax year, and you do not qualify for head of household or qualifying widow(er)/surviving CU partner status (see page 15).

Married/Civil Union Couples. If a married couple files a joint Federal income tax return, they must also file a joint New Jersey income tax return. If spouses file separate Federal returns, separate State returns must also be filed. However, if you are a civil union couple, your filing status for New Jersey may not match your Federal filing status for the year.

If during the entire taxable year one spouse/civil union partner was a resident and the other a nonresident, the resident may file a separate New Jersey return. The resident computes income and exemptions as if a Federal married, filing separate return had been filed. The spouses/civil union partners have the option of filing a joint return, in which case their joint income would be taxed as if both were residents.

If you are filing separately, be sure to enter the social security number of your spouse/civil union partner in the boxes provided at the top of the tax return.

Filing Status (Lines 1-5) - continued

**Note:** You may file jointly or separately only if you were married or a partner in a civil union on the last day of the tax year.

Head of Household. If you meet the requirements to file as head of household for Federal income tax purposes, you may file as head of household for New Jersey. Certain married individuals/civil union partners living apart may file as head of household for New Jersey if they meet the requirements to file as head of household for Federal purposes.

Qualifying Widow(er)/Surviving CU Partner. If your spouse/civil union partner died during 2014, you may file a joint return for the two of you provided you did not remarry or enter into a new civil union before the end of the year. You may be eligible to use the filing status "qualifying widow(er)/surviving CU partner" for 2014 only if your spouse/CU partner died in either 2012 or 2013, you did not remarry or enter into a new civil union before the end of 2014, and you meet the other requirements to file as qualifying widow(er) with dependent child for Federal purposes.

Domestic Partners. If you were a member of a domestic partnership registered in New Jersey, you are not considered to be married or in a civil union. Do not use either the joint or separate filing statuses at Lines 2 and 3. However, if you also entered into a legally sanctioned same-sex relationship outside New Jersey, you may still be able to use the joint or separate filing statuses for married/CU couples.

For more information, see the Division's website (www.state.nj.us/treasury/taxation/) and Tax Topic Bulletin GIT-4, *Filing Status*.

# Exemptions - Personal Line 6 - Regular Exemptions

As a taxpayer you may claim a personal exemption for yourself, even if you are a minor who is claimed as a dependent on your parents' return. For your convenience, "Yourself" is already filled in. If you are married or in a civil union and filing a joint return, fill in the spouse/CU partner oval as well.

If you were a member of a domestic partnership that was registered in New Jersey on the last day of the tax year, you may claim an exemption for your domestic partner only if he or she does not file a New Jersey income tax return. You must enclose a copy of your New Jersey Certificate of Domestic Partnership the first time you claim the exemption, and you may be asked to provide additional information at a later date. If you are claiming this exemption, fill in the domestic partner oval. Add the number of ovals filled in and enter the result in the box on Line 6

### Line 7 - Age 65 or Older

If you were 65 or older on the last day of the tax year, you are eligible for an additional exemption. If you are filing a joint return, an additional exemption is also available if your spouse/civil union partner was 65 or older on the last day of the tax year. This exemption is not available for a domestic partner or for your dependents. You must enclose proof of age such as a copy of a birth certificate, driver's license, or church records with your return the first time you claim the exemption(s). Fill in the appropriate oval(s). Add the number of ovals filled in and enter the result in the box on Line 7

### Line 8 - Blind or Disabled

If you were blind or disabled on the last day of the tax year, you are eligible for an additional exemption. If you are filing a joint return, an additional exemption is also available if your spouse/civil union partner was blind or disabled on the last day of the tax year. This exemption is not available for a domestic partner or for your dependents. "Disabled" means total and permanent inability to engage in any substantial gainful activity because of any physical or mental impairment, including blindness. You must enclose a copy of the doctor's certificate or other medical records with your return the first time you *claim the exemption(s)*. This information need not be submitted each year provided there is no change in your condition. Fill in the appropriate oval(s). Add the number of ovals filled in and enter the result in the box on Line 8.

# Exemptions - Dependency Line 9 - Dependent Children

You may claim an exemption for each dependent child who qualifies as your dependent for Federal income tax purposes. Enter the number of your dependent children in the box on Line 9.

### Line 10 - Other Dependents

You may claim an exemption for each other dependent who qualifies as your dependent for Federal income tax purposes. Enter the number of your other dependents in the box on Line 10.

### Line 11 - Dependents Attending Colleges

You may claim an additional exemption for each dependent claimed on Line 9 or 10 if all the requirements below are satisfied. This exemption is not available to you or your spouse/civil union partner or your domestic partner.

### Requirements

- Student must be **under age 22** on the last day of the tax year. (This means the student will not turn 22 until 2015 or later.)
- Student must attend full-time. "Full-time" is determined by the institution.
- Student must spend at least some part of each of five calendar months of the tax year at school.
- The educational institution must be an accredited college or postsecondary institution, maintain a regular faculty and curriculum, and have a body of students in attendance.
- You must have paid one-half or more of the tuition and maintenance costs for the student. Financial aid received by the student is not calculated into your cost when totaling one-half of your dependent's tuition and maintenance. However, the money earned by students in College Work Study Programs is income and is taken into account.

Enter the number of exemptions for your qualified dependents attending colleges in the box on Line 11.

### Line 12 - Totals

Add Lines 6, 7, 8, and 11 and enter the total in the box on Line 12a. Add Lines 9 and 10 and enter that total in the box on Line 12b.

# Line 13 - Dependents' Information

You must enter on Line 13 the full name, social security number, and year of birth for each dependent child or other dependent claimed on Lines 9 and/or 10.

You must also fill in the oval for each dependent who does *not* have health insurance coverage (including NJ FamilyCare/Medicaid, Medicare, private, or other health insurance) on the date you file the return. **Do not fill in the oval for any dependents who have health insurance.** This information will be transmitted to the New Jersey Department of Human Services and will be used to identify and reach out to residents who are uninsured to make them aware of the availability of health care coverage under the Medicaid and NJ FamilyCare Programs.

If you have more than four dependents, enter the required information for the first four dependents on Lines 13a - d and enclose a statement with the return listing the information for the additional dependents.

The dependents you list must be the same persons who qualify as your dependent children or other dependents for Federal income tax purposes. Enter the same social security number, individual taxpayer identification number (ITIN), or adoption taxpayer identification number (ATIN) for each dependent that you entered on your Federal return. If you do not provide a valid social security number, ITIN, or ATIN for a dependent claimed on Lines 9 and/or 10, the exemption will be disallowed.

To obtain an ATIN, file Form W-7A, Application for Taxpayer Identification Number for Pending U.S. Adoptions, with the Internal Revenue Service. See page 14 for information on obtaining a social security number or ITIN.

Note: If you qualify for the New Jersey earned income tax credit (see the instructions for Line 51) and you listed a "qualifying child" on your Federal Schedule EIC who is not claimed as your dependent for New Jersey purposes, you must enter on Line 13 the child's name, social security number, and birth year.

### **Gubernatorial Elections Fund**

The Gubernatorial Elections Fund. financed by taxpayer designated \$1 contributions, provides partial public financing to qualified candidates for the office of Governor of New Jersey. With its contribution and expenditure limits, the Gubernatorial Public Financing Program has since 1977 assisted 70 candidates to conduct their campaigns free from the improper influence of excessive campaign contributions. Operation of the program has also permitted candidates of limited financial means to run for election to the State's highest office. As a condition of their receipt of public financing, candidates must agree to participate in two debates which provide the public with an opportunity to hear the views of each candidate. For more information on the Gubernatorial Public Financing Program, contact the New Jersey Election Law Enforcement Commission at 1-888-313-ELEC (toll-free within New Jersey) or 609-292-8700 or write to:

NJ Election Law Enforcement Commission PO Box 185 Trenton NJ 08625-0185

Lists of contributors to gubernatorial candidates and copies of reports filed by gubernatorial candidates may be viewed on the Election Law Enforcement Commission website at: www.elec.state.nj.us.

Participation in the \$1 income tax checkoff protects the continuity and integrity of the Gubernatorial Elections Fund by providing that funds will be reserved for future gubernatorial elections thereby deterring the use of needed funding for other purposes. If you want to designate \$1 to go to help candidates for governor pay campaign expenses, fill in the "Yes" oval in the Gubernatorial Elections Fund section of the return. If you are filing a joint return, your spouse/civil union partner may also designate \$1 to this fund. Filling in the "Yes" oval will not in any way increase your tax liability or reduce your refund.

### Income (Lines 14-25)

Gross income means all income you received in the form of money, goods, property, and services unless specifically exempt by law. As a New Jersey resident you must report all taxable income you receive, whether from New Jersey or not, on your return.

Important! A net loss in any category of income cannot be reported as such on Form NJ-1040. A loss within

such on Form NJ-1040. A loss within one category of income may be applied against other income within the same category. However, a net loss in one category of income cannot be applied against income or gains in another on Form NJ-1040. In the case of a net loss in any category, make no entry on the corresponding line. Under New Jersey law, no carryback or carryover of losses is allowed when reporting income on Form NJ-1040.

If you have income that is taxed both by New Jersey and by another jurisdiction outside of New Jersey, you may be eligible for a credit against your New Jersey income tax. See instructions for Schedule A, Credit for Income or Wage Taxes Paid to Other Jurisdiction, on page 40.

# Line 14 - Wages, Salaries, Tips, etc.

Enter the total amount you received during the taxable year from wages, salaries, tips, fees, commissions, bonuses, and other payments received for services performed as an employee. Include all payments you received whether in cash, benefits, or property.

Enter the total of State wages, salaries, tips, etc. from **all** employment both inside and outside New Jersey.

Line 14 - Wages, Salaries, Tips, etc. - continued



TAX TIP Be sure to take the figure(s) from the "State wages" box on your W-2(s). See sample W-2 on page 19.

Note: The "State wages" figure on W-2s you received from employment outside New Jersey may need to be adjusted to reflect New Jersey tax law.

All W-2s must be enclosed with your tax return. **Do not** staple W-2s to your return. If you have also paid taxes to another jurisdiction on the wages entered on this line, see page 40 for more information.

Pension and annuity income or early retirement benefits should not be included on this line but should be reported on Lines 19a and 19b.

Retirement Plans. Under New Jersey law, contributions to retirement plans (other than 401(k) Plans) are included

in the State wages figure on the W-2 in the year the wages are earned. This may cause your State wages figure to be higher than your Federal wages figure.

Meals and/or Lodging. You may exclude from the amount reported on Line 14 meals and/or lodging reported as wages on your W-2 provided that:

- 1. The meals and/or lodging were furnished on the business premises of your employer; and
- 2. The meals and/or lodging were furnished for the convenience of your employer; and

For lodging only:

3. You were required to accept the lodging as a condition of your employment.

If you exclude the value of meals and/ or lodging from your wages, you must enclose a signed statement explaining

how you have met these conditions. If the statement is not enclosed, your wages will be adjusted to represent the full amount shown on your W-2.

Food and maintenance payments made to New Jersey State Police officers as part of their union contract cannot be excluded from income. These payments do not meet the criteria above.

**Employee Business Expenses.** Employee business expenses are **not** deductible for New Jersey income tax purposes. However, you may exclude from the amount reported on Line 14 reimbursements for employee business expenses reported as wages on your W-2 provided that:

- 1. The expenses for which you are reimbursed are job-related expenses;
- 2. You are required to and do account for these expenses to your employer; and
- 3. You are reimbursed by your employer in the exact amount of the allowable expenses.

If you receive excludable reimbursements for employee business expenses which are included in your wages on your W-2, enclose a statement explaining the amount you are excluding and your reasons for excluding this amount. Also enclose a copy of your Federal Form 2106.

Federal Statutory Employees. If you are considered a "statutory employee" for Federal income tax purposes, you may not deduct your business expenses unless you are self-employed or an independent contractor under New Jersey law. The Federal label of "statutory employee" has no meaning for New Jersey income tax purposes. Business expenses may only be deducted from the business income of a self-employed individual. See the instructions for Schedule NJ-BUS-1, Part I (Net Profits From Business).

Moving Expenses. Moving expenses are not deductible for New Jersey income tax purposes. However, you may exclude from the amount reported on Line 14 reimbursements for the following moving expenses if the Federal requirements to claim moving expenses were met and the

### **Gross Income** includes the following:

- · Wages and other compensation
- Interest and dividends
- Earnings on nonqualified withdrawals from qualified state tuition program accounts, including the New Jersey Better Educational Savings Trust Program (NJBEST) accounts
- Net profits from business, trade, or profession
- Net gains or income from sale or disposition of property
- Pensions, annuities, and IRA withdrawals
- Net distributive share of partnership income
- Net pro rata share of S corporation income
- Net rental, royalty, and copyright income
- Net gambling winnings, including New Jersey Lottery winnings from prize amounts exceeding \$10,000
- Alimony
- Estate and trust income
- Income in respect of a decedent
- Prizes and awards, including scholarships and fellowships (unless they satisfy the conditions on page 25)
- Value of residence provided by employer
- Fees for services rendered, including jury duty

New Jersey gross income also **includes** the following which are not subject to Federal income tax:

- Interest from obligations of states and their political subdivisions, other than New Jersey and its political subdivisions
- Income earned by a resident from foreign employment
- Certain contributions to pensions and tax-deferred annuities
- Employee contributions to Federal Thrift Savings Funds, 403(b), 457, SEP, or any other type of retirement plan other than 401(k) Plans

Line 14 - Wages, Salaries, Tips, etc. - continued

### **Exempt Income**

Do not include the following income when deciding if you must file a return. These items should **not** appear anywhere on your form except for tax-exempt interest, which is reported on Line 15b.

- Federal Social Security
- Railroad Retirement (Tier 1 and Tier 2)
- United States military pensions and survivor's benefit payments
- Life insurance proceeds received because of a person's death
- Employee's death benefits
- Permanent and total disability, including VA benefits
- Temporary disability received from the State of New Jersey or as third-party sick pay
- Workers' Compensation
- Gifts and inheritances
- Qualifying scholarships or fellowship grants
- New Jersey Lottery winnings from prizes in the amount of \$10,000 or less
- Unemployment Compensation
- Family Leave Insurance (FLI) benefits
- Interest and capital gains from: (a) Obligations of the State of New Jersey or any of its political subdivisions; **or** (b) Direct Federal obligations exempt under law, such as U.S. Savings Bonds and Treasury Bills, Notes, and Bonds (see Line 15b)
- Distributions paid by mutual funds to the extent the distributions are attributable to interest earned on Federal obligations
- Certain distributions from "New Jersey Qualified Investment Funds" (see Line 15b)
- Earnings on qualified withdrawals from qualified state tuition program accounts, including the New Jersey Better Educational Savings Trust Program (NJBEST) accounts
- Employer and employee contributions to 401(k) Salary Reduction Plans (but **not** Federal Thrift Savings Funds)
- Some benefits received from certain employer-provided cafeteria plans (but not salary reduction or premium conversion plans). See Division Technical Bulletin TB-39
- Benefits received from certain employer-provided commuter transportation benefit plans (but not salary reduction plans). See Division Technical Bulletin TB-24R
- Contributions to and distributions from Archer MSAs if they are excluded for Federal income tax purposes
- Direct payments and benefits received under homeless persons assistance programs
- Homestead benefits, FAIR rebates, and NJ SAVER rebates
- Property tax reimbursements (benefits received under Senior Freeze Program)
- Income tax refunds (New Jersey, Federal, and other jurisdictions)
- New Jersey earned income tax credit payments
- Welfare
- Child support
- Amounts paid as reparations or restitution to Nazi Holocaust victims
- Assistance from a charitable organization, whether in the form of cash or property
- Cancellation of debt
- Amounts received as damages for wrongful imprisonment

expenses were included in wages on your W-2.

- 1. The cost of moving your household goods and personal effects from the old home to the new home.
- The actual expenses incurred by you for traveling, meals, and lodging when moving you and your family from your old residence to your new residence.

Reimbursements for any other moving expense may not be excluded from income.

If you receive excludable reimbursements for moving expenses which are included in your wages on your W-2, enclose a statement explaining the amount you are excluding and your reasons for excluding this amount. Also enclose a copy of your Federal Form 3903.

### **Compensation for Injuries or Sickness.**

Certain amounts received for personal injuries or sickness are not subject to tax. You may exclude from the amount reported on Line 14 such amounts included as wages on your W-2 provided that:

- The payments must be compensation for wage loss which results from absence due to injury or sickness of the employee; and
- 2. The payments must be due and payable under an enforceable contractual obligation under the plan; and
- The payments must not relate to sick leave wage continuation, the taking of which is largely discretionary and the payments are made regardless of the reason for absence from work.

If such payments are included in the State wage figure on your W-2, you must file Form NJ-2440 with your New Jersey return to exclude them.

# Line 15a - Taxable Interest Income

Report all of your taxable interest from sources both inside and outside of New Jersey on Line 15a. New Jersey taxable interest income includes interest from the following:

Line 15a - Taxable Interest Income - continued

- Banks
- Savings and loan associations
- Credit unions
- Savings accounts
- Earnings on nonqualified withdrawals from qualified state tuition program accounts, including the New Jersey Better Educational Savings Trust Program (NJBEST) accounts
- Distributions from Coverdell education savings accounts (ESAs), but only the earnings portion
- Checking accounts
- Bonds and notes
- Certificates of deposit
- Ginnie Maes
- Fannie Maes
- Freddie Macs
- Repurchase agreements
- Life insurance dividends
- Obligations of states and their political subdivisions, other than New Jersey

Any other interest not specifically exempt

Interest received by your sole proprietorship is reportable as net profits from business on Line 17. Your portion of interest earned and received by a partnership, an estate or trust or, in general, an S corporation is reportable as distributive share of partnership income on Line 20, net income from estates or trusts on Line 25, or net pro rata share of S corporation income on Line 21. For detailed information regarding the reporting of partnership or S corporation income, see Tax Topic Bulletin GIT-9P, Income From Partnerships, or GIT-9S, Income From S Corporations. For information regarding grantor trusts, see the reporting instructions for Line 25 on page 24. Interest paid or deemed to have been paid to you by a partnership or an S corporation and reportable to you on Form 1099 must be included on Line 15a.

**Forfeiture Penalty for Early Withdrawal.** If you incur a penalty by withdrawing a time deposit early, you may subtract the amount of the penalty from your interest income.

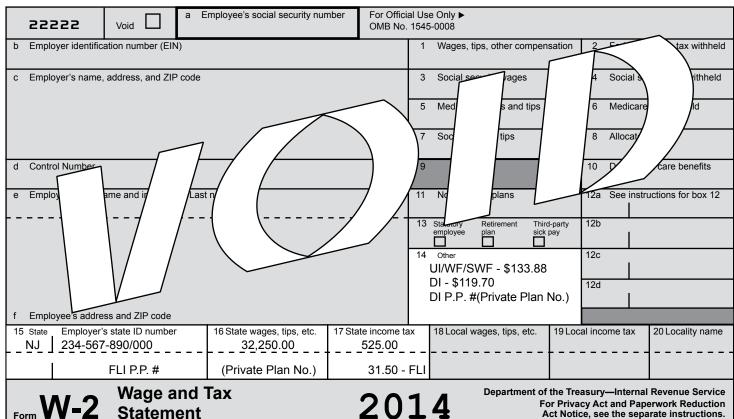
If your taxable interest income on Line 15a is more than \$1,500, enclose a copy of Schedule B, Federal Form 1040 or 1040A.

### Line 15b - Tax-Exempt Interest Income

Report all of your tax-exempt interest, as well as exempt interest dividends from a New Jersey Qualified Investment Fund, on Line 15b. If Line 15b is more than \$10,000, you must include an itemized schedule detailing the amount received from each source. New Jersey tax-exempt interest income includes interest from:

- Obligations of the State of New Jersey or any of its political subdivisions
- Direct Federal obligations such as U.S. Savings Bonds and Treasury Bills, Notes, and Bonds

# Sample W-2 (This form is for illustration only and is not reproducible.)



Line 15b - Tax-Exempt Interest Income - continued

- Earnings on qualified withdrawals from qualified state tuition program accounts, including the New Jersey Better Educational Savings Trust Program (NJBEST) accounts
- Sallie Maes
- CATS
- TIGRs
- · Certain distributions from "New Jersey Qualified Investment Funds"
- Distributions paid by mutual funds to the extent the distributions are attributable to interest earned on Federal obligations

### New Jersey Qualified Investment Funds.

A New Jersey Qualified Investment Fund is a regulated investment company in which at least 80% of the fund's investments (other than cash or receivables) are obligations issued either directly by the Federal government or the State of New Jersey or any of its political subdivisions. The Fund must complete and retain Form IF-1, Certification of Qualified Investment Fund, to document its status. This certification need not be filed with the Division of Taxation but must be made available upon request.

If you received a distribution from a qualified investment fund, you may exclude from your income only the portion of the distribution which comes from qualified exempt obligations. Although excluded from income, the tax-exempt portion is reported on Line 15b. The taxable portion of the distribution, if any, is reported as dividends on Line 16. By February 15, shareholders should be notified by the New Jersey qualified investment fund of the portion of their distribution that may be excluded from income. Contact your broker to determine whether your fund qualifies.

Do not report interest earned on your IRA(s) on Line 15b, Tax-Exempt Interest Income. If you made a withdrawal from your IRA during the year, see the instructions for Line 19a and Line 19b.

When you total your interest income on Lines 15a and 15b, the amount should match the total of the taxable and taxexempt interest you reported on your

Federal income tax return (if you filed a Federal 1040). Enclose a statement with your NJ-1040 explaining the difference if the amounts do not match. For more information on tax-exempt interest income, see Tax Topic Bulletin GIT-5, Exempt Obligations.

### Line 16 - Dividends

Enter on Line 16 the amount of dividends received during the year from investments (e.g., from stocks, mutual funds) or other income-producing activities which do not constitute a trade or business. The total amount of taxable dividends received, regardless of where earned. must be reported.

Dividends received by your sole proprietorship are reportable as net profits from business on Line 17. Your portion of dividends earned and received by a partnership, an estate or trust or, in general, an S corporation is reportable as distributive share of partnership income on Line 20, net income from estates or trusts on Line 25, or net pro rata share of S corporation income on Line 21. For detailed information regarding the reporting of partnership income or S corporation income and distributions, see Tax Topic Bulletin GIT-9P, Income From Partnerships, or GIT-9S, Income From S Corporations. For information regarding grantor trusts, see the reporting instructions for Line 25 on page 24.

Capital Gains Distributions. Capital gains distributions you receive from mutual funds or other regulated investment companies are reported on Line 2, Schedule B and are not to be included on Line 16 as dividends.

**Tax-Free Distributions.** A distribution which is a return of your investment or capital and does not come from earnings or profits is a nontaxable capital or taxfree distribution. These distributions reduce the basis of the stock or investment and are not taxable until your investment is fully recovered.

Insurance Premiums. Dividends received from insurance companies are not taxable unless the dividends received

exceed the premiums paid. Any interest from accumulated insurance dividends is taxable and must be reported on Line 15a.

### Line 17 - Net Profits From **Business**

TAX TIP Complete Part I of New Jersey Schedule NJ-BUS-1, **Business Income Summary** 

Schedule, and enter on Line 17 the amount of net profits from business from Line 4 of Part I. If the amount on Line 4 is a loss, make no entry on Line 17. Enclose Schedule NJ-BUS-1 and a copy of the Federal Schedule C (or C-EZ or F) for each business with your return. See page 45.

### Line 18 - Net Gains or Income From Disposition of Property

Enter on Line 18 the amount of net gains from New Jersey Schedule B, Line 4. If the amount on Line 4 is zero, make no entry on Line 18. Enclose Schedule B with your return. See page 44.

### Line 19a - Pensions, Annuities, and IRA Withdrawals

Pensions, annuities, and certain IRA withdrawals are taxable on the New Jersey return and must be reported on Line 19a, although the taxable amount may differ from the Federal amount. (See page 22 for information on Roth IRAs.)

**TAX TIP** If you (and/or your spouse/ civil union partner if filing jointly) were 62 or older or

disabled and met the other requirements, you may be able to use the pension and other retirement income exclusions to reduce your income. See the instructions for Line 27a and Line 27b on pages 25 and 26.

All state and local government, teachers', and Federal pensions, and Keogh Plans are treated in the same manner as pensions from the private sector. Amounts received as "early retirement benefits" and amounts reported as pension on Schedule NJK-1, Partnership Return Form NJ-1065 are also taxable. Social

Line 19a - Pensions, Annuities, and IRA Withdrawals - continued

Security and Railroad Retirement benefits are exempt from New Jersey income tax and should not be reported as pension income on Form NJ-1040. Pension payments received by reason of total and permanent disability are also exempt. However, if you retired before age 65 on a total and permanent disability pension and continue to receive pension payments after age 65, your disability pension is then treated as an ordinary pension. (See definition of "disabled" on page 15.)

If you are receiving a United States military pension or survivor's benefit payments, the military pension or survivor's benefit is exempt from New Jersey income tax regardless of your age or disability status. Do not include such payments on Form NJ-1040.

Military pensions are those resulting from service in the Army, Navy, Air Force, Marine Corps, or Coast Guard. This exemption does not apply to civil service pensions or annuities, even if the pension or annuity is based on credit for military service. Most military pensions and survivor's benefit payments are received from the U.S. Defense Finance and Accounting Service while a civil service annuity is received through the U.S. Office of Personnel Management.

Retirement plans (pensions, annuities, IRAs) are either noncontributory or contributory. A noncontributory plan is one to which you have not made contributions. A contributory plan is one to which **you have made contributions**, usually through payroll deductions. The amount you report on Line 19a will depend on whether or not you made contributions to the plan.

**Noncontributory Plans.** Amounts you receive from noncontributory plans are fully taxable. Enter on Line 19a the total amount of the pension or annuity from your 1099-R.

### Contributory Plans (Other Than IRAs).

The total value of your pension or annuity consists of your contributions, your employer's contributions (if any), and earnings. In general, your contributions to a pension or annuity were taxed when they

# Worksheet A Which Pension Method to Use

- - (a) If line 3 is "0" or more, *and* both you and your employer contributed to the plan, you may use the **Three-Year Rule Method.**
  - (b) If line 3 is less than "0," or your employer did not contribute to the plan, you must use the **General Rule Method.**

(Keep for your records)

were made and are not taxed by New Jersey when withdrawn (except for 401(k) Plans). Therefore, you must determine the taxable part of any distribution you receive. Use Worksheet A above to determine whether you should use the Three-Year Rule Method or the General Rule Method for your pension or annuity.

### Note:

- If you received a distribution from a 401(k) Plan, see the section on 401(k) Plans on page 22 before continuing.
- The taxable amount of an IRA withdrawal must be determined by completing Worksheet C, IRA Withdrawals, on page 23. **Do not use Worksheet A or B for an IRA withdrawal.**

Three-Year Rule Method. If you will recover your contributions within three years from the date you receive the first payment from the plan, and both you and your employer contributed to the plan, you may use the Three-Year Rule Method to determine your New Jersey taxable pension income. The Three-Year Rule allows you to exclude your pension and annuity payments from income until the payments you receive equal your contributions to the plan. Until that time, the amounts you receive, because they are considered your contributions, should not be reported as taxable income on Line 19a. However, these amounts must be included on Line 19b (see page 23). Once you have received (recovered) an amount equal to the amount you contributed, the payments you receive are fully taxable. Since the Three-Year Rule has been repealed for Federal income tax purposes, if you retired after July 1, 1986, the taxable amount of pension or annuity that you report on your New Jersey return when using this method will differ from the amount you report on your Federal return.

General Rule Method. If you will not recover your contributions within three years from the date you receive the first payment from the plan, or your employer did not contribute to the plan, you must use the General Rule Method to determine your New Jersey taxable pension income. From the first year you receive your pension and every year thereafter, part of your pension will be excludable (the amount that represents your contributions) and part will be taxable. Use Worksheet B on page 22 to determine the taxable amount as well as the amount to be excluded.

Complete Worksheet B the year in which you receive your first pension payment. Once calculated, use the percentage on line 3 to determine the taxable and excludable amounts year after year. You must recalculate the percentage only if your annual pension payments decrease.

Contributions to Plans Prior to Residence. Any contributions you made to a pension, annuity, or IRA prior to moving to New Jersey are treated in the same way as the contributions would have been treated had you resided in New Jersey at the time. Contributions to plans other than 401(k) Plans are considered to have been previously taxed. Use the appropriate method to determine the taxable and excludable amounts.

Line 19a - Pensions, Annuities, and IRA Withdrawals - continued

Lump-Sum Distributions and Rollovers. When a lump-sum distribution of the entire balance from a qualified employee pension, annuity, profit-sharing, or other plan is made, the amount received in excess of the contributions to the plan that have already been taxed must be included in your income in the year received. New Jersey has no provisions for income averaging of lump-sum distributions. Report the taxable amount of a lump-sum distribution on Line 19a and the excludable amount on Line 19b

A lump-sum distribution from an IRA or a qualified employee pension or annuity plan which you roll over into an IRA or other eligible plan should not be reported as income on Line 19a or 19b if the roll-over qualifies for deferral for Federal income tax purposes. The amount rolled over (minus previously taxed contributions) is taxable later when it is withdrawn. As under Federal law, the rollover must be made within the 60-day period after distribution.

**401(k) Plans.** Beginning on January 1, 1984, New Jersey's treatment of 401(k) Plan contributions changed. After that date employee contributions to 401(k) Plans were no longer included in taxable wages when earned. If you made contributions to your 401(k) Plan prior to January 1, 1984, your distribution will be

treated differently than if you made all of your contributions after this date.

- 1. All contributions made on or after January 1, 1984. If all of your contributions to the 401(k) Plan were made on or after January 1, 1984, then your distributions from the plan are fully taxable unless your contributions exceeded the Federal limit.
- 2. Contributions made before January 1, 1984. If you made contributions to the 401(k) Plan before January 1, 1984, or you made contributions beyond the Federal limit, calculate the taxable and excludable portions of your distributions from the plan using one of the methods described under contributory plans.

For more detailed information on reporting pension and annuity income on your New Jersey return, see Tax Topic Bulletin GIT-1, *Pensions and Annuities*.

**IRAs.** Your IRA consists of your contributions and earnings plus certain amounts, if any, rolled over from pension plans. In general, your contributions were taxed when they were made and are not taxed by New Jersey when withdrawn. If your contributions have been previously taxed, only the portion of your distribution that represents earnings is taxable.

Earnings credited to an IRA are not subject to tax until withdrawn. The interest, dividends and other earnings, as well as amounts which were tax-free rollovers, will become taxable when withdrawn. If the total amount in the IRA is withdrawn, the entire amount of the interest or accumulated gains becomes taxable in the year the withdrawal is made.

If, however, the withdrawal from an IRA is made over a period of years, the portion of the annual distribution that represents interest income and accumulated gains in the IRA is subject to tax. A distribution from a rollover IRA which is fully taxable for Federal income tax purposes may be treated differently for New Jersey purposes if your contributions were subject to New Jersey income tax when the contributions were made.

Use Worksheet C on page 23 to determine the taxable and excludable portions of your IRA withdrawal. Report the taxable amount of an IRA withdrawal on Line 19a. For multiple IRAs, the taxable amount may be determined by using a separate worksheet for each IRA, or all IRAs may be combined on one worksheet.

Roth IRAs. Contributions to a Roth IRA are subject to New Jersey tax in the year they are made. However, if the requirements are satisfied, "qualified distributions" from a Roth IRA are excludable and do not have to be included in New Jersey income in the year received.

A "qualified distribution" is one made after the five-taxable-year period beginning with the first taxable year in which a contribution was made to your IRA, and which is:

- 1. Made on or after the date on which an individual reaches age 59½; or
- 2. Made to a beneficiary (or the individual's estate) after the individual's death; or
- 3. Made because the individual becomes disabled; or
- 4. Made as a qualified first-time home buyer distribution as defined by the Internal Revenue Code.

TTOTICOL D	
General Rule Metho	d

Workshoot B

1.	Your previously taxed contributions to the plan	1.	
2.	Expected return on contract*	2.	
3.	Percentage excludable (Divide line 1 by line 2)	3.	0
4.	Amount received this year	4.	
5.	Amount excludable (Multiply line 4 by line 3) Enter here and on Line 19b, Form NJ-1040	5.	
6.	Taxable amount (Subtract line 5 from line 4. Enter here and on Line 19a Form NJ-1040)	6	

\*The expected return on the contract is the amount receivable. If life expectancy is a factor under your plan, Federal actuarial tables must be used to compute the expected return. The Federal actuarial tables are contained in the Internal Revenue Service's Publication 939, *General Rule for Pensions and Annuities*. Contact the IRS for this publication. If life expectancy is not a factor under your plan, the expected return is found by totaling the amounts to be received.

(Keep for your records)

Line 19a - Pensions, Annuities, and IRA Withdrawals - continued

Worksheet C	- IRA Withdrawals
	2014
Part I	Part II—Unrecovered Contributions
1. Value of IRA on 12/31/14.	(For Second and Later Years)
Include contributions made for the	( 1 4111 4 4 4 4 4 4 4 4 4 4 4 4 4 4 4 4
tax year from 1/1/15–4/15/151.	(a) Last year's unrecovered contributions.
2. Total distributions from IRA during the	From line 4 of last year's worksheet* (a)
tax year. Do not include tax-free rollovers 2.	
3. Total value of IRA.	From line 2 of last year's
Add lines 1 and 2 3.	worksheet (b)
Unrecovered Contributions:	(c) Taxable portion of last year's
Complete either line 4a or 4b:	withdrawal. From line 7 of
4a. First year of withdrawal from IRA:	last year's worksheet (c)
Enter the total of IRA contributions	(d) Contributions recovered last
that were previously taxed 4a	year. Subtract line (c) from line (b) (d)
4b. After first year of withdrawal	(e) This year's unrecovered contributions.
from IRA: Complete Part II. Enter	Subtract line (d) from line (a) (e)
amount of unrecovered contributions	(f) Contributions to IRA during current
from Part II, line (g)*4b.	tax year. Do not include tax-free
5. Accumulated earnings in IRA on	rollovers (f)
12/31/14. Subtract either line 4a	(g) Total unrecovered contributions.
or 4b from line 3 5	Line (e) plus line (f). Enter here and on
6. Divide line 5 by line 3 and enter the	Part I, line 4b(g)
result as a decimal	_
7. Taxable portion of this year's withdrawal.	
Multiply line 2 by decimal amount on line 6.	
Enter here and on Line 19a, Form NJ-1040 7.	
8. Excludable portion of this year's	
withdrawal. Subtract line 7 from line 2.	
Enter here and on Line 19b, Form NJ-1040 8.	_
	II and calculate the amount of unrecovered contributions as follows:
A. Determine the total amount of withdrawal(s) made from the	
B. Total the portion(s) of these previous year withdrawal(s) a	
	d (B) from the total amount of previous year withdrawals (A).
This difference is the amount of contributions that have be	
D. Subtract the amount of <i>recovered</i> contributions (C) from the	
This is the amount of <i>unrecovered</i> contributions to enter of	
(Keep fo	r your records)

A payment or distribution cannot be treated as a qualified distribution if it is made within the five-taxable-year period which begins with the year the first contribution was made. A payment or distribution of an allowable rollover contribution (or income earned on the amount rolled over) from an IRA other than a Roth IRA, is not a qualified distribution if it is made within the five-taxable-year period which begins with the year in which the rollover contribution was made.

If you received a nonqualified distribution from a Roth IRA, you must report the

earnings as income on Line 19a, and report the excludable portion on Line 19b.

If you converted an existing IRA to a rollover Roth IRA during tax year 2014, any amount from the existing IRA that would be taxable if withdrawn must be included in your income on Line 19a.

For more detailed information on IRA withdrawals, see Tax Topic Bulletin GIT-2, *IRA Withdrawals*, or Technical Bulletin TB-44.

### Line 19b - Excludable Pensions, Annuities, and IRA Withdrawals

Withdrawals

TAX TIP Enter on Line 19b the excludable portion of any dis-

tribution you received from a contributory pension, annuity, or IRA. This is the amount that represents your previously taxed contributions to the plan, calculated as described below.

Three-Year Rule Method. If you use this method for your pension or annuity,

Line 19b - Excludable Pensions, Annuities, and IRA Withdrawals - continued

include the full amount received until you have recovered all of your contributions. See page 21.

General Rule Method. If you use this method for your pension or annuity, enter the amount from Worksheet B, line 5. See page 22.

IRA Withdrawals. Enter the amount from Worksheet C, line 8. If you converted an existing IRA to a rollover Roth IRA, report the excludable portion on Line 19b.

Lump-Sum Distribution. If you received a lump-sum distribution from a pension, annuity, or IRA, report the excludable portion on Line 19b.

For more detailed information, see Tax Topic Bulletin GIT-1, Pensions and Annuities, and GIT-2, IRA Withdrawals.

### Line 20 - Distributive Share of Partnership Income

TAX TIP Complete Part II of New Jersey Schedule NJ-BUS-1, **Business Income Summary** 

Schedule, and enter on Line 20 the distributive share of partnership income from Line 4 of Part II. If the amount on Line 4 is a loss, make no entry on Line 20. Enclose Schedule NJ-BUS-1 and a copy of Schedule NJK-1, Form NJ-1065, for each partnership with your return. If you did not receive a Schedule NJK-1, you must enclose a copy of the Federal Schedule K-1. See page 46.

### Line 21 - Net Pro Rata Share of S Corporation Income

TAX TIP Complete Part III of New Jersey Schedule NJ-BUS-1, **Business Income Summary** 

Schedule, and enter on Line 21 the net pro rata share of S corporation income from Line 4 of Part III. If the amount on Line 4 is a loss, make no entry on Line 21. Enclose Schedule NJ-BUS-1 and a copy of Schedule NJ-K-1, Form CBT-100S, for each S corporation with your return. If you did not receive a Schedule NJ-K-1, you must enclose a copy of the Federal Schedule K-1. See page 46.

### Line 22 - Net Gains or Income From Rents, Royalties, Patents, and Copyrights

TAX TIP Complete Part IV of New Jersey Schedule NJ-BUS-1, **Business Income Summary** 

Schedule, and enter on Line 22 the amount of net income from Line 4 of Part IV. If the amount on Line 4 is a loss, make no entry on Line 22. Enclose Schedule NJ-BUS-1 with your return. See page 46.

### Line 23 - Net Gambling Winnings

New Jersey Lottery winnings from prize amounts exceeding \$10,000 are taxable for New Jersey income tax purposes. The individual prize amount, not the total amount of New Jersey Lottery winnings over the year, determines taxability.

Enter on Line 23 the amount of your net gambling winnings. You may deduct your gambling losses from your winnings that occurred during the same year. You may use New Jersey Lottery losses to offset other gambling winnings. If your net gambling winnings are less than zero, make no entry.

You must be able to substantiate gambling losses used to offset winnings reported on your New Jersey income tax return. Evidence of losses may take several forms, including a daily log or journal of wins and losses, canceled checks, losing race track pari-mutuel tickets, losing lottery tickets, etc. With respect to winnings or losses resulting from casino gambling, letters from casinos which purport to "rate" the gambling activity of an individual or "estimate" losses are acceptable as part of the evidential material required to prove losses.

### Remember, do not include any winnings from prizes in the amount of \$10,000 or less from the New Jersey State Lottery.

Although no specific rider to the New Jersey income tax return is required to substantiate gambling losses, it is suggested that if you enter gambling winnings net

of losses on Line 23 of the return, you should note the total winnings and total losses on a supporting schedule. This procedure may eliminate certain questions in the event the return is selected for audit.

### Line 24 - Alimony and Separate Maintenance **Payments Received**

Enter on Line 24 the total amount of alimony and separate maintenance payments you received which were required under a decree of divorce/dissolution or separate maintenance. Do not include payments received for child support.

### Line 25 - Other

Enter on Line 25:

### Amounts Received as Prizes and

Awards. A prize won in a raffle, drawing, television or radio quiz show, contest, or any other event is taxable and must be included on Line 25. Any prizes or awards received in goods or services must be included as income at fair market value.

**Income in Respect of a Decedent.** If you had the right to receive income that the deceased person would have received had he or she lived, and the income was not included on the decedent's final return. you must report the income on your own return when you receive it. The income is reported on Line 25, "Other" income. Enclose a schedule of the items of income reported together and included on Line 25.

Income From Estates and Trusts. Beneficiaries receiving income from an estate or trust must include on Line 25 the Total Distribution reported on Schedule NJK-1, Form NJ-1041. If a Schedule NJK-1 was not received, include on Line 25 the net of the items listed on the Federal K-1 received. Interest, dividends, capital gains, business or partnership income, etc. as listed on the Federal K-1(s) must be adjusted to reflect New Jersey tax law and then netted together before inclusion on Line 25, "Other" income. Be sure to include income which is not subject to Federal income tax but is subject to New Jersey income tax, such as interest from and losses on the disposition of

Line 25 - Other - continued

obligations of states and their political subdivisions, other than New Jersey and its political subdivisions, and exclude income and losses not subject to New Jersey tax, such as gains on New Jersey tax-exempt securities.

For tax years beginning on or after January 1, 2004, New Jersey income tax law has uncoupled from certain changes in Federal depreciation and expense deduction limits. The Gross Income Tax Depreciation Adjustment Worksheet GIT-DEP instructions explain the New Jersey adjustments required to determine income reportable in the various net income categories.

For taxable years beginning after December 31, 2004, New Jersey income tax law has uncoupled from some provisions of the IRC Section 199 deduction. The New Jersey allowable IRC section 199 deduction must be calculated on Form 501-GIT, Domestic Production Activities Deduction.

Enclose a copy of the NJK-1(s) or Federal K-1(s).

If the income from a grantor trust is reportable by or taxable to the grantor for Federal income tax purposes, it is also taxable to the grantor for New Jersey income tax purposes. The grantor must report the interest, dividends, capital gains, business income, partnership income, net pro rata share of S corporation income, etc. in the categories of income as required for New Jersey purposes and not as income from Estates and Trusts. Enclose a copy of the New Jersey or Federal Grantor Trust Attachment.

For more information see Tax Topic Bulletin GIT-12, Estates and Trusts.

Scholarships and Fellowships. Scholarships and fellowship grants are taxable and must be included on Line 25 unless they satisfy all of the following conditions:

- 1. The primary purpose of the grant is to further the recipient's education or training; and
- 2. The grant neither represents payments for past, present, or future services nor payments for services which are

Maximum Pension Exclusion				
Amount:	For Filing Status:			
\$20,000	Married/CU couple, filing joint return			
\$15,000	Single Head of household Qualifying widow(er)/surviving CU partner			
\$10,000	Married/CU partner, filing separate return			

subject to the direction or supervision of the grantor (e.g., a fellowship given in exchange for teaching); and

3. The grant is not for the benefit of the grantor.

Residential Rental Value or Allowance Paid by Employer. Enter on Line 25 either the rental value of a residence furnished by an employer or the rental allowance paid by an employer to provide a home. The rental value of the residence furnished is excludable and should not be reported provided that:

- 1. The lodging is provided on the business premises of the employer; and
- 2. The lodging is furnished for the convenience of the employer; and
- 3. The employee is required to accept such lodging as a condition of employment.

Other. Enter on Line 25 the amount of any taxable income for which a place has not been provided elsewhere on the return. Income from sources both legal and illegal is subject to tax.

### Line 26 - Total Income

Enter on Line 26 the total of Lines 14, 15a, 16, 17, 18, 19a, 20, 21, 22, 23, 24, and 25.

### Line 27a - Pension Exclusion

You qualify for the New Jersey pension exclusion if:

• You (and/or your spouse/civil union partner if filing jointly) were 62 or older or disabled as defined by Social Security guidelines on the last day of the tax year; and

• Total income from Line 26 for the entire year was \$100,000 or less.

Note: If the amount on Line 26 is more than \$100,000, you are not eligible for the pension exclusion. You may still be eligible for a special exclusion of up to \$6,000. See the instructions for Line 27b on page 26 to determine if you qualify for this special exclusion.

If you qualify for the pension exclusion, you may exclude all or a part of the income you received during the year from taxable pensions, annuities, and IRA withdrawals. You may exclude up to the maximum amount for your filing status (see Maximum Pension Exclusion chart above).

Enter on Line 27a the lesser of the amount reported on Line 19a or the amount next to your filing status from the chart. The amount on Line 27a should never be more than the amount on Line 19a. Partyear residents, see page 6.

When you and your spouse/civil union partner file a joint return and only one of you is disabled or 62 or older, you may still claim the maximum pension exclusion. However, only the pension, annuity, or IRA withdrawal of the spouse/civil union partner who is 62 or older or disabled may be excluded.

**TAX TIP** If you and/or your spouse/civil union partner were 62 or older on the last

day of the tax year and did not use the maximum pension exclusion amount for your filing status, or you did not use the pension exclusion because you did not report any income on Line 19a, you may still qualify for other income exclusions. See the instructions for Line 27b, "Other Retirement Income Exclusion."

# Line 27b - Other Retirement Income Exclusion

If you (and/or your spouse/civil union partner if filing jointly) were 62 or older on the last day of the tax year, you may qualify to exclude other income on Line 27b. There are two parts to the total exclusion: Part I, the unclaimed portion of your pension exclusion, and Part II, a special exclusion for taxpayers who are unable to receive Social Security or Railroad Retirement benefits. Each part has different eligibility requirements. Use Worksheet D to calculate the total exclusion amount you are eligible to claim. If you were a part-year resident, do not complete the worksheet. See page 6.

- **I.** Unclaimed Pension Exclusion. You are eligible to use the unclaimed portion of your pension exclusion on Line 27b if:
  - You (and/or your spouse/civil union partner if filing jointly) were 62 or older on the last day of the tax year;
     and
  - Total income from Line 26 for the entire year was \$100,000 or less;
     and
  - Income from wages, net profits from business, distributive share of partnership income, and net pro rata share of S corporation income totaled \$3,000 or less; and
  - You did not use the maximum pension exclusion on Line 27a (your taxable pension, annuity, or IRA withdrawal was less than the exclusion amount for your filing status or you did not receive pension, annuity, or IRA withdrawal income).
- II. Special Exclusion for Taxpayers Unable to Receive Social Security or Railroad Retirement Benefits. This benefit is not related to the pension exclusion and, if you qualify, you may claim it whether or not you use the maximum pension exclusion. You qualify for this additional exclusion on Line 27b if:
  - You (and/or your spouse/civil union partner if filing jointly) were 62 or older on the last day of the tax year;
     and

# Worksheet D Other Retirement Income Exclusion

Age Requirement: 62 or older

Part-year residents, do not complete this worksheet. See instructions on page 6

	i ait-yeai	residents, do not complete this worksheet. See instructions on page o.		
	total incor	aimed Pension Exclusion ne from Line 26, NJ-1040 for the entire year MORE than \$100,000?  Do not complete Part I. Enter "0" on line 8 and continue with Part II.  Continue with line 1.		
1.	Enter the	amount from Line 14, NJ-1040 1 1.		
2.	Enter the	amount from Line 17, NJ-1040 2		
3.	Enter the	amount from Line 20, NJ-1040 3.		
4.	Enter the	amount from Line 21, NJ-1040 4 4.		
5.	Add lines	1, 2, 3, and 4 5		
	Is the am	ount on line 5 MORE than \$3,000?		
	Yes. Enter "0" on line 8 and continue with Part II.  No. Continue with line 6.			
6.	Enter: \$20,000 \$15,000	if your filing status is:  Married/CU couple, filing joint return  Single; Head of household; Qualifying widow(er)/ surviving CU partner		
	\$10,000	Married/CU partner, filing separate return 6.		
7.	7. Enter the amount from Line 27a, NJ-1040 7.			
8.		d Pension Exclusion. Subtract line 7 from line 6.  nter "0." Continue with Part II		
Par	t II – Spe	cial Exclusion		
	Are you (ing, or wi	and/or your spouse/civil union partner if filing jointly) now receiv- ll you (and/or your spouse/civil union partner if filing jointly) ever e to receive Social Security or Railroad Retirement Benefits?		
		<ul><li>Continue with item 9b</li><li>Enter "0" on line 9 and continue with line 10</li></ul>		
9b.	or ever be	u (and your spouse/civil union partner if filing jointly) be receiving e eligible to receive Social Security or Railroad Retirement f you had participated in either program?		
		<ul> <li>Enter "0" on line 9 and continue with line 10</li> <li>Enter on line 9 the amount of exclusion for your filing status shown below and continue with line 10</li> </ul>		
	<b>Enter:</b> \$ 6,000	if your filing status is:  Married/CU couple, filing joint return; Head of household;  Qualifying widow(er)/surviving CU partner		
	\$ 3,000	Single; Married/CU partner, filing separate return		
10.	Add lines	8 and 9. Enter here and on Line 27b, NJ-1040. Sount here is zero, make no entry on Line 27b 10.		

(Keep for your records)

Line 27b - Other Retirement Income Exclusion - continued

• You (and your spouse/civil union partner if filing jointly) are unable to receive Social Security or Railroad Retirement benefits, but would have been eligible for benefits had you fully participated in either program.

**Note:** When you and your spouse/civil union partner file a joint return and only one of you is 62 or older, you may claim the full exclusion. However, only the income of the spouse/civil union partner who is 62 or older may be excluded.

For more detailed information on using the income exclusions on Line 27b, see Tax Topic Bulletin GIT-1, Pensions and Annuities.

### **Line 27c - Total Exclusion** Amount

Add Line 27a and Line 27b and enter the total on Line 27c.

### Line 28 - New Jersey Gross Income

Subtract Line 27c from Line 26 and enter the result on Line 28. If less than zero, make no entry.

T△X TIP If you were a New Jersey resident for the entire year and your Gross In-

come on Line 28 is \$20,000 or less (\$10,000 if filing status is single or married/CU partner, filing separate return), you have no tax liability to New Jersey and no return must be filed. If you are filing a return only to obtain a refund of taxes withheld or estimated payments made, do not complete Lines 29 through 44. Continue completing the return with Line 45. See instructions on page 35.

**Note:** If you qualify, you may receive a New Jersey earned income tax credit even if you have no tax liability to New Jersey and are not required to file a return. See the instructions for Line 51.

Homeowners and tenants age 65 or older or disabled who are not required to file a New Jersey income tax return (because of income equal to or less than the filing threshold amount) and who meet the qualifications for a property tax credit may file only Form NJ-1040-H to claim the credit. See the instructions on page 48.

You may claim an exemption from withholding if you expect to have no New Jersey income tax liability for the taxable vear because your gross income will be equal to or less than the filing threshold amount. Complete Form NJ-W4 and submit it to your employer to claim the exemption.

If you were a New Jersey resident for only part of the year, see "Guidelines for Part-Year Residents" on page 6.

### **Exemptions and Deductions** (Lines 29-35)

New Jersey allows deductions only for exemptions, certain medical expenses, qualified Archer medical savings account (MSA) contributions, health insurance costs of the self-employed, alimony and separate maintenance payments, qualified conservation contributions, a health enterprise zone deduction for qualified taxpayers, and an alternative business calculation adjustment for taxpayers with business losses. No deduction is allowed for adjustments taken on the Federal return such as employee business expenses, IRA contributions, and Keogh Plan contributions. However, be sure to keep records of all contributions to IRAs and Keogh Plans. You will need this information when you make withdrawals in future years. Part-year residents must follow the guidelines on page 6.

### **Line 29 - Total Exemption** Amount

Calculate your total exemption amount as follows:

From Line 12a \_\_\_\_\_ × \$1,000 = \_\_\_\_ From Line 12b \_\_\_\_\_ × \$1,500 = \_\_\_\_

**Total Exemption Amount** 

Enter the number of exemptions from Line 12a, Form NJ-1040. Multiply the number by \$1,000 and enter the result. Enter the number of exemptions from Line 12b, Form NJ-1040. Multiply the number by \$1,500 and enter the result.

Add together the exemption amounts calculated above and enter the total on Line 29, Form NJ-1040.

### **Line 30 - Medical Expenses**

You may deduct certain medical expenses that you paid during the year for yourself, your spouse/civil union partner or domestic partner, and your dependents. However, you cannot deduct expenses for which you were reimbursed. Only expenses in excess of 2% of your income may be deducted. You may also deduct qualified Archer MSA contributions and certain health insurance costs if you are self-employed. Use Worksheet E on page 28 to calculate your deduction.

Allowable Medical Expenses. Medical expenses means nonreimbursed payments for costs such as:

- Physicians, dental, and other medical
- Prescription eyeglasses and contact lenses
- Hospital care
- Nursing care
- Medicines and drugs
- Prosthetic devices
- X-rays and other diagnostic services conducted by or directed by a physician or dentist
- Amounts paid for transportation primarily for and essential to medical
- Insurance (including amounts paid as premiums under Part B of Title XVIII of the Social Security Act, relating to supplementary medical insurance for the aged) covering medical

As a general rule, medical expenses allowed for Federal income tax purposes will be allowed for New Jersey income tax purposes.

Line 30 - Medical Expenses - continued

### Note: Do not include on line 1, Worksheet E

- Contributions you made to an Archer MSA or any amounts paid or disbursed from an Archer MSA that have been excluded from income: or
- Any amounts taken as a deduction on line 5, Worksheet E, for the health insurance costs of the self-employed.

Archer MSA Contributions. Enter on line 4, Worksheet E the amount of your qualified Archer MSA contributions from Federal Form 8853. New Jersey follows the Federal rules for this deduction. Your contribution may not exceed 75% of the amount of your annual health plan deductible (65% if you have a self-only plan). Enclose Federal Form 8853 with your return. Excess contributions that you withdraw before the due date of your tax return are not taxable. However, you must report the earnings associated with the excess contributions you withdraw as wages on Line 14.

Self-Employed Health Insurance Deduction. If you are considered a selfemployed individual for Federal income tax purposes, or you received wages in 2014 from an S corporation in which you were a more-than-2% shareholder, you may deduct the amount you paid during the year for health insurance for yourself, your spouse/civil union partner or domestic partner, and your dependents.

The amount of the deduction may not exceed the amount of your earned income, as defined for Federal income tax purposes, derived from the business under which the insurance plan is established. You may not deduct any amounts paid for health insurance coverage for any month during the year in which you were eligible to participate in any subsidized health plan maintained by your (or your spouse's/civil union partner's or domestic partner's) employer.

Note: For Federal purposes you may be able to deduct amounts paid for health insurance for any child of yours who was under age 27 at the end of 2014. However, for New Jersey purposes you may deduct such amounts only if the child was your dependent. For more information see Division Technical Advisory Memorandum TAM 2011-14.

### Line 31 - Alimony and **Separate Maintenance Payments**

Enter on Line 31 the amount of alimony and separate maintenance paid which was required under a decree of divorce/dissolution or separate maintenance. Do not include payments for child support.

### Line 32 - Qualified **Conservation Contributions**

Enter on Line 32 the amount of any contribution you made for conservation purposes of a qualified real property interest in property located in New Jersey. The amount of the deduction is the amount of the contribution allowed as a deduction in computing your taxable income for Federal income tax purposes. If you are required to file Federal Form 8283 with your Federal Form 1040, enclose a copy.

### Line 33 - Health Enterprise **Zone Deduction**

Eligible taxpayers engaged in providing "primary care" medical and/or dental services at a qualified practice located in or within five miles of a designated Health Enterprise Zone (HEZ) enter the amount of their HEZ deduction on Line 33. Partners and S corporation shareholders of a qualified practice enter the HEZ deduction amount listed on Schedule NJK-1, Form NJ-1065, or Schedule NJ-K-1, Form CBT-100S. Sole proprietors must calculate the amount of their HEZ deduction for Line 33. For information on eligibility requirements and how to calculate the HEZ deduction, see Division Technical Bulletin TB-56.

### Line 34 - Alternative **Business Calculation Adjustment**

**TAX TIP** If you completed Schedule NJ-BUS-1 and had a loss on Line 4 of either Part I,

II, III, or IV, you may be eligible for an income adjustment. Complete Schedule NJ-BUS-2. Alternative Business Calculation Adjustment. Enter on Line 34 the amount from Schedule NJ-BUS-2, Line 11. If zero, make no entry.

Enclose a copy of Schedule NJ-BUS-2 with your return and retain a completed copy for your records. You may need the information from this schedule to complete your return in future years.

### **Line 35 - Total Exemptions** and Deductions

Enter on Line 35 the total of Lines 29, 30, 31, 32, 33, and 34.

Worksheet E  Deduction for Medical Expenses
1. Total nonreimbursed medical expenses 11
2. Enter Line 28, Form NJ-1040 × .02 = 2.
3. Medical Expenses Deduction. Subtract line 2 from line 1 and enter result here. If zero or less, enter zero 3
4. Enter the amount of your qualified Archer MSA contributions from Federal Form 8853 4.
5. Enter the amount of your self-employed health insurance deduction
6. Total Deduction for Medical Expenses. Add lines 3, 4, and 5. Enter the result here and on Line 30, Form NJ-1040. If zero, enter zero here and make no entry on Line 30, Form NJ-1040
(Keep for your records)

### Line 36 - Taxable Income

Subtract Line 35 from Line 28 and enter the result on Line 36. If Line 36 is zero or less, make no entry.

# Line 37a - Total Property Taxes Paid

Enter on Line 37a the property taxes due and paid (either directly or through rent) during 2014 on your qualified principal residence in New Jersey. Read all the instructions below to make sure you enter the correct amount based on your circumstances.

Complete Worksheet F-1 before entering an amount on Line 37a if:

- You had more than one New Jersey residence during 2014, or
- Your principal residence had multiple owners (or multiple tenants), or
- Your principal residence consisted of multiple units.

### **Property Taxes Paid Means...**

**For Tenants:** 18% of the rent paid during the year is considered property taxes paid.

**For Homeowners:** The amount of property taxes paid to your municipality on your principal residence for 2014.

Claiming the Property Tax Deduction/ Credit. Homeowners and tenants who pay property taxes, either directly or through rent, on their principal residence in New Jersey may qualify for either a deduction or a refundable credit. You will use the amount from Line 37a to determine whether you will receive a greater tax benefit by claiming a property tax deduction on Line 38 or a property tax credit on Line 49. See the instructions for determining the amount of your property tax deduction/credit on page 32. You must complete Line 38 or Line 49 to receive a deduction or credit.

### **Principal Residence**

A principal residence means a homestead, either owned or rented, actually and continually occupied as your permanent residence. Do not include property taxes paid

for a vacation home, a "second home," or property which the owner rents to someone else

### Homeowners

Enter on Line 37a the property taxes paid for the home in New Jersey that you owned and lived in as your principal residence. Both single-family homes and certain multi-unit properties may qualify. See below.

Multiple Owners. If you own your principal residence with someone else (other than your spouse/civil union partner) enter the amount of property taxes paid that reflects your percentage of ownership in the property. The taxes must be apportioned even if only one of the owners occupies the property and pays all of the taxes. Complete Worksheet F-1 to calculate the amount.

Multi-Unit Properties. If you own a multi-unit property and occupy a portion of the property as your principal residence, enter the property taxes paid for the percentage of the property you occupy. The taxes must be apportioned equally among the number of units, unless the local tax collector has determined that the units are not equal in size. Complete Worksheet F-1 to calculate the amount. Enter an amount on Line 37a only if the property contains four units or less, and of these four units, only one may be used for commercial purposes.

Condominiums and Co-ops. A condominium unit or a unit in a cooperative housing complex or mutual housing corporation is considered a single-family dwelling.

Continuing Care Communities. As a resident in a continuing care retirement community, you are considered a homeowner if the continuing care contract requires you to pay the proportionate share of property taxes attributable to your unit.

**Disabled Veterans.** Totally and permanently disabled veterans who have a 100% exemption from local property taxes do **not** enter an amount on

Line 37a. If any portion of the dwelling is rented to a tenant and property taxes are paid by the disabled veteran owner on the rented portion, such taxes may not be entered on Line 37a of the property owner's return. However, eligible tenants may enter 18% of the rent paid on their own income tax returns.

**P.I.L.O.T. Payments.** Do not enter on Line 37a P.I.L.O.T. (Payments-in-Lieu-of-Tax) payments you made to your municipality as a homeowner. These payments are not property taxes.

**Life Tenancy.** You are considered to be a homeowner if you have life tenancy rights or hold a lease for 99 years or more.

### **Tenants**

Enter on Line 37a the amount of property taxes paid for a home or apartment you rented in New Jersey and lived in as your principal residence, provided that the building is subject to local property taxes and your dwelling unit contains its own separate kitchen and bathroom that are not shared with others in the building. For tenants, 18% of the rent paid during the year is considered property taxes paid.

**Mobile Homes.** If you own a mobile home which is located in a mobile home park, you are considered a tenant. For more information on mobile homes, contact the New Jersey Division of Taxation Customer Service Center.

Tax-Exempt, Subsidized, and Cam**pus Housing.** Certain properties are not subject to local property taxes. Tenants living in such dwellings do not enter 18% of the rent paid on Line 37a. This includes: tenants living in tax-exempt housing or other dwellings owned by the State, County, Municipal, or Federal government; students living in on-campus apartments at State colleges and universities; tenants living in dwellings owned by religious, charitable, or other nonprofit organizations (including on-campus apartments at private nonprofit colleges and universities),

Line 37a - Total Property Taxes Paid - continued

if the property is exempt from local property taxes; and tenants who lived in a dwelling on which P.I.L.O.T. (Payments-in-Lieu-of-Tax) payments were made to the municipality.

Enter a figure on Lines 37a - 37c, Line 38, or Line 49 of the tax return only if the dwelling you rent is subject to local property taxes. If you are not sure whether the dwelling you rent is subject to local property taxes, contact your building manager or the municipal tax assessor for information. The Division of Taxation audits returns to ensure compliance with these requirements.

# Calculating the Amount to Enter on Line 37a

Review the information below for determining the amount of property taxes to enter on Line 37a if:

- You had more than one New Jersey residence during 2014; or
- Your principal residence had multiple owners or multiple tenants, or consisted of multiple units; or
- You and your spouse/civil union partner file separate returns but maintain the same principal residence; or
- You were a part-year resident.

Spouses/Civil Union Partners Filing Separate Returns, but Maintaining Same Principal Residence. If you and your spouse/civil union partner file separate returns but maintain the same principal residence, enter on Line 37a one-half of the property taxes (or one-half of 18% of rent) due and paid.

Multiple Residences, Owners, Units, or Tenants. Complete Worksheet F-1 on page 31 before completing Line 37a if:

- You lived in more than one qualifying New Jersey residence during 2014; or
- You shared ownership of a principal residence during the year with anyone other than your spouse/civil union partner; or
- A principal residence you owned during the year consisted of multiple units; or
- Anyone other than your spouse/civil union partner occupied and shared rent with you for an apartment or other rental dwelling unit; or
- You were both a homeowner and a tenant during the year.

Enter the information from Worksheet F-1 on Line 37a as follows:

• **Homeowner Only:** Enter the amount from line 4.

- **Tenant Only:** Enter the amount from line 9.
- Both Homeowner and Tenant: Add the amounts from line 4 and line 9, and enter the total.

If you lived for part of the year in a residence that did not meet the requirements on page 29, do not enter on Line 37a any property taxes paid for the period of time you lived in that residence. However, if you moved during the year and lived for part of the year in a residence that qualifies, complete Worksheet F-1 for the qualified residence only. Do not list any information pertaining to the nonqualified residence.

Part-year residents. If you were a part-year New Jersey resident, and you were either a qualified homeowner or tenant, or both a homeowner and a tenant during the part of the year you lived in this State, enter on Line 37a the total amount of property taxes (or 18% of rent) due and paid during your period of residence (see page 6).

**Note:** Part-year residents must complete Worksheet F-1 **only** if one or more of the conditions listed under Multiple Residences, Owners, Units, or Tenants above apply.

### Part I - Homeowners

# Principal Residences Owned in New Jersey (Lines 1–3)

List the address of each qualified New Jersey residence you owned and occupied as your principal residence during 2014. Complete column 1 through column 5 for each address.

If you were **both** an owner and a tenant at the same address, enter the required information in **both** Part I and Part II.

### Column 1

Enter the number of days you owned and occupied this home as your principal residence in 2014. If this was your residence for all of 2014, enter 365. The total

### Completing Worksheet F-1

number of days in Part I and Part II may not exceed 365.

### Column 2

Enter the share (percentage) of this residence you (and your spouse/civil union partner) owned. Enter this figure as a decimal (e.g., if the share is 50%, enter 0.50). If you (and your spouse/civil union partner) were the sole owner(s), enter 1.00.

### Column 3

If this property consists of more than one unit, indicate the share (percentage) of the property used as your principal residence. Enter this figure as a decimal (e.g., enter 25% as 0.25).

### Column 4

Enter the total property taxes paid on this property during 2014 for the period

indicated in column 1. Be sure to review the instructions for Line 37a on page 29 before entering an amount here.

### Column 5

Multiply the decimal in column 3 by the property tax amount in column 4. If there is no figure in column 3, use the decimal in column 2. Enter the result in column 5.

For example, total property taxes paid were \$2,000, column 2 is 1.00, and column 3 is 0.50. The calculation for column 5 is  $0.50 \times \$2,000 = \$1,000$ .

### Line 4 - Property Taxes

Add your share of property taxes paid in column 5, lines 1 through 3, and enter the total on line 4.

Worksheet F-1 - continued

### Worksheet F-1 PART I: HOMEOWNERS Principal residences you owned in New Jersey during 2014 (3) (4) (5) (1) Number of days in Share of property Total property taxes Share of property Your share of 2014 in this residence owned by you used as your paid on this property property taxes paid as an owner (and your spouse/ principal residence for this period on this property Address civil union partner) for this period 1 2. 3. 4. Your share of total property taxes paid in 2014 for your principal residences (total of column 5) Use this amount to complete Line 37a\*, and fill in the oval at Line 37c. PART II: TENANTS Principal residences you rented in New Jersey during 2014 (2)(3)(4)Number of days in Total number of Total rent paid by all Total rent paid by you 2014 in this residence tenants who people living in this (and your spouse/civil union shared the rent residence during this period partner) for this residence as a tenant Address during this period 5. 6. 7.

### (Keep for your records)

### Part II - Tenants

# Principal Residences Rented in New Jersey (Lines 5–7)

Rent constituting property taxes (line  $8 \times 0.18$ )

List the address of each qualified New Jersey residence you rented and occupied as your principal residence during 2014. Complete column 1 through column 4 for each address.

If you were **both** an owner and a tenant at the same address, enter the required information in **both** Part I and Part II.

### Column 1

Enter the number of days you rented and occupied this home as your principal residence in 2014. If this was your residence for all of 2014, enter 365. The total

number of days in Part I and Part II may not exceed 365.

### Column 2

8. Your share of total rent paid in 2014 for your principal residences (total of column 4)......

Use this amount to complete Line 37a\*, and fill in the oval at Line 37c.

If you lived with someone (other than your spouse/civil union partner) and shared the rent with them, enter the total number of tenants who shared the rent, including yourself. For this purpose you and your spouse/civil union partner are considered one tenant.

### Column 3

Enter the total amount of rent paid by all tenants, including yourself, during 2014 for the period indicated in column 1.

### Column 4

Divide the amount in column 3 by the number in column 2, and enter the result in column 4.

### Line 8 - Rent

Add your share of rent paid in column 4, lines 5 through 7, and enter the total on line 8.

### Line 9 - Rent Constituting Property Taxes

Multiply the amount on line 8 by 18% (0.18) and enter the result on line 9.

f If your filing status is married/CU partner, filing separate return and both you and your spouse/civil union partner maintain the same principal residence, use one-half of this amount when completing Line 37a.

### Line 37b - Block/Lot/Qualifier



If you were a homeowner during 2014, enter the Block and Lot Numbers of the property that you owned and occupied as

your principal residence on December 31, 2014, provided property taxes were paid on that home. If you were not a homeowner on December 31, enter the information for the last home you owned and occupied during the year. Include qualifier if applicable (condominiums only). You can obtain this information from your property tax bill or from your local tax assessor. If you were a tenant, make no entry.

Enter the Block and Lot Numbers in the boxes as shown in the following example:

**Example:** Block 3105.62 Lot 14.3

Block

### Line 37c - County/Municipality Code



If you completed Line 37b, enter the fourdigit code for the location of that residence (see table on page 50). If you

were a tenant, make no entry.

If you were a homeowner, and you completed Worksheet F-1 to calculate the amount of property taxes to enter on Line 37a, fill in the oval on this line.

### Eligibility for the Property Tax Deduction/Credit (Lines 38 and 49)

Homeowners and tenants who pay property taxes, either directly or through rent, on their principal residence in New Jersey may qualify for either a deduction or a refundable credit.

The property tax **deduction** reduces your taxable income. Therefore, the tax benefit varies depending on the amount of your taxable income, the amount of your property taxes or rent, and your filing status. The property tax **credit** reduces your tax due. The credit increases the total payments and/or credits on Line 55, Form NJ-1040. These payments and/or credits are subtracted directly from your tax liability. To determine the actual tax benefit you will receive (how much you will reduce your tax liability) when claiming a property tax deduction, you must calculate your tax liability both with a deduction and without a deduction. Taxpayers who do not reduce their tax liability by \$50 or more (\$25 if spouses/civil union partners file separate returns but maintain the same principal residence) when claiming the

property tax deduction should claim the property tax credit instead.

Eligibility Requirements. To be eligible for a property tax deduction **or** property tax credit:

- You must have been domiciled and maintained a principal residence as a homeowner or tenant in New Jersey during 2014; and
- Your principal residence, whether owned or rented, must be subject to local property taxes, and property taxes must have been paid on that residence either as actual property taxes or through rent; and
- Your rented dwelling must have its own separate kitchen and bath facilities: and
- Your income on Line 28 is more than the filing threshold amount for your filing status (see chart on page 5), or you (and/or your spouse/civil union partner if filing jointly) were 65 or older or blind or disabled on the last day of the tax year.

Taxpayers with gross income of \$20,000 or less (\$10,000 if filing status is single or married/CU partner, filing separate return) are eligible for a property tax credit only if they were 65 or older or blind or disabled on December 31, 2014.

If you are not eligible for a property tax deduction or credit, leave Line 38 and Line 49 blank, and continue completing the return with Line 39.

### Line 38 - Property Tax **Deduction**

If you satisfied the eligibility requirements above, you may be able to deduct up to 100% of property taxes due and paid or up to \$10,000, whichever is less. For tenants, 18% of the rent paid during the year is considered property taxes paid.

**TAX TIP** If you were an eligible homeowner or a tenant during some part of 2014,

you qualify for a property tax deduction

### Seniors or Blind/Disabled Persons Not Required to File Form NJ-1040

If you (or your spouse/civil union partner if filing jointly) were 65 or older or blind or disabled on the last day of the tax year, and your income on Line 28 is \$20,000 or less (\$10,000 if filing status is single or married/CU partner, filing separate return), and you satisfy the eligibility requirements, you qualify for a property tax credit in the amount of \$50 (\$25 if you and your spouse/civil union partner file separate returns but maintain the same principal residence).

If you are eligible for a property tax credit as either a homeowner or tenant, and you:

- Are eligible and file for a 2014 homestead benefit because you were a New Jersey homeowner on October 1, 2014, your credit will automatically be included with your homestead benefit. If you are filing Form NJ-1040, do not complete Line 38 to claim a property tax deduction or Line 49 to claim a property tax credit. Information on eligibility and how to apply for a homestead benefit can be found on the Division's website (www.state.nj.us/treasury/taxation/).
- Are not eligible for a 2014 homestead benefit because you were not a homeowner on October 1, 2014, you may claim the property tax credit on Form NJ-1040 or you can file the property tax credit application, Form NJ-1040-H only. See page 48. Do not file both Form NJ-1040 and Form NJ-1040-H.

Line 38 - Property Tax Deduction - continued

or credit even if you were not a homeowner or a tenant on October 1, 2014.

# If you are eligible for a property tax deduction or credit, and you:

• Are not claiming credit for taxes paid to other jurisdictions, complete Worksheet F on page 34 to determine the amount of your property tax deduction

- and whether you should elect to take the property tax credit on Line 49 instead of the deduction on Line 38.
- Are claiming credit for taxes paid to other jurisdictions, first complete lines 1 and 2 of Worksheet F. Then complete Schedule A and Worksheet I to determine whether you will receive a greater tax benefit by taking the

property tax deduction or the property tax credit. See the instructions for Schedule A on page 40.

If you will receive a greater tax benefit by taking the property tax deduction, enter on Line 38 the amount of the property tax deduction from Worksheet F or Schedule A, as appropriate and make no entry on Line 49.

### Completing Worksheet F -

### Line 1 - Property Tax/Rent

Enter on line 1 your property taxes (or 18% of rent) paid during 2014 on your qualified New Jersey residence from Line 37a, Form NJ-1040.

**Property Tax Reimbursement (Senior Freeze) Applicants.** If you are eligible for a property tax reimbursement for 2014, complete that application before continuing.

If you file your application on Form PTR-1, enter on line 1 the amount of your **2013 property taxes** as reported on your 2014 Form PTR-1. (For mobile home owners this is 18% of 2013 site fees.)

If you file your application on Form PTR-2, enter on line 1 the amount of your **base year property taxes** as reported on your 2014 Form PTR-2. (For mobile home owners this is 18% of base year site fees.)

Note: If you owned your home with someone other than your spouse/civil union partner or if your home consists of more than one unit, the amount of property taxes you report must reflect your percentage of ownership or the proportionate share of property taxes for the unit you occupy as your principal residence.

### Line 2 - Property Tax Deduction

Enter the amount from line 1 or \$10,000, whichever is less. Also enter this amount on line 4, column A.

NOTE: If you and your spouse/civil union partner file separate returns but maintain the same principal residence, and line 1 is \$5,000 or more, enter \$5,000 on line 2. If line 1 is less than \$5,000, enter the amount from line 1.

### Line 3 - Taxable Income

For each column, enter on line 3, Worksheet F the amount from Line 36, Form NJ-1040.

NOTE: If you are claiming a credit for taxes paid to other jurisdictions, do not complete lines 3 through 8 of Worksheet F. Complete only lines 1 and 2. Then complete Schedule A and Worksheet I.

# Line 4 - Property Tax Deduction

Enter on line 4, column A the amount from line 2 Worksheet F.

# **Line 5 - Taxable Income After Property Tax Deduction**

For each column, subtract line 4 from line 3 and enter the result on line 5.

### Line 6 - Tax on Line 5

For each column, enter on line 6 the amount of tax on the income shown on line 5. Use the Tax Table on page 52 or the Tax Rate Schedules on page 61 to calculate the amount of tax.

### Lines 7 and 8 - Deduction/ Credit Determination

To determine whether a property tax deduction or a property tax credit is more beneficial to you, subtract line 6, column A from line 6, column B and enter the result on line 7. Part-year residents see instructions on page 6 before con**tinuing.** If the amount on line 7 is \$50 or more (\$25 if you and your spouse/civil union partner file separate returns but maintain the same principal residence), you will receive a greater benefit by taking the property tax deduction. If the amount on line 7 is less than \$50 (\$25 if you and your spouse/civil union partner file separate returns but maintain the same principal residence), you will receive a greater benefit by taking the property tax credit. Follow the instructions on Worksheet F for completing Lines 38, 39, 40, and 49, Form NJ-1040.

34 — Completing Worksheet F — Worksheet F - Continued				
Worksheet F – Property Tax Deduction	ı/C	redit		
Review the eligibility requirements on page 32 before completing Worksheet F. Par	t-ye	ar residents see	instr	uctions on page 6.
Complete both columns of this worksheet to find out whether the Property Tax Deduction credit for taxes paid to other jurisdictions, complete only lines 1 and 2 of this work Worksheet I.				
1. <b>Property Tax.</b> Enter the property taxes you paid in 2014 from Line 37a of Form NJ-Property tax reimbursement (Senior Freeze) applicants do not enter the amount from Line 37a. <b>See instructions on page 33.</b>		0.	1	
2. <b>Property Tax Deduction.</b> Enter the amount from line 1 of this worksheet or \$10,000 (Lesser of line 1 or \$5,000 if you and your spouse/CU partner file separate returns but principal residence.) Also enter this amount on line 4, column A below. See instruction	t ma	aintain the same	2	
STOP if you are claiming a credit for taxes paid to other jurisdictions. Complete only lines 1 and 2. Then complete Schedule A and Worksheet I. See instructions on page 40.				
		Column A		Column B
3. Taxable Income (Copy from Line 36 of Form NJ-1040)	3.		3.	
4. Property Tax Deduction (Copy from line 2 of this worksheet)	4.		4.	- 0 -
5. Taxable Income After Property Tax Deduction (Subtract line 4 from line 3)	5.		5.	
6. Tax you would pay on line 5 amount (From Tax Table or Tax Rate Schedules)	6.		6.	

8. Is the line 7 amount \$50 or more (\$25 if you and your spouse/civil union partner file separate returns but maintain the same principal residence)?

7. Subtract line 6, column A from line 6, column B and enter the result here .....

→ Yes. You receive a greater tax benefit by taking the Property Tax Deduction. Make the following entries on Form NJ-1040.

Form NJ-1040	Enter amount fron
Line 38	Line 4, column A
Line 39	Line 5, column A
Line 40	Line 6, column A
Line 49	Make no entry

No. You receive a greater tax benefit from the Property Tax Credit. (**Part-year residents**, see instructions on page 6 before answering "No.") Make the following entries on Form NJ-1040.

Form NJ-1040	Enter amount from:
Line 38	Make no entry
Line 39	Line 5, column B
Line 40	Line 6, column B
Line 49	\$50 (\$25 if you and your spouse/civil union partner file separate returns but maintain
	the same principal residence). Part-year residents, see instructions on page 6.
	(Keep for your records)

#### **Line 39 - New Jersey Taxable** Income

Subtract Line 38 from Line 36. If zero or less, make no entry.

#### Line 40 - Tax on Amount on Line 39

Compute your tax by using one of the following methods.

Tax Table. If your New Jersey taxable income is less than \$100,000, you may use the New Jersey Tax Table on page 52 or the New Jersey Tax Rate Schedules on page 61 to find your tax. When using the tax table, be sure to use the correct column. After you have found your tax, enter the amount on Line 40.

Tax Rate Schedules. You must use the New Jersey Tax Rate Schedules on page 61 if your New Jersey taxable income is \$100,000 or more. Use the correct schedule for your filing status. After you have calculated your tax, enter the amount on Line 40.

#### **Jurisdiction Codes (Line 41)**

	Code	Co	de
Alabama	01	Nebraska	27
Arizona	03	New Hampshire	29
Arkansas	04	New Mexico	31
California	05	New York	32
Colorado	06	North Carolina	33
Connecticut	07	North Dakota	34
Delaware	80	Ohio	35
Georgia	10	Oklahoma	36
Hawaii	11	Oregon	37
Idaho	12	Pennsylvania	38
Illinois	13	Rhode Island	39
Indiana	14	South Carolina	40
Iowa	15	Tennessee	42
Kansas	16	Utah	44
Kentucky	17	Vermont	45
Louisiana	18	Virginia	46
Maine	19	West Virginia	48
Maryland	20	Wisconsin	49
Massachuset		Dist. of Columbia	51
Michigan	22	Philadelphia	52
Minnesota	23	Other	53
Mississippi	24	Multiple	
Missouri	25	Jurisdictions	99
Montana	26		

#### Line 41 - Credit for Income Taxes Paid to Other **Jurisdictions**

Enter on Line 41 the amount of credit allowed as calculated on Schedule A. If you are claiming credit for income or wage taxes paid to more than one jurisdiction, complete a Schedule A for each (see instructions on page 40) and enter on Line 41 the total amount of the credits allowed from each Schedule A. If you are claiming a property tax deduction or credit, you must also complete Worksheet I to determine the amount of your benefit. If you are not eligible for a property tax benefit, enter on Line 41 the amount from Line 9, Column B, Schedule A(s).

The credit on Line 41 may not exceed your tax on Line 40. Enclose Schedule A(s) with your return. See the instructions for Schedule A on page 40.

Enter in the boxes at Line 41 the code for the jurisdiction for which you are claiming a credit. (See chart below.) If you are claiming credit for taxes paid to more than one jurisdiction (e.g., New York State and New York City or Delaware and Maryland), use the code for "Multiple Jurisdictions." If the jurisdiction to which you paid taxes is not listed, use the code for "Other"

#### Line 42 - Balance of Tax

Subtract Line 41 from Line 40 and enter the result on Line 42.

#### Line 43 - Sheltered Workshop **Tax Credit**

Enter on Line 43 your Sheltered Workshop Tax Credit for the current year from Part IV, line 12 of Form GIT-317. Enclose a copy of Form GIT-317 with your return and retain a completed copy for your records.

#### Line 44 - Balance of Tax After Credit

Subtract Line 43 from Line 42 and enter the result on Line 44.

#### Line 45 - Use Tax Due on Internet, Mail-Order, or Other **Out-of-State Purchases**

TAX TIP Complete Worksheet G on page 36 to determine the amount to report on Line 45.

When you purchase taxable items or services to be used in New Jersey but do not pay sales tax, you owe use tax. This commonly occurs when purchases are made on the Internet, by phone or mail order, or outside the State from sellers who do not collect New Jersey sales tax. The New Jersey use tax rate is the same as the sales tax rate: 7%. If you paid sales tax to another state at a rate less than 7% on a purchase that would have been taxed in New Jersey, you owe use tax based on the difference between the two rates. For example, if you paid 6% sales tax to another state, you owe 1% use tax to New Jersey. No credit is allowed for sales tax paid to a foreign country. You must pay 7% use tax to New Jersey on such purchases.

The following are some items that are often purchased without paying sales tax. Residents would then owe use tax based on the purchase price, including any delivery/shipping charges.

- Electronics
- Appliances
- Furniture
- Jewelry
- Music
- **Books**
- Artwork
- Software
- Computers
- · CDs and DVDs
- Video games
- Carpet
- Antiques

#### For example:

- You purchased several DVDs on the Internet for \$100 with free shipping and paid no sales tax. Your use tax liability to New Jersey on these items is  $$7 ($100 \times .07 = $7).$
- You purchased a computer for \$1,550 plus \$50 for shipping from a seller located outside of New Jersey and paid no sales tax. Your use tax liability to New Jersey on this item is \$112  $(\$1,600 \times .07 = \$112).$

Line 45 - Use Tax Due on Internet, Mail-Order, or Other Out-of-State Purchases - continued

#### Worksheet G – Use Tax Calculation

Did you purchase any taxable items or services without paying New Jersey sales tax? This includes any Internet, phone, mail-order, or out-of-State purchases on which New Jersey sales tax was not collected, or purchases on which tax was collected at a rate less than 7%. If the answer is "Yes," you owe use tax to New Jersey. If you have already paid all use tax due with Form ST-18, answer "No."

- Yes. Complete Parts I, II, and III to calculate the amount of use tax due.
- No. Enter "0.00" on Line 45, Form NJ-1040.

Do not leave Line 45 blank.

Part I –	Use tax	due on	purchases	of items	or services	costing	less than	\$1,000	each
	Comple	ete lines	1a - 1d OF	R line 2.					

If you know the exact amount of your purchases...

- 1a. Enter the exact amount of your taxable purchases on which no New Jersey sales tax was collected ...... 1a. \_\_\_\_\_
- 1c. Enter the amount of sales tax collected by other states for purchases on line 1a, up to 7%. Do not include sales tax collected by foreign countries.. 1c.
- 1d. Subtract line 1c from line 1b. Continue with Part II ...............1d.

If you do not know the exact amount of your purchases...

- 2. Enter the amount of use tax from the Estimated Use Tax Chart below that corresponds to the income you reported on Line 28,
- Part II Use tax due on purchases of items or services costing \$1,000 or more each
- 3a. Enter the exact amount of your taxable purchases on which no New Jersey sales
- 3c. Enter the amount of sales tax collected by other states for purchases on line 3a, up to 7%. Do not include sales tax collected by foreign countries.. 3c. \_\_\_\_\_
- 3d. Subtract line 3c from line 3b. Continue with Part III......3d.

Part III - Total Use Tax Due

4. Add the amount from either line 1d or line 2 to the amount on 

(Keep for your records)

#### **Estimated Use Tax Chart**

(for Part I, line 2 only)

If your New Jersey	
gross income is:	Use Tax
up to \$15,000	\$ 14
\$15,001 – \$30,000	44
\$30,001 – \$50,000	64
\$50,001 – \$75,000	84
\$75,001 - \$100,000	106

If your New Jersey	
gross income is:	Use Tax
\$100,001 – \$150,000	134
\$150,001 – \$200,000	170
\$200,001 and over0852	% (.000852)
of inco	me, or \$494,
whiche	ever is less.

- On a trip to Maine you purchased an antique desk for \$4,000 and paid Maine sales tax at the rate of 5%. The difference, \$80 (2% of the purchase price), is due to New Jersey as use tax.
- You sent a watch to a Pennsylvania jeweler to be repaired and the watch was returned to you via UPS. You paid \$45 for the repair plus \$5 for shipping and paid no sales tax. Your use tax liability to New Jersey on this service is  $\$3.50 (\$50 \times .07 = \$3.50).$

There are two ways for individual taxpayers to report and remit use tax:

- 1. By completing and filing a Use Tax Return (Form ST-18) within 20 days after property is brought into New Jersey, or
- 2. By reporting any use tax due on Line 45 of their resident income tax return, Form NJ-1040.

Form ST-18 is provided in this booklet for your convenience (in the center of the booklet with other tax forms).

If you do not owe use tax, enter "0.00" on Line 45. Do not leave this line blank. You must enter an amount on Line 45.

If you owe use tax and are remitting it with Form NJ-1040, use Worksheet G to calculate the amount you owe.

**Note:** Using the Estimated Use Tax Chart when calculating the amount of use tax to report on Line 45 does not preclude the Division of Taxation from auditing your account. New Jersey does have access to records maintained by out-of-State businesses, and if additional tax is due, you may receive an assessment for the amount of use tax owed, plus applicable penalties and interest.

For more information about which items and services are subject to New Jersey sales and use tax, see Tax Topic Bulletin S&U-4, New Jersey Sales Tax Guide. For more information about New Jersey use tax, see publication ANJ-7, Use Tax in New Jersey.

#### Line 46 - Penalty for Underpayment of Estimated Tax

New Jersey's income tax is a "pay as you go" tax. You must pay the tax as you earn or receive income throughout the year. If you do not pay enough tax on the income you received, you may owe interest (see "Estimated Tax" on page 12).

To determine the amount of interest for the underpayment of estimated tax, complete Form NJ-2210, Underpayment of Estimated Tax by Individuals, Estates or Trusts. Enter on Line 46 the amount of interest due from line 19, Form NJ-2210. Be sure to fill in the oval below Line 46 and enclose Form NJ-2210 with your return.

## Line 47 - Total Tax and Penalty

Enter on Line 47 the total of Lines 44, 45, and 46.

## Line 48 - Total New Jersey Income Tax Withheld

Enter on Line 48 the total New Jersey income tax withheld, as shown on your W-2, W-2G, and/or 1099 statement(s). All W-2 and 1099 statements must reflect your correct social security number for the withholdings to be credited. If the social security number is missing or incorrect, you must obtain a corrected statement. Only your employer/payer can issue or correct these forms. If you have not received a W-2 or 1099 form by February 15, or if the form you received is incorrect, contact your employer/payer immediately.

Form W-2. The W-2 must indicate the amount of New Jersey tax withheld and the "State" box must indicate that the tax withheld was New Jersey income tax. See sample W-2 on page 19. Enclose the state copy of each withholding statement (W-2, W-2G).

**Do not** include on Line 48 amounts withheld as New Jersey unemployment insurance/workforce development partnership fund/supplemental workforce

fund contributions (shown on the W-2 as UI/WF/SWF, if combined, or UI, WF, and SWF if stated separately), New Jersey disability insurance contributions (may be shown as DI), or New Jersey family leave insurance contributions (shown as FLI). These are **not** New Jersey income tax withholdings and may not be used as credits on Line 48.

See instructions for Lines 52, 53, and 54 for more information on excess unemployment insurance/workforce development partnership fund/supplemental workforce fund contributions, disability insurance contributions, and/or family leave insurance contributions.

Form 1099. Although most 1099 forms do not show state withholding, New Jersey income tax may have been withheld from income you received that was reported on Form 1099-R or 1099-MISC. Enter on Line 48 the total amount of New Jersey income tax withheld, if any, shown on those statements. Enclose the state copy of Form 1099-R or 1099-MISC with your return only if New Jersey income tax was withheld.

**Note:** Do not include tax paid on your behalf by partnership(s) on this line. Such payments may not be claimed by New Jersey residents as credits on Form NJ-1040 and will be disallowed.

#### Line 49 - Property Tax Credit

If you satisfied the eligibility requirements (see page 32) and you did not claim a property tax deduction on Line 38, you qualify for a property tax credit.

#### Do not complete Line 49 if:

- You claimed a property tax deduction on Line 38; or
- Your income on Line 28, Form NJ-1040 is \$20,000 or less (\$10,000 if filing status is single or married/CU partner, filing separate return).

Note: If you are 65 or older or blind or disabled, and you are not required to file Form NJ-1040 because your income on Line 28 is \$20,000 or less (\$10,000 if filing status is single or married/CU partner, filing separate return), and you satisfy the eligibility requirements, you qualify for a property tax credit in the amount of \$50 (\$25 if you and your spouse/civil union partner file separate returns but maintain the same principal residence). See "Seniors or Blind/Disabled Persons" on page 32 before completing Line 49.

# Line 50 - New Jersey Estimated Payments/Credit From 2013 Tax Return

Enter on Line 50 the total of:

- Estimated tax payments made for 2014 (See "Estimated Tax" on page 12)
- Credit applied from your 2013 tax return\*
- Amount, if any, paid to qualify for an extension of time to file

\*This is the amount of overpayment that you chose to carry forward on Line 58 of your 2013 NJ-1040 as a credit towards your income tax liability for 2014. If you received a refund check for 2013, do not enter the amount of that refund check on Line 50.

## **Payments Made Under Another Name or Social Security Number.** If you

changed your name because of marriage/civil union, divorce/dissolution, etc., and you made estimated tax payments using your former name, enclose a statement with your return explaining all the payments you and/or your spouse/civil union partner made for 2014 and the name(s) and social security number(s) under which you made payments.

If your spouse/civil union partner died during the year and any estimated payment(s) were made under the deceased spouse's/civil union partner's social security number and other payments were made under your social security number, you must enclose a statement with your return listing the social security

Line 50 - New Jersey Estimated Payments/Credit From 2013 Tax Return - continued

numbers and the amounts submitted under each social security number.

**Note:** Do not include tax paid on your behalf by partnership(s) on this line. Such payments may not be claimed by New Jersey residents as credits on Form NJ-1040 and will be disallowed.

## Line 51 - New Jersey Earned Income Tax Credit

The New Jersey earned income tax credit is a credit for certain taxpayers who work and have earned income. The credit reduces the amount of tax you owe and may also give you a refund, even if you have no tax liability to New Jersey.

Note: You must file a New Jersey resident income tax return to receive a New Jersey earned income tax credit, even if you are not required to file a return because your income is equal to or less than the filing threshold amount (see chart on page 5).

For tax year 2014, most residents who are eligible and file for a Federal earned income credit can also receive a New Jersey earned income tax credit in the amount equal to 20% of the Federal benefit.

Use Worksheet H above to calculate the amount of your New Jersey earned income tax credit for Line 51. If you asked the Internal Revenue Service to calculate your Federal earned income credit, fill in the first oval below Line 51. (Civil union couples should not fill in this oval even if one or both of you are eligible for a Federal credit and asked the IRS to calculate the amount. See the instructions below.) The IRS will provide information regarding Federal earned income credit

## Worksheet H Earned Income Tax Credit

recipients to the Division of Taxation in October 2015. Please allow at least 4–6 weeks for the Division to process the information and issue a check for your New Jersey earned income tax credit.

**Part-Year Residents.** If you were a New Jersey resident for only part of the taxable year, the amount of your New Jersey earned income tax credit must be prorated based on the number of months you were a New Jersey resident. For this calculation 15 days or more is a month. Use this prorated figure on Line 51.

The Division of Taxation audits returns to ensure compliance with the eligibility requirements for this credit. You may be asked to provide additional documentation to support your claim.

Civil Union Couples. If you are filing a joint return for New Jersey purposes, and either one or both of you are eligible and file for a Federal earned income credit, you might also be able to receive a New Jersey earned income tax credit. A civil union partner filing a separate return is not eligible for a New Jersey earned income tax credit.

If you file a joint Federal return, use Worksheet H above to calculate the amount of your New Jersey earned income tax credit.

If you did *not* file a joint Federal return, the only way to determine if you are eligible for a New Jersey credit is to prepare a Federal return as if you were married, filing jointly and calculate the amount of the Federal earned income credit, if any, you would have been eligible to receive on a joint Federal return. Once you have determined the amount of the Federal credit you would have received as joint filers, you must use that amount on Worksheet H to calculate your New Jersey credit. Be sure to fill in only the second oval below Line 51 indicating you are a civil union couple. You may be asked to provide documentation to substantiate your calculation of the Federal earned income credit you would have been eligible to receive if you had filed a joint Federal return.

## UI/WF/SWF; DI; FLI Credits (Lines 52–54)

You may take credit for excess unemployment insurance (UI)/workforce development partnership fund (WF)/supplemental workforce fund (SWF) contributions, disability insurance (DI) contributions, and/ or family leave insurance (FLI) contributions withheld by two or more employers. For 2014, the maximum employee UI/WF/SWF contribution was \$133.88, the maximum employee DI contribution was \$119.70, and the maximum employee FLI contribution was \$31.50. If you had two or more employers and you contributed

# WE DO! NJFAMELYCERE Affordable health coverage. Quality care. 1-800-701-0710 TTY:1-800-701-0720 NJ Department of Human Services

www.njfamilycare.org

UI/WF/SWF; DI; FLI Credits (Lines 52-54) - continued

more than the maximum amount(s), you must enclose a completed Form NJ-2450 with your return to claim the credit.

If any single employer withheld more than the maximum for either UI/WF/SWF (\$133.88), DI (\$119.70), or FLI (\$31.50) contributions, enter only the maximum amount for that category on Form NJ-2450. You must contact the employer who withheld contributions in excess of the legal maximum for a refund.

All information on Form NJ-2450 must be substantiated by W-2 statements or the claim will be denied. The amounts of UI/WF/SWF contributions, DI contributions, and FLI contributions withheld must be reported separately on all W-2 statements. The employer's New Jersey taxpayer identification number **or** approved private plan number must also be shown. See sample W-2 on page 19.

Be careful when completing Form NJ-2450 and check that your W-2 verifies the information you provide. If all New Jersey Department of Labor and Workforce Development requirements are not met, vour income tax credit must be denied. You must then refile your claim with the Department of Labor and Workforce Development using their Form UC-9A, "Employee's Claim for Refund of Excess Contributions." Once your income tax credit for excess UI/WF/SWF contributions, DI contributions, and/or FLI contributions has been denied, it can only be claimed through the Department of Labor and Workforce Development.

## Line 52 - Excess New Jersey UI/WF/SWF Withheld

Enter on Line 52 the excess unemployment insurance/workforce development partnership fund/supplemental workforce fund contributions withheld from Line 4 of Form NJ-2450. Enclose Form NJ-2450 with your return.

## Line 53 - Excess New Jersey Disability Insurance Withheld

Enter on Line 53 the excess disability insurance contributions withheld from

Line 5 of Form NJ-2450. Enclose Form NJ-2450 with your return.

# Line 54 - Excess New Jersey Family Leave Insurance Withheld

Enter on Line 54 the excess family leave insurance contributions withheld from Line 6 of Form NJ-2450. Enclose Form NJ-2450 with your return.

## Line 55 - Total Payments and Credits

Add Lines 48 through 54 and enter the result on Line 55.

# Amount You Owe or Overpayment (Lines 56 and 57)

Compare Lines 55 and 47.

- If Line 55 is less than Line 47, you have a balance due. Complete Line 56.
- If Line 55 is more than Line 47, you have an overpayment. Complete Line 57.

#### Line 56 - Amount You Owe

Subtract Line 55 (Total Payments/Credits) from Line 47 (Total Tax and Penalty) and enter the result on Line 56.

If you have a balance due, you may make a donation on Lines 59, 60, 61, 62, 63, and/or 64 by adding the amount of your donation to your payment.

Make your check or money order for the total amount payable to "State of New Jersey – TGI." Send your payment with the payment voucher in the same envelope with your return. Enter the amount of your payment in the boxes below the signature line on the front of the return.

You may also pay your 2014 New Jersey income taxes by electronic check (e-check) or credit card (Visa, American Express, MasterCard, or Discover). See "How to Pay" on page 10. Fill in the oval below Line 56 if you are paying by e-check or credit card. Do not send in the payment voucher if you pay your taxes by e-check or credit card, and do not enter

the amount of your payment on the front of the return.

Note: If the amount of tax you owe (Line 56) is more than \$400, you may want to increase your estimated payments or contact your employer for Form NJ-W4 to increase your withholdings to avoid future interest assessments.

#### Line 57 - Amount of Overpayment

Subtract Line 47 (Total Tax and Penalty) from Line 55 (Total Payments/Credits) and enter the result on Line 57.

## Line 58 - Credit to Your 2015 Tax

Enter on Line 58 the amount of your overpayment that you wish to credit to your 2015 tax liability.

## Contributions (Lines 59–64)

Whether you have an overpayment or a balance due, you may make a donation to any of the following funds:

- Endangered Wildlife Fund
- · Children's Trust Fund
- · Vietnam Veterans' Memorial Fund
- Breast Cancer Research Fund,
- U.S.S. New Jersey Educational Museum Fund.

You may also make a donation to one of the following funds on Line 64:

- Drug Abuse Education Fund (01), or
- Korean Veterans' Memorial Fund (02), or
- Organ and Tissue Donor Awareness Education Fund (03), or
- NJ-AIDS Services Fund (04), or
- Literacy Volunteers of America New Jersey Fund (05), or
- New Jersey Prostate Cancer Research Fund (06), or
- World Trade Center Scholarship Fund (07), or
- New Jersey Veterans Haven Support Fund (08), or
- Community Food Pantry Fund (09), or

continued

Contributions (Lines 59-64) - continued

- Cat and Dog Spay/Neuter Fund (10), or
- New Jersey Lung Cancer Research Fund (11), or
- Boys and Girls Clubs in New Jersey Fund (12), or
- NJ National Guard State Family Readiness Council Fund (13), or
- American Red Cross NJ Fund (14), or
- Girl Scouts Councils in New Jersey Fund (15).

For more information on the funds, see page 3.

Indicate the amount you want to contribute by checking the appropriate box(es) or entering any amount you want to contribute.

If you are making a donation on Line 64, also enter the code number (01, 02, 03, etc.) for the fund of your choice.

The amount you donate will reduce your refund or increase your balance due. Be sure to enter an amount when making a contribution.

If you are making a donation on Line 59, 60, 61, 62, 63, and/or 64, and you have a balance due, increase the amount of your payment by the amount you want to contribute. If you are paying your tax due by check or money order and including a donation, your check or money order must be made out to "State of New Jersey – TGI," not to the charity or charities you selected. Your donation will be deposited in the appropriate fund(s) when your return is processed.

## Line 65 - Total Deductions From Overpayment

Add any amounts on Lines 58, 59, 60, 61, 62, 63, and/or 64. Enter the result on Line 65

#### Line 66 - Refund

Subtract Line 65 from Line 57 (Overpayment). Enter the result on Line 66. This is the amount of your refund.

#### 2014 Schedules A and B

## Schedule A - Taxes Paid to Other Jurisdiction

Requirements. As a New Jersey resident, you may be eligible for a tax credit against your New Jersey income tax if you have income from sources outside New Jersey. To qualify, your income must be subject to **both** the New Jersey income tax and the income or wage tax imposed by another jurisdiction outside of New Jersey for the same year. For this purpose, "jurisdiction" means any state of the United States or political subdivision of such state, including the District of Columbia. Pennsylvania residents see page 42. No credit is permitted for taxes paid to the U.S. Government, Canada, Puerto Rico, or any foreign country or territory.

To receive the credit for taxes paid to another jurisdiction you must:

- Complete Schedule A in its entirety.
   You may be required to complete more than one Schedule A in certain situations. See below.
- 2. Enclose Schedule A(s) with your NJ-1040 income tax return.

**Completing More Than One Schedule A.** You must complete a separate Schedule A

for each jurisdiction for which you are claiming a credit. You must also complete a separate Schedule A for each tax imposed by a jurisdiction.

- Two or more jurisdictions (i.e., a state and political subdivision(s) therein) impose tax on the same income. For example, when both a state and a city within that state tax the same income, you may have to complete and enclose a separate Schedule A for each jurisdiction (see "Same Income Taxed by More Than One Jurisdiction" on page 41).
- Different jurisdictions impose tax on different income. For example, if you had wages from State A and a gain from the sale of property from State B, you must complete a separate Schedule A for each state.
- Same jurisdiction imposes more than one type of tax. For example, if you had wages and business income from a city that imposes both a wage tax and a different tax on business income, you must complete one Schedule A for the

wage tax and a separate Schedule A for the tax on business income.

Property Tax Deduction/Credit (Worksheet I). Schedule A provides taxpayers who are eligible for a property tax benefit with a method for calculating the credit for taxes paid to another jurisdiction both with and without the property tax deduction. If you are eligible to receive a property tax deduction/credit you must complete Schedule A for each jurisdiction for which you are claiming a credit for taxes paid. Then you must complete Worksheet I on page 43 to determine whether you receive a greater benefit from claiming the property tax deduction or taking the property tax credit.

If you are claiming a credit for taxes paid to another jurisdiction but you are not eligible for a property tax benefit (see page 32 for eligibility requirements), only complete Column B of Schedule A. Enter the amount from Line 9, Column B on Line 41, Form NJ-1040. Make no entry on Lines 38 or 49, Form NJ-1040.

#### Line 1 - Income Actually Taxed by Other Jurisdiction

Enter on Line 1 the amount of income you received during the year which was actually taxed by the other jurisdiction. Also enter the name of the taxing jurisdiction in the space provided. The amount on Line 1 must be the amount of income which was actually taxed by the other jurisdiction. This means the gross income after adjustments have been made by the other jurisdiction but before personal exemptions and standard and/or other itemized deductions are subtracted. Any income included on Line 1 of Schedule A must also be included on Line 2 since to be eligible for the credit, the income must be taxed by both New Jersey and the other jurisdiction.

Include on Line 1 only amounts properly taxable by the other jurisdiction. In general, this includes compensation for services performed; net profits from a business, trade, or profession carried on in the other jurisdiction; S corporation income allocated to the other jurisdiction; or income or gains from the ownership or sale of real or personal property in the other jurisdiction.

Amounts received as interest, dividends, gains on sale of securities, and other income from intangible personal property such as savings accounts, stocks, bonds, and other securities, cannot be included on Line 1 unless (1) the income was derived from a business, trade, or profession carried on in the other jurisdiction, or (2) you are required to and file a resident return with the other jurisdiction as well as with New Jersey and report the income on both returns.

#### Do **not** include on Line 1:

- Income which is not subject to New Jersey income tax (even though the item(s) may be subject to tax by the other jurisdiction, e.g., unemployment compensation).
- Income which has been excluded or deducted in arriving at the income actually taxed in the other jurisdiction. Items such as IRA and Keogh

**Note:** New Jersey does not require that a copy of the income tax return(s) filed with the other jurisdiction(s) be enclosed with Form NJ-1040. However, you should retain complete copies of any returns filed with other jurisdiction(s). If your return is audited, you will be asked to provide:

- a) A complete copy of the income tax return(s) filed with the other jurisdiction(s) if one was filed or required to be filed. If you filed electronically in the other jurisdiction, a copy of the Electronic Filing Income Tax Return along with schedules, worksheets, etc. which establish the nature and source of the income being taxed by the other jurisdiction must be submitted.
- b) If you participated in a composite return filed in another jurisdiction, you must submit a statement, on the filing entity's letterhead, that lists the jurisdiction, your share of the gross income taxed by the other jurisdiction, and your share of the tax paid.
- c) If no return is required to be filed with the other jurisdiction, you must submit the following as applicable:
  - W-2 which lists the wage taxes paid and the name of the taxing jurisdiction.
  - A statement from the business entity which filed a tax return based on income that
    lists your share of the gross income taxed by the other jurisdiction, the name of the
    tax, and your share of the tax paid.

contributions, employee business expenses, moving expenses, and alimony, if allowed as adjustments to income, would have been deducted from gross income.

- Income subject to tax by any foreign country, U.S. possession, or territory.
- If you are required to file a resident return in the other jurisdiction, any amount of S corporation income allocated to New Jersey.

Same Income Taxed by More Than One Jurisdiction. Income can only be reported once on Schedule A. When you pay tax to two jurisdictions on the same income, and the amount of income taxed by each jurisdiction is the same, complete only *one* Schedule A. When you pay tax to two jurisdictions on the same income and the amount of income taxed by each jurisdiction differs, you may be eligible to claim two credits. The first credit is based on the amount of income taxed by both jurisdictions, and the second credit is based only on the difference between the amounts taxed by the two jurisdictions.

For example, New Jersey taxed \$150,000 in business income of a business in city Y located in state Z. Both city Y and state Z taxed the business income. If state Z imposed \$8,200 tax on \$120,000 of income, and city Y imposed \$5,600 tax on \$140,000 of income, complete two Schedule As. Line 1. Schedule A of the first credit calculation will be \$120,000 (the amount of income taxed by both city Y and state Z). To determine the credit available on the \$120,000 which was jointly taxed, add together and enter in Box 9a, Line 9 the taxes paid to state Z (\$8,200) and the portion of the city Y tax on \$120,000 (\$4,800). (Do not use \$5,600 for the amount of city Y tax, since that is the tax paid on \$140,000 of income.) Compare the allowable credit calculated on Line 8. Schedule A to the amount in Box 9a (\$13,000). The credit allowed is the lesser of Line 8 or Box 9a. For the second Schedule A the amount on Line 1 is \$20,000. This is the difference between the amount taxed by both city Y and state Z (\$120,000) on which a credit has already been calculated, and the amount taxed by city Y (\$140,000).

Note: When calculating the credit for income taxed by more than one jurisdiction and the actual tax paid to the other jurisdiction is less than the allowable credit, enter on Line 9, Box 9a of each Schedule A only the tax paid on the amount of income entered on Line 1. In the example on page 41, Line 9, Box 9a of the second Schedule A would show \$800, the tax paid to city Y on \$20,000 of income, not \$5,600, the tax paid on \$140,000 of income.

**Income From New York.** New Jersey residents working in or earning taxable income from New York are often taxed on an amount less than their actual income earned in New York due to the many allowable New York income tax adjustments. New York determines the rate (% of tax) that will be imposed by including all the income earned as if the taxpayer was a resident. New York then computes the percentage of the New York source income by dividing the New York State income by the Federal income (worldwide income). The percentage is then multiplied by the total calculated tax liability, as if a resident, to determine the actual tax liability of the nonresident. When claiming credit for taxes paid to New York, Line 1, Schedule A of the NJ-1040 should reflect the "New York State Amount" actually taxed by New York from the New York IT-203. Certain adjustments may be necessary to determine the income actually taxed by New York State.

For New Jersey residents subject to the New York State income tax on lump-sum distributions, separate Schedule A calculations for taxes paid to New York State on first the ordinary income and second on taxes paid to New York State on the lump-sum distribution should be made to arrive at the total credit for taxes paid. Both Schedule As must be enclosed with your return.

Income From Pennsylvania. As a result of the Reciprocal Personal Income Tax Agreement between the Commonwealth of Pennsylvania and the State of New Jersey, compensation paid to New Jersey residents employed in Pennsylvania is not subject to the Pennsylvania income tax. Compensation means salaries, wages,

tips, fees, commissions, bonuses, and other remuneration received for services rendered as an employee.

You may **not** claim a credit on Schedule A for taxes paid to Pennsylvania on compensation earned in Pennsylvania because these earnings are not subject to tax in Pennsylvania. If Pennsylvania income tax was withheld from your wages, you must file a Pennsylvania return to obtain a refund. To stop the withholding of Pennsylvania income tax, complete a Pennsylvania Employee's Nonwithholding Application Certificate (Pennsylvania Form REV-419) and give it to your employer. You may obtain Form REV-419 from the Pennsylvania Department of Revenue (www.revenue.state.pa.us/).

The Reciprocal Agreement covers compensation only. If you are self-employed or receive other income (for example, gain from sale of property) which is taxable in both states, you may claim a credit for taxes paid to Pennsylvania on that income by completing Schedule A.

## Income From Philadelphia or Other Pennsylvania Municipalities. The

Reciprocal Agreement between Pennsylvania and New Jersey (see "Income From Pennsylvania" above) does not apply to the wage or income tax imposed and collected by the City of Philadelphia or any other municipality in Pennsylvania. Therefore, income subject to both New Jersey income tax and any municipal wage or income tax may be included on Line 1. Schedule A.

The amount of income taxable to Philadelphia is sometimes different than the New Jersey State wages figure on the W-2 statement. To determine the proper amount of income to enter on Line 1 of Schedule A of the NJ-1040, you must divide the wage tax deducted from your pay by the Philadelphia tax rate as follows:

Philadelphia Wage Tax Paid Philadelphia Wage Tax Rate = Line 1, Sched. A

Do not report at Line 1 an amount that is more than the amount reported at Line 14, NJ-1040 as Philadelphia wages.

Information about the Philadelphia wage tax rate is available on the Philadelphia Revenue Department's website at www.phila.gov/revenue/.

Sole Proprietorship or Partnership Income From Philadelphia. If you are a sole proprietor or partner in a partnership whose income is subject to Pennsylvania income tax and Philadelphia Business Privilege Tax and Net Profits Tax, you must consider the taxes paid (based on income) to all jurisdictions when calculating the credit. The Philadelphia Business Privilege Tax imposes two taxes, one based on income and one based on gross receipts. Only the tax imposed based on income qualifies for the credit calculation.

S Corporation Income. If you paid income taxes or wage taxes to another jurisdiction on your S corporation income and that income is also taxed in New Jersey for the same tax year, you may be eligible for a credit. No credit is allowed, however, for tax imposed by another jurisdiction on S corporation income which is allocated to New Jersey. Nor is a credit allowed for the amount of any taxes paid or accrued on or measured by profits or income imposed on or paid on behalf of a person other than you, whether or not you may be held liable for the tax. In addition, you may not claim a credit against New Jersey tax attributable to distributions. Distributions that are taxable to you as dividends or gains from disposition of property are intangible income and not subject to tax in the other jurisdiction.

#### Line 2 - Income Subject to Tax by New Jersey

Enter on Line 2 the amount of income reported on Line 28, Form NJ-1040 (New Jersey Gross Income).

## Line 3 - Maximum Allowable Credit Percentage

Divide Line 2 into Line 1 and enter the percentage on Line 3. Carry your results to seven (7) decimal places, rounding up if the seventh place is 5 or more (i.e., .2412378 becomes 24.1238%). Since Line 1 can never be more than Line 2, the result will be 100% or less.

			Worksheet I Which Property Tax Benet	fit to	Use			
					COLUMN A		COLUMN B	
1.		ts from Line 7, Schedu	ıle A, Columns	1.		1.		
2.	Schedule A, Colur Schedule A, enter	mns A and B here. If you the total of all Line 9	on. Enter amounts from Line 9, ou completed more than one amounts (Columns A and B) in the	2.		2.		
3.	Balance of Tax Du	ue. Subtract line 2 fron	n line 1 in each column	3.		3.		
4.	,	olumn A from line 3, co	olumn B and enter			4.		
5.	Is the line 4 amouresidence)?	unt \$50 or more (\$25	if you and your spouse/civil union partn	er file	separate returns bi	ut maintai	in the same princip	pal
	Yes. You	receive a greater tax b	enefit by taking the Property Tax Deduction	n. Mak	e the following entr	ies on Fori	m NJ-1040.	
		Form NJ-1040	Enter amount from:					
		Line 38	Line 5, Column A, Schedule A					
		Line 39	Line 6, Column A, Schedule A					
		Line 40	Line 7, Column A, Schedule A					
		Line 41	Line 2, Column A, Worksheet I					
		Line 49	Make no entry					
			enefit from the Property Tax Credit. ( <b>Part</b> -e following entries on Form NJ-1040.	year ro	esidents, see instruc	tions on pa	age 6 before	
		Form NJ-1040	Enter amount from:					
		Line 38	Make no entry					
		Line 39	Line 6, Column B, Schedule A					
		Line 40	Line 7, Column B, Schedule A					
		Line 41	Line 2, Column B, Worksheet I					
		Line 49	\$50 (\$25 if you and your spouse/ci principal residence). <b>Part-year res</b>				but maintain the sa	ame

If you are not eligible to claim a property tax deduction or credit, only complete Column B to determine your credit for taxes paid to other jurisdictions. Total the amounts from Line 9, Column B of all Schedule As completed and enter that amount on Line 41, Form NJ-1040. Make no entry on Lines 38 or 49, Form NJ-1040.

#### Line 4 - Taxable Income

For each column, enter on Line 4 the amount of your taxable income from Line 36, Form NJ-1040.

## Line 5 - Property Tax and Deduction

If you were a qualified homeowner or tenant during the tax year, you may be eligible for a property tax deduction **or** property tax credit. See instructions on page 32 to determine if you qualify. If you qualify, complete Line 5 as follows:

(Keep for your records)

**Box 5a.** Enter in Box 5a your property taxes (or 18% of rent) due and paid during 2014 on your qualified residence from line 1 of Worksheet F. See page 34.

Column A (Line 5). Enter on Line 5 in Column A, your property tax deduction amount from line 2 of Worksheet F. See page 34.

## Line 6 - New Jersey Taxable Income

For each column, subtract Line 5 from Line 4 and enter the result on Line 6.

#### Line 7 - Tax on Line 6 Amount

For each column, enter on Line 7 the amount of tax due on the income entered on Line 6. Use the Tax Table on page 52

or the Tax Rate Schedules on page 61 to calculate the amount of tax due.

If you are not eligible for a property tax benefit, and you are completing only Column B of Schedule A, the amount on Line 7, Column B should be the same as the amount you entered on Line 40, Form NJ-1040.

#### Line 8 - Allowable Credit

For each column, multiply the amount on Line 7 by the percentage on Line 3 and enter the result on Line 8.

## Line 9 - Credit for Taxes Paid to Other Jurisdiction

Enter in Box 9a the total amount of income or wage tax paid to the other jurisdiction(s) on the amount of income shown on Line 1. Enter the total tax liability to the other jurisdiction from the

other jurisdiction's tax return. If the other jurisdiction does not require the filing of a tax return, Box 9a of Schedule A may be the taxes withheld for the jurisdiction.

If you adjusted the income on Line 1 of this Schedule A because you had income taxed by more than one jurisdiction, enter only the tax paid on the adjusted amount shown on this Schedule (see example on page 41).

For each column, enter on Line 9 the lesser of Line 8, Allowable Credit, or the amount in Box 9a, amount of income or wage tax paid to the other jurisdiction(s) on the income shown on Line 1, Schedule A.

If you are eligible for a property tax deduction or credit, complete Worksheet I on page 43. Part-year residents see instructions on page 6.

If you are not eligible for a property tax deduction or credit, enter the amount from Line 9, Column B, Schedule A on Line 41, Form NJ-1040 and leave Line 38 and Line 49 blank. If you completed more than one Schedule A, total the amounts from Line 9, Column B of all Schedule As and enter on Line 41.

For more information on claiming a credit for taxes paid to another jurisdiction, refer to Tax Topic Bulletins GIT-3W, Credit for Taxes Paid to Other Jurisdictions (Wage Income), and GIT-3B, Credit for Taxes Paid to Other Jurisdictions (Business/Nonwage Income).

## Schedule B - Disposition of Property

Your portion of the gain or loss derived from the disposition of property owned by a sole proprietorship, partnership, an estate or trust or, in general, an S corporation is reportable as net profits from business on Line 17, distributive share of partnership income on Line 20, income from estates and trusts on Line 25, or net pro rata share of S corporation income on Line 21. For information regarding grantor trusts, see the reporting instructions for Line 25 on page 24.

Use Schedule B to report all other capital gains and income from the sale or exchange of any property. In arriving at your gain, you may deduct expenses of the sale and your basis in the property. The basis to be used for computing gain or loss is the cost or adjusted basis determined for Federal income tax purposes.

New Jersey income tax law has uncoupled from certain changes in Federal depreciation and expense deduction limits. A New Jersey depreciation adjustment may be required for assets placed in service on or after January 1, 2004. Complete the Gross Income Tax Depreciation Adjustment Worksheet GIT-DEP to calculate the adjustment.

The New Jersey allowable IRC Section 199 deduction must be calculated on Form 501-GIT, Domestic Production Activities Deduction. The result should be taken into consideration in calculating the gain or loss on disposition of applicable property.

If you had an interest in a partnership, a sole proprietorship, or an S corporation which sold or disposed of virtually all of its assets in conjunction with the

all of its assets in conjunction with the *complete liquidation* of the entity, then your portion of the gain or loss from the entity's sale or disposition of its assets must be reported as net gains or income from the disposition of property.

If you sold an interest in a partnership, a sole proprietorship, or rental property, you may be required to use a New Jersey adjusted basis. If you sold shares in an S corporation, you **must** use your New Jersey adjusted basis. The gain or loss from your sale or liquidation of a sole proprietorship, a partnership interest, or shares of S corporation stock must be reported as net gains or income from disposition of property on Schedule B.

For information on calculating your New Jersey adjusted basis and your New Jersey reportable gain or loss, refer to rules N.J.A.C. 18:35-1(c)5 (trade or business property), 18:35-1.3(d)2 (partnerships), or 18:35-1.5(k) (S corporations) and Tax Topic Bulletin GIT-9P, *Income From* 

Partnerships, or GIT-9S, Income From S Corporations.

All gains derived from installment sales must be reported in the same year as reported for Federal income tax purposes. If the New Jersey basis differs from the Federal basis, a New Jersey installment sale calculation must be made and the New Jersey gain must be reported.

If the spaces provided are not sufficient, enclose a statement with the return listing any additional transactions along with Schedule B.

Sale of a Principal Residence. If you sell your principal residence, you may qualify to exclude up to \$250,000 (\$500,000 for certain married/civil union couples filing a joint return) of any gain from your income. Capital gain is computed in the same manner as for Federal income tax purposes. Any amount that is taxable for Federal purposes is taxable for New Jersey purposes.

You can claim the exclusion if, during the 5-year period ending on the date of the sale, you have:

- 1. Owned the home for at least 2 years (the ownership test); **and**
- 2. Lived in the home as your principal residence for at least 2 years (the use test).

**NOTE:** If you owned and used the property as your principal residence for less than 2 years, and you qualify for a reduced exclusion for Federal purposes, you may claim a reduced exclusion for New Jersey purposes.

You can exclude up to \$250,000 (\$500,000 for certain married/civil union couples filing a joint return) of gain from the sale of your principal residence if **both 1 and 2** below apply.

- Neither you nor your spouse/civil union partner if filing a joint return is excluding gain from the sale of another home.
- 2. You or your spouse/civil union partner if filing a joint return owned and lived

in the home for periods adding up to at least 2 years within the 5-year period ending on the date of sale.

If you are a married/civil union couple, filing a joint return, **both** you and your spouse/civil union partner must meet the use test to qualify for the \$500,000 exclusion.

If only one spouse/civil union partner meets the ownership and use tests, the qualified spouse/civil union partner can exclude up to \$250,000 of the gain when filing either a joint return or a married/CU partner, filing separate return.

You cannot exclude the gain on the sale of your principal residence if, during the 2-year period ending on the date of the sale, you sold another home at a gain and excluded all or part of that gain. If you cannot exclude the gain, you must include it in your income and complete Schedule B. However, you can claim a reduced exclusion if you sold the home due to a change in health or place of employment and you qualify for a reduced exclusion for Federal purposes.

#### **Line 1 - List of Transactions**

List at Line 1, Schedule B any New Jersey taxable transaction(s) as reported on your Federal Schedule D, indicating the gain or loss for each transaction in Column f. In listing the gain or loss on disposition of rental property, the New Jersey adjustment from the Gross Income Tax Depreciation Adjustment Worksheet GIT-DEP, Part 1, line 6 must be taken into consideration. Be sure to retain the completed worksheet for your records.

Do not include gains or losses from the sale of exempt obligations. For more information on tax-exempt obligations, see Tax Topic Bulletin GIT-5, *Exempt Obligations*.

The Gross Income Tax Act does not distinguish between active and passive losses, nor does it authorize carryback or carryforward of such losses when reporting income on Form NJ-1040. You may deduct Federal passive losses in full in the year incurred against any gain within the **same category** of income, but only in the year that it occurred.

## Line 2 - Capital Gains Distributions

Enter on Line 2 the total amount of all capital gains distributions from your Form 1099-DIV(s) or similar statement(s). Do not include capital gains from a "New Jersey Qualified Investment Fund" which are attributable to qualified exempt obligations or gains from mutual funds to the extent attributable to Federal obligations. For more information on "New Jersey Qualified Investment Funds," see page 20.

#### Line 3 - Other Net Gains

Enter on Line 3 the total amount of net gains or income less net losses from disposition of property not included on Lines 1 or 2 of Schedule B.

#### Line 4 - Net Gains

Enter on Line 4 the total of the amounts listed on Line 1, Column f and Lines 2 and 3, netting gains with losses. Enter this amount on Line 18, Form NJ-1040. If the netted amount is a loss, enter zero here and make no entry on Line 18, Form NJ-1040.

#### 2014 Schedule NJ-BUS-1

#### Schedule NJ-BUS-1 Business Income Summary Schedule

## Part I - Net Profits From Business

Use Part I to report the net profits or loss from every business, trade, or profession in which you were engaged. If the spaces provided are not sufficient, enclose a statement with the return listing any additional businesses and the related profit or loss along with Schedule NJ-BUS-1.

To determine your New Jersey profit or loss, first complete a Federal Schedule C (or Schedule C-EZ or F) for each business. Use the same accounting method (cash or accrual) that you used for Federal income tax purposes.

To comply with New Jersey income tax law you must make the following adjustments to your Federal Schedule C (or C-EZ or F):

- 1. Add any amount you deducted for taxes based on income.
- Subtract interest you reported on Federal Schedule C (or C-EZ or F) which is exempt for New Jersey purposes but taxable for Federal purposes.
- 3. Add interest not reported on Federal Schedule C (or C-EZ or F) from states or political subdivisions outside of New Jersey which is exempt for Federal purposes.
- 4. Deduct the remaining 50% of meal and entertainment expenses (that were disallowed on the Federal return).

- 5. Deduct your qualified contributions to a self-employed 401(k) plan. Contributions to a plan in excess of the Federal limits, which are not an allowable deduction for Federal tax purposes, are also not deductible for New Jersey purposes.
- 6. Add interest and dividends derived in the conduct of a trade or business.
- Add or subtract income or losses derived in the conduct of a trade or business from rentals, royalties, patents, or copyrights.
- 8. Add or subtract gains or losses from the sale, exchange, or other disposition of the trade or business's property.
- 9. Add or subtract the net adjustment from the Gross Income Tax Depreciation Adjustment Worksheet GIT-DEP, Part 1, line 7. Be sure to

Schedule NJ-BUS-1 - continued

- retain the completed worksheet for your records.
- Subtract the New Jersey allowable IRC Section 199 deduction, which must be calculated on Form 501-GIT, Domestic Production Activities Deduction.

Sole proprietors engaged in providing "primary care" medical and/or dental services at a qualified practice located in or within five miles of a designated Health Enterprise Zone (HEZ) may qualify for a deduction on Line 33. For information on eligibility requirements and how to calculate the HEZ deduction, see Division Technical Bulletin TB-56.

Anyone engaged in a business, trade, profession, or occupation in New Jersey must register with the State for tax purposes by filing a Business Registration Application, Form NJ-REG. Form NJ-REG may be filed online through the Division of Revenue and Enterprise Services' NJ Business Gateway Services at: www.state.nj.us/treasury/revenue/.

#### Lines 1-3

**Business Name.** Enter the name of each business as listed on Federal Schedule C (or C-EZ or F).

**Social Security Number/Federal EIN.** Enter the social security number or Federal employer identification number of each business.

**Profit or (Loss).** Enter the profit or (loss) for each business as adjusted for New Jersey purposes.

#### Line 4

Add the amounts in the "Profit or (Loss)" column and enter the total on Line 4, netting profits with losses. Enter this amount on Line 17, Form NJ-1040. If the netted amount is a loss, make no entry on Line 17.

## Part II - Distributive Share of Partnership Income

Use Part II to report your share of income or loss derived from partnership(s),

whether or not the income was actually distributed. If the spaces provided are not sufficient, enclose a statement with the return listing any additional partnerships and the related income or loss along with Schedule NJ-BUS-1.

For detailed information regarding reporting partnership income or loss, including adjustments to the amount reported in Part II, see Tax Topic Bulletin GIT-9P, *Income From Partnerships*.

#### Lines 1-3

**Partnership Name.** Enter the name of each partnership as listed on Schedule NJK-1 (or Federal Schedule K-1).

**Federal EIN.** Enter the Federal employer identification number of each partnership.

#### Share of Partnership Income or (Loss).

Enter your share of income or (loss) as reported to you by each partnership on Schedule NJK-1. The appropriate amount to enter appears on the schedule in column A of the line labeled "Distributive Share of Partnership Income."

If you did not receive a Schedule NJK-1, you must enclose a copy of the Federal Schedule K-1 and complete Reconciliation Worksheet A contained in Tax Topic Bulletin GIT-9P, *Income From Partnerships*. Be sure to retain the completed worksheet for your records.

#### Line 4

Add the amounts in the "Share of Partnership Income or (Loss)" column and enter the total on Line 4, netting income with losses. Enter this amount on Line 20, Form NJ-1040. If the netted amount is a loss, make no entry on Line 20.

## Part III - Net Pro Rata Share of S Corporation Income

Use Part III to report the amount of your net pro rata share of S corporation income or loss, whether or not the income was actually distributed. If the spaces provided are not sufficient, enclose a statement with the return listing any additional S corporations and the related income or loss along with Schedule NJ-BUS-1.

For detailed information regarding the reporting of S corporation income, see Tax Topic Bulletin GIT-9S, *Income From S Corporations*.

#### Lines 1-3

**S Corporation Name.** Enter the name of each S corporation as listed on Schedule NJ-K-1 (or Federal Schedule K-1).

**Federal EIN.** Enter the Federal employer identification number of each S corporation.

**Pro Rata Share of S Corporation Income or (Loss).** Enter your share of each S corporation's income or (loss) as reported to you by the S corporation(s) on Schedule NJ-K-1.

If you did not receive a Schedule NJ-K-1, you must enclose a copy of the Federal Schedule K-1 and complete Reconciliation Worksheet B contained in Tax Topic Bulletin GIT-9S, *Income From S Corporations*. Be sure to retain the completed worksheet for your records.

#### Line 4

Add the amounts in the "Pro Rata Share of S Corporation Income or (Loss)" column and enter the total on Line 4, netting income with losses. Enter this amount on Line 21, Form NJ-1040. If the netted amount is a loss, make no entry on Line 21.

# Part IV - Net Gains or Income From Rents, Royalties, Patents, and Copyrights

Your portion of net gains or losses derived from rents, royalties, patents, and copyrights from property owned by a sole proprietorship, partnership, an estate or trust or, in general, an S corporation is reportable as net profits from business in Part I, distributive share of partnership income in Part II, net pro rata share of S corporation income in Part III, or income from estates and trusts on Line 25, Form NJ-1040. For information regarding grantor trusts see the reporting instructions for Line 25 on page 24.

Schedule NJ-BUS-1 - continued

Use Part IV to report all other net gains or income less net losses from rents, royalties, patents, and copyrights. If the spaces provided are not sufficient, enclose a statement with the return listing any additional property and income or loss along with Schedule NJ-BUS-1.

New Jersey income tax law has uncoupled from certain changes in Federal depreciation and expense deduction limits. A New Jersey depreciation adjustment may be required for assets placed in service on or after January 1, 2004. Complete the Gross Income Tax Depreciation Adjustment Worksheet GIT-DEP to calculate the adjustment.

The New Jersey allowable IRC Section 199 deduction must be calculated on Form 501-GIT, Domestic Production Activities Deduction. The result should be taken into consideration in calculating the net gain, income, or loss resulting from the rental of applicable property.

The Gross Income Tax Act does not distinguish between active and passive losses, nor does it authorize carryback or carryforward of such losses when reporting income on Form NJ-1040. Thus, you may deduct Federal passive losses in full in the year incurred against any gain within the **same category** of income.

#### Lines 1-3

**Source of Income or Loss.** Enter the property name or description. If the property is rental real estate, enter the physical address of the property.

**Social Security Number/Federal EIN.** Enter the social security number or Federal employer identification number for each income source.

**Type.** Enter the number that corresponds with the type of property. For example, if you received royalty income, enter "2."

Income or (Loss). Enter the gain or (loss) for each type of property. For rentals, in listing the income or loss for each rental property as determined on your Federal Schedule E, the New Jersey adjustments from the Gross Income Tax Depreciation Adjustment Worksheet GIT-DEP, Part 1, lines 4 and 5 must be taken into consideration. Be sure to retain the completed worksheet for your records.

#### Line 4

Add the amounts in the "Income or (Loss)" column and enter the total on Line 4, netting gains with losses. Enter this amount on Line 22, Form NJ-1040. **If the netted amount is a loss,** make no entry on Line 22.

#### **Assembling Your Return**

Be sure to check the following before mailing your completed return:

- Check your math.
- Sign and date your return (or property tax credit application). Both spouses/civil union partners must sign a joint return.
- Enclose all supporting documents and schedules with the return including:
  - W-2s
  - 1099-Rs and 1099-MISCs that indicate NJ withholdings
  - If applicable, New Jersey Form(s): Schedules A, B, NJ-BUS-1 and NJ-BUS-2, NJ-630, NJ-1040-O, NJ-2210, NJ-2440, NJ-2450, GIT-317, Schedule NJK-1 (or copy of Federal Schedule K-1, Form 1065), Schedule NJ-K-1 (or copy of Federal Schedule K-1, Form 1120S), Schedule NJK-1, Form NJ-1041 (or copy of Federal Schedule K-1, Form 1041)
  - Proof of age and/or disability the first time you claim the exemption(s) on your return or property tax credit application
  - Copy of your New Jersey Certificate of Domestic Partnership the first time you claim the exemption on your return or property tax credit application
  - If applicable, death certificate of a deceased taxpayer
  - Copy of Federal tax return to document income equal to or less than the filing threshold amount for the entire year for a part-year resident
  - If applicable, copy of Federal Form(s):

Schedule B for interest over \$1,500

Schedule C, C-EZ, or F for business income

Form 2106 for employee business expenses

Form 3903 for moving expenses

Form 4868 for filing under a Federal extension Form 8283 for Qualified Conservation Contributions Form 8853 for Archer MSA contributions

- Balance due. Complete the Payment Voucher, Form NJ-1040-V, and return it with your payment if paying by check or money order. Write your social security number on your check or money order. If you pay your taxes by check or money order, enter the amount of your payment in the boxes below the signature line on the front of the return. If paying by e-check or credit card, do not include the payment voucher, and do not enter the amount of your payment on the front of the return.
- Use the return envelope to mail Form NJ-1040 or NJ-1040-H with related enclosures, payment voucher, and check or money order. Send only one return or property tax credit application per envelope. On the flap of the envelope you will find two address labels. Choose the label that applies.
- Keep a copy of your return and all supporting documents or schedules.

#### Use of Form NJ-1040-H

If you were either a homeowner or a tenant and you meet the eligibility requirements for a property tax credit (see page 32), you qualify for a credit in the amount of \$50 (\$25 if you and your spouse/civil union partner file separate returns but maintain the same principal residence).

## USE Form NJ-1040-H to apply for the credit only if you:

- Were 65 or older, blind, or disabled on the last day of the tax year, and
- Have not filed and will not file a 2014 New Jersey resident income tax return (Form NJ-1040), and
- Had New Jersey gross income for 2014 of \$20,000 or less (\$10,000 or less if filing status is single or married/ CU partner, filing separate return), and
- Did **not** own your principal residence in New Jersey on October 1, 2014.

#### DO NOT USE Form NJ-1040-H if you:

- Have filed or will file a New Jersey resident income tax return (Form NJ-1040), or
- Owned your principal residence in New Jersey on October 1, 2014, or
- Were under age 65 and not blind or disabled on the last day of the 2014 tax year, or
- Had New Jersey gross income for 2014 of more than \$20,000 (more than \$10,000 if filing status is single or married/CU partner, filing separate return).

#### Homeowner on October 1, 2014.

Form NJ-1040-H is not a Homestead Benefit Application. If you were a homeowner on October 1, 2014, and meet the eligibility requirements, your property tax credit will automatically be included with your homestead benefit, provided you file the homestead benefit application.

#### When to File

Residents have until April 15, 2015, to file Form NJ-1040-H for 2014.

#### **Identification Section**

#### Name and Address

Place the peel-off label from the front of this booklet in the name and address section at the top of the application. **Do not use the label if any of the information is incorrect.** If your label contains inaccurate information or you do not have a label, print or type your name (last name first), complete address, and zip code in the spaces provided. Also include your spouse's/civil union partner's name if filing jointly.

Fill in the "Change of Address" oval if your address has changed since you last filed a New Jersey return or if any of the address information on your label is incorrect.

#### **Social Security Number**

Your social security number(s) is not printed on your name and address label. You must enter your social security number(s) in the space provided on the application, one digit in each box. If your filing status is married/CU couple, filing joint return, remember to report both filers' numbers in the order in which the names are listed on the application.

If you (or your spouse/civil union partner) do not have a social security number, see "Social Security Number" on page 14 for more information.

#### County/Municipality Code

Enter your four-digit county/municipality code, one digit in each box, from the table on page 50. This code identifies the county and municipality of your current residence. The county and municipality codes in these instructions are for Division of Taxation purposes only.

If the local name of the place where you live is not listed, go to www.state.nj.us/infobank/locality.htm for a listing of local

names in the State and the county and municipality in which they are located.

#### Filing Status (Lines 1–5)

You must use the same filing status on your property tax credit application as you would have used if you had filed a New Jersey income tax return (Form NJ-1040). Indicate the appropriate filing status. Fill in only **one** oval. For more information on determining your filing status, see "Filing Status" on page 14.

#### NJ Residency Status (Line 6)

If you were a New Jersey resident for only part of the taxable year, list the month, day, and year your residency began and the month, day, and year it ended. List all months as two-digit numbers using 01 for January, 02 for February, 03 for March, etc. Enter the correct number for the beginning and ending months directly in the boxes containing the letter "M," one digit in each box.

List the days of the months as two-digit numbers beginning with 01 for the first day of the month and ending with 31 for the last day of the month. Enter the correct number for the beginning and ending dates directly in the boxes containing the letter "D," one digit in each box.

Calendar year filers should enter the number 14 for the year directly in the boxes containing the letter "Y," one digit in each box. Fiscal year filers should enter the appropriate year in the "Y" boxes.

#### **Application Section**

## Age 65 or Older, Blind, or Disabled (Lines 7a and 7b)

Line 7a — Age 65 or Older. Indicate whether you were 65 or older on the last day of the 2014 tax year. Fill in the appropriate oval to the right of "Yourself." If your filing status is married/CU couple, filing joint return, fill in the appropriate oval to the right of "Spouse/CU partner."

**Proof of Age.** The first time you (or your spouse/civil union partner) file a property tax credit application and indicate that you (or your spouse/civil union partner)

Application Section - continued

are 65 or older you must enclose proof of age such as a copy of a birth certificate, driver's license, or church records.

Line 7b — Blind or Disabled. Indicate whether you were eligible to claim a personal exemption as a blind or disabled taxpayer on the last day of the 2014 tax year. Fill in the appropriate oval to the right of "Yourself." If your filing status is married/CU couple, filing joint return, fill in the appropriate oval to the right of "Spouse/CU partner."

Proof of Disability. Disabled means total and permanent inability to engage in any substantial gainful activity because of any physical or mental impairment, including blindness. The first time you (or your spouse/civil union partner) file a property tax credit application and indicate that you (or your spouse/civil union partner) are blind or disabled you must enclose a copy of the doctor's certificate or other medical records evidencing legal blindness or total and permanent disability. This information need not be submitted each year provided there is no change in your condition.

Fill in the "Yes" ovals only if you or your spouse/civil union partner meet the qualifications; they do not apply to your dependents or domestic partner.

If you answer "No" to the questions at Line 7a and Line 7b for both yourself and your spouse/CU partner, do not file Form NJ-1040-H. If you were under age 65 and not blind or disabled on December 31, 2014, and you had New Jersey gross income for the entire year that was more than the filing threshold amount for your filing status (see chart on page 5), you must file Form NJ-1040 to claim either a property tax deduction or credit. If your New Jersey gross income was equal to or less than the filing threshold amount, you are not eligible for a property tax credit.

#### Homeowner on October 1, 2014 (Line 8)

If you owned and occupied a home in New Jersey that was your principal residence on October 1, 2014, and property taxes were paid on that dwelling, fill in "Yes." If you answer "Yes" here, do not file Form NJ-1040-H. If you are eligible and file for a 2014 homestead benefit, your property tax credit will automatically be included with your homestead benefit. Information about the 2014 homestead benefit will be posted on the Division's website (www.state.nj.us/ treasury/taxation/) as it becomes available. Or you can call 1-888-238-1233.

#### **Homeowner or Tenant During** 2014 (Line 9)

Indicate whether at any time during 2014 you either owned or rented a dwelling in New Jersey that you occupied as your principal residence on which property taxes or rent were paid. Fill in only one oval to indicate whether during 2014 you were a homeowner, a tenant, both a homeowner and a tenant, or neither a homeowner nor a tenant. If you were a homeowner or a tenant (or both), you may be asked to provide proof of property taxes or rent paid on your principal residence at a later time.

If you answer "Neither" here, you are not eligible for a property tax credit. Do not file Form NJ-1040-H.

#### Line 10 - Gross Income

Enter on Line 10 the same income as you would have reported on Line 28 of your 2014 New Jersey income tax return (Form NJ-1040) if you had filed the return. Part-year residents must enter their income from all sources for the entire year.

Note: Social Security and Railroad Retirement benefits are exempt from New Jersey income tax and should not be reported as income on Line 10.

Do not complete Form NJ-1040-H if the amount on Line 10 is more than the filing threshold amount (see chart on page 5). You must file a New Jersey income tax return and claim either a property tax deduction or a property tax credit on Form NJ-1040.

#### **Signatures**

Sign and date your property tax credit application in ink. Both husband and wife/ civil union partners must sign a joint application. The signature(s) on the form you file must be original; photocopied signatures are not acceptable. An application without the proper signatures cannot be processed and will be returned to you. This may result in a delay in payment of your property tax credit.

**TAX TIP** Fill in the oval below the signature line and enclose a copy of the decedent's

death certificate only if you want the check to be issued to the decedent's surviving spouse/civil union partner or estate. See page 11.

For information about authorizing the Division of Taxation to discuss your return and enclosures with your paid preparer, see "Preparer Authorization" on page 13.

#### Where to Send Your **Application**

Use the return envelope to file Form NJ-1040-H. Send only one application per envelope. Use the return address label located on the flap of the envelope addressed to:

STATE OF NEW JERSEY DIVISION OF TAXATION REVENUE PROCESSING CENTER - REFUNDS PO Box 555 Trenton NJ 08647-0555

#### 2014 NJ-1040 County/Municipality Codes

Enter the appropriate four-digit number in the boxes below the social security number boxes on Form NJ-1040 and Form NJ-1040-H. These codes are for Division of Taxation purposes only. If the place where you live is not listed, see instructions on page 14.

				isted, see instructions on page			
Municipality	Code	Municipality	Code	Municipality	Code	Municipality	Code
ATLANTIC COUNTY	0101	Ridgewood Village	0251	Gibbsboro Borough	0413	Nutley Township	0716
Absecon City	0101 0102	River Edge Borough	0252 0253	Gloucester City	0414 0415	Orange City	0717 0718
Atlantic City Brigantine City	0102	River Vale Township Rochelle Park Township	0253	Gloucester Township Haddon Township	0415	Roseland Borough South Orange Village Twp.	0718
Buena Borough	0103	Rockleigh Borough	0255	Haddonfield Borough	0417	Verona Township	0720
Buena Vista Township	0105	Rutherford Borough	0256	Haddon Heights Borough	0418	West Caldwell Township	0721
Corbin City	0106	Saddle Brook Township	0257	Hi-Nella Borough	0419	West Orange Township	0722
Egg Harbor City	0107	Saddle River Borough	0258	Laurel Springs Borough	0420		
Egg Harbor Township	0108	South Hackensack Twp.	0259	Lawnside Borough	0421	GLOUCESTER COUNTY	
Estell Manor City	0109	Teaneck Township	0260	Lindenwold Borough	0422	Clayton Borough	0801
Folsom Borough	0110	Tenafly Borough	0261	Magnolia Borough	0423	Deptford Township	0802
Galloway Township	0111	Teterboro Borough	0262	Merchantville Borough	0424	East Greenwich Township	0803
Hamilton Township	0112	Upper Saddle River Bor.	0263	Mount Ephraim Borough	0425	Elk Township	0804
Hammonton Town	0113	Waldwick Borough	0264	Oaklyn Borough	0426	Franklin Township	0805
Linwood City	0114	Wallington Borough	0265	Pennsauken Township	0427	Glassboro Borough	0806 0807
Longport Borough	0115 0116	Washington Township	0266 0267	Pine Hill Borough	0428 0429	Greenwich Township	0807
Margate City Mullica Township	0116	Westwood Borough Woodcliff Lake Borough	0267	Pine Valley Borough Runnemede Borough	0429	Harrison Township Logan Township	0809
Northfield City	0117	Wood-Ridge Borough	0269	Somerdale Borough	0430	Mantua Township	0810
Pleasantville City	0119	Wyckoff Township	0270	Stratford Borough	0431	Monroe Township	0811
Port Republic City	0120	wyckon rownship	0270	Tavistock Borough	0433	National Park Borough	0812
Somers Point City	0121	BURLINGTON COUNTY		Voorhees Township	0434	Newfield Borough	0813
Ventnor City	0122	Bass River Township	0301	Waterford Township	0435	Paulsboro Borough	0814
Weymouth Township	0123	Beverly City	0302	Winslow Township	0436	Pitman Borough	0815
, ,		Bordentown City	0303	Woodlynne Borough	0437	South Harrison Township	0816
BERGEN COUNTY	0201	Bordentown Township	0304	ý e		Swedesboro Borough	0817
Allendale Borough	0201	Burlington City	0305	CAPE MAY COUNTY		Washington Township	0818
Alpine Borough Bergenfield Borough	0202 0203	Burlington Township	0306	Avalon Borough	0501	Wenonah Borough	0819
Bogota Borough	0203	Chesterfield Township	0307	Cape May City	0502	West Deptford Township	0820
Carlstadt Borough	0204	Cinnaminson Township	0308	Cape May Point Borough	0503	Westville Borough	0821
Cliffside Park Borough	0206	Delanco Township	0309	Dennis Township	0504	Woodbury City	0822
Closter Borough	0207	Delran Township Eastampton Township	0310 0311	Lower Township	0505	Woodbury Heights Bor.	0823
Cresskill Borough	0208	Edgewater Park Township	0311	Middle Township	0506 0507	Woolwich Township	0824
Demarest Borough	0209	Evesham Township	0312	North Wildwood City	0507	HUDSON COUNTY	
Dumont Borough	0210	Fieldsboro Borough	0314	Ocean City Sea Isle City	0508	Bayonne City	0901
East Rutherford Borough	0212	Florence Township	0315	Stone Harbor Borough	0510	East Newark Borough	0901
Edgewater Borough	0213	Hainesport Township	0316	Upper Township	0510	Guttenberg Town	0903
Elmwood Park Borough	0211	Lumberton Township	0317	West Cape May Borough	0512	Harrison Town	0904
Emerson Borough	0214	Mansfield Township	0318	West Wildwood Borough	0513	Hoboken City	0905
Englewood City	0215	Maple Shade Township	0319	Wildwood City	0514	Jersey City	0906
Englewood Cliffs Boro	0216	Medford Township	0320	Wildwood Crest Borough	0515	Kearny Town	0907
Fair Lawn Borough	0217	Medford Lakes Borough	0321	Woodbine Borough	0516	North Bergen Township	0908
Fairview Borough	0218	Moorestown Township	0322	_		Secaucus Town	0909
Fort Lee Borough	0219	Mount Holly Township	0323	CUMBERLAND COUNTY		Union City	0910
Franklin Lakes Borough	0220 0221	Mount Laurel Township	0324	Bridgeton City	0601	Weehawken Township	0911
Garfield City Glen Rock Borough	0221	New Hanover Township	0325	Commercial Township	0602	West New York Town	0912
Hackensack City	0223	North Hanover Township	0326	Deerfield Township	0603		
Harrington Park Borough	0224	Palmyra Borough	0327	Downe Township	0604	HUNTERDON COUNTY	1001
Hasbrouck Heights Bor.	0225	Pemberton Borough Pemberton Township	0328 0329	Fairfield Township	0605	Alexandria Township	1001
Haworth Borough	0226	Riverside Township	0329	Greenwich Township Hopewell Township	0606 0607	Bethlehem Township	1002
Hillsdale Borough	0227	Riverson Borough	0330	Lawrence Township	0608	Bloomsbury Borough Califon Borough	1003 1004
Ho Ho Kus Borough	0228	Shamong Township	0331	Maurice River Township	0609	Clinton Town	1004
Leonia Borough	0229	Southampton Township	0333	Millville City	0610	Clinton Township	1005
Little Ferry Borough	0230	Springfield Township	0334	Shiloh Borough	0611	Delaware Township	1007
Lodi Borough	0231	Tabernacle Township	0335	Stow Creek Township	0612	East Amwell Township	1008
Lyndhurst Township	0232	Washington Township	0336	Upper Deerfield Twp.	0613	Flemington Borough	1009
Mahwah Township	0233	Westampton Township	0337	Vineland City	0614	Franklin Township	1010
Maywood Borough	0234	Willingboro Township	0338			Frenchtown Borough	1011
Midland Park Borough	0235	Woodland Township	0339	ESSEX COUNTY	0.501	Glen Gardner Borough	1012
Montvale Borough	0236	Wrightstown Borough	0340	Belleville Township	0701	Hampton Borough	1013
Moonachie Borough	0237 0238	CAMPEN COUNTY		Bloomfield Township	0702	High Bridge Borough	1014
New Milford Borough North Arlington Borough	0238	CAMDEN COUNTY	0.401	Caldwell Borough Twp.	0703 0704	Holland Township	1015
Northvale Borough	0239	Audubon Borough	0401 0402	Cedar Grove Township East Orange City	0704	Kingwood Township	1016
Norwood Borough	0240	Audubon Park Borough Barrington Borough		Essex Fells Twp.	0706	Lambertville City	1017
Oakland Borough	0242	Bellmawr Borough	0403 0404	Fairfield Township	0707	Lebanon Borough	1018
Old Tappan Borough	0243	Berlin Borough	0404	Glen Ridge Bor. Twp.	0707	Lebanon Township	1019
Oradell Borough	0244	Berlin Township	0405	Irvington Township	0709	Milford Borough	1020
Palisades Park Borough	0245	Brooklawn Borough	0407	Livingston Township	0710	Raritan Township Readington Township	1021 1022
Paramus Borough	0246	Camden City	0408	Maplewood Township	0711	Stockton Borough	1022
Park Ridge Borough	0247	Cherry Hill Township	0409	Millburn Township	0712	Tewksbury Township	1023
Ramsey Borough	0248	Chesilhurst Borough	0410	Montclair Township	0713	Union Township	1024
Ridgefield Borough	0249	Clementon Borough	0411	Newark City	0714	West Amwell Township	1026
Ridgefield Park Village	0250	Collingswood Borough	0412	North Caldwell Bor.	0715	<b>r</b>	

Enter the appropriate four-digit number in the boxes below the social security number boxes on Form NJ-1040 and Form NJ-1040-H. These codes are for Division of Taxation purposes only. If the place where you live is not listed, see instructions on page 14.

	• •	iy. If the place where you nv					
Municipality	Code	' '	Code	Municipality	Code	Municipality	Code
MERCER COUNTY		Monmouth Beach Borough	1334	Lavallette Borough	1516	Watchung Borough	1821
East Windsor Township	1101	Neptune City Borough	1336	Little Egg Harbor Twp.	1517	SUSSEX COUNTY	
Ewing Township	1102 1103	Neptune Township	1335 1337	Long Beach Township	1518 1519	Andover Borough	1901
Hamilton Township Hightstown Borough	1103	Ocean Township Oceanport Borough	1337	Manchester Township Mantoloking Borough	1520	Andover Township	1902
Hopewell Borough	1104	Red Bank Borough	1339	Ocean Gate Borough	1520	Branchville Borough	1903
Hopewell Township	1105	Roosevelt Borough	1340	Ocean Township	1521	Byram Township	1904
Lawrence Township	1107	Rumson Borough	1341	Pine Beach Borough	1523	Frankford Township	1905
Pennington Borough	1108	Sea Bright Borough	1342	Plumsted Township	1524	Franklin Borough	1906
Princeton	1114	Sea Girt Borough	1343	Point Pleasant Borough	1525	Fredon Township	1907
Robbinsville Township	1112	Shrewsbury Borough	1344	Pt. Pleasant Beach Bor.	1526	Green Township	1908
Trenton City	1111	Shrewsbury Township	1345	Seaside Heights Borough	1527	Hamburg Borough	1909
West Windsor Township	1113	Spring Lake Borough	1347	Seaside Park Borough	1528	Hampton Township	1910
		Spring Lake Heights Bor.	1348	Ship Bottom Borough	1529	Hardyston Township	1911
MIDDLESEX COUNTY	1201	Tinton Falls Borough	1349	South Toms River Bor.	1530	Hopatcong Borough	1912 1913
Carteret Borough	1201	Union Beach Borough	1350	Stafford Township	1531	Lafayette Township Montague Township	1913
Cranbury Township Dunellen Borough	1202 1203	Upper Freehold Township	1351	Surf City Borough	1532	Newton Town	1914
East Brunswick Township	1203	Wall Township	1352	Toms River Township	1508 1533	Ogdensburg Borough	1916
Edison Township	1204	West Long Branch Boro	1353	Tuckerton Borough	1555	Sandyston Township	1917
Helmetta Borough	1206	MORRIS COUNTY		PASSAIC COUNTY		Sparta Township	1918
Highland Park Borough	1207	Boonton Town	1401	Bloomingdale Borough	1601	Stanhope Borough	1919
Jamesburg Borough	1208	Boonton Township	1402	Clifton City	1602	Stillwater Township	1920
Metuchen Borough	1209	Butler Borough	1403	Haledon Borough	1603	Sussex Borough	1921
Middlesex Borough	1210	Chatham Borough	1404	Hawthorne Borough	1604	Vernon Township	1922
Milltown Borough	1211	Chatham Township	1405	Little Falls Township	1605	Walpack Township	1923
Monroe Township	1212	Chester Borough	1406	North Haledon Borough	1606	Wantage Township	1924
New Brunswick City	1213	Chester Township	1407	Passaic City	1607		
North Brunswick Twp.	1214	Denville Township	1408	Paterson City	1608	UNION COUNTY	
Old Bridge Township	1215	Dover Town	1409	Pompton Lakes Borough	1609	Berkeley Heights Twp.	2001
Perth Amboy City	1216	East Hanover Township	1410	Prospect Park Borough	1610	Clark Township	2002
Piscataway Township	1217	Florham Park Borough	1411	Ringwood Borough	1611	Cranford Township	2003
Plainsboro Township	1218	Hanover Township	1412 1413	Totowa Borough	1612	Elizabeth City	2004
Sayreville Borough	1219	Harding Township Jefferson Township	1413	Wanaque Borough	1613	Fanwood Borough Garwood Borough	2005 2006
South Amboy City	1220 1221	Kinnelon Borough	1414	Wayne Township	1614 1615	Hillside Township	2007
South Brunswick Twp. South Plainfield Bor.	1221	Lincoln Park Borough	1416	West Milford Township Woodland Park Borough	1616	Kenilworth Borough	2007
South River Borough	1222	Long Hill Township	1430	Woodiand Park Bolough	1010	Linden City	2009
Spotswood Borough	1224	Madison Borough	1417	SALEM COUNTY		Mountainside Borough	2010
Woodbridge Township	1225	Mendham Borough	1418	Alloway Township	1701	New Providence Borough	2011
p		Mendham Township	1419	Carneys Point Township	1702	Plainfield City	2012
MONMOUTH COUNTY		Mine Hill Township	1420	Elmer Borough	1703	Rahway City	2013
Aberdeen Township	1301	Montville Township	1421	Elsinboro Township	1704	Roselle Borough	2014
Allenhurst Borough	1302	Morris Plains Borough	1423	Lower Alloways Crk. Twp.	1705	Roselle Park Borough	2015
Allentown Borough	1303	Morris Township	1422	Mannington Township	1706	Scotch Plains Township	2016
Asbury Park City	1304	Morristown Town	1424	Oldmans Township	1707	Springfield Township	2017
Atlantic Highlands Bor. Avon-by-the-Sea Bor.	1305 1306	Mountain Lakes Borough	1425	Penns Grove Borough Pennsville Township	1708 1709	Summit City	2018
Belmar Borough	1300	Mt. Arlington Borough	1426	Pilesgrove Township	1709	Union Township	2019
Bradley Beach Borough	1307	Mt. Olive Township	1427			Westfield Town	2020
Brielle Borough	1308	Netcong Borough Parsippany-Troy Hills Twp.	1428 1429	Pittsgrove Township Quinton Township	1711 1712	Winfield Township	2021
Colts Neck Township	1310	Pequannock Township	1429	Salem City	1713	WARREN COUNTY	
Deal Borough	1311	Randolph Township	1432	Upper Pittsgrove Twp.	1714	Allamuchy Township	2101
Eatontown Borough	1312	Riverdale Borough	1433	Woodstown Borough	1715	Alpha Borough	2102
Englishtown Borough	1313	Rockaway Borough	1434	Č		Belvidere Town	2103
Fair Haven Borough	1314	Rockaway Township	1435	SOMERSET COUNTY		Blairstown Township	2104
Farmingdale Borough	1315	Roxbury Township	1436	Bedminster Township	1801	Franklin Township	2105
Freehold Borough	1316	Victory Gardens Borough	1437	Bernards Township	1802	Frelinghuysen Township	2106
Freehold Township	1317	Washington Township	1438	Bernardsville Borough	1803	Greenwich Township	2107
Hazlet Township	1318	Wharton Borough	1439	Bound Brook Borough	1804	Hackettstown Town	2108
Highlands Borough	1319	OCE AN COMPLEX		Branchburg Township	1805	Hardwick Township	2109
Holmdel Township	1320	OCEAN COUNTY	1501	Bridgewater Township Far Hills Borough	1806 1807	Harmony Township	2110
Howell Township	1321	Barnegat Township	1501 1502	Franklin Township	1808	Hope Township	2111 2112
Interlaken Borough Keansburg Borough	1322 1323	Barnegat Light Borough Bay Head Borough	1502	Green Brook Township	1809	Independence Township Knowlton Township	2112
Keyport Borough	1323	Beach Haven Borough	1504	Hillsborough Township	1810	Liberty Township	2113
Lake Como Borough	1346	Beachwood Borough	1505	Manville Borough	1811	Lopatcong Township	2115
Little Silver Borough	1325	Berkeley Township	1506	Millstone Borough	1812	Mansfield Township	2116
Loch Arbour Village	1325	Brick Township	1507	Montgomery Township	1813	Oxford Township	2117
Long Branch City	1327	Eagleswood Township	1509	North Plainfield Borough	1814	Phillipsburg Town	2119
Manalapan Township	1328	Harvey Cedars Borough	1510	Peapack & Gladstone Bor.	1815	Pohatcong Township	2120
Manasquan Borough	1329	Island Heights Borough	1511	Raritan Borough	1816	Washington Borough	2121
Marlboro Township	1330	Jackson Township	1512	Rocky Hill Borough	1817	Washington Township	2122
Matawan Borough	1331	Lacey Township	1513	Somerville Borough	1818	White Township	2123
Middletown Township	1332	Lakehurst Borough	1514	South Bound Brook Bor.	1819	-	
Millstone Township	1333	Lakewood Township	1515	Warren Township	1820		

#### 2014 New Jersey Tax Table

Use this table if your New Jersey taxable income on Line 39 is less than \$100,000. If your taxable income is \$100,000 or more, you must use the Tax Rate Schedules on page 61 of this booklet.

**Example:** Mr. and Mrs. Evans are filing a joint return. They checked filing status "2," married/CU couple, filing joint return. Their taxable income on Line 39 of Form NJ-1040 is \$39,875. First they find the \$39,850–\$39,900 income line. Next, they find the column for filing status "2" and read down the column. The amount shown where the income line meets the filing status column is \$628. This is the tax amount to be entered on Line 40 of Form NJ-1040.

If Line 39 (ta	xable income) Is—	And Your Filing Status* Is				
At least But Less Than 1		1 or 3	2, 4, or 5			
		Your	Tax is—			
39,800	39,850	711	627			
39,850	39,900	713	628			
39,900	39,950	715	629			
39,950	40,000	717	630			

#### \*Filing Status:

- 1—Single
- 2—Married/CU couple, filing joint return
- 3—Married/CU partner, filing separate return
- 4—Head of household
- 5—Qualifying widow(er)/surviving CU partner

#### 2014 NEW JERSEY TAX TABLE (NJ-1040)

If Line 39 (New Jerse Income) Is		And You Checked Status L	d Filing	If Line 39 (New Jerse Income) Is		And You Checke Status I	d Filing	If Line 39 (New Jerse Income) Is	,	And You Checke Status I	d Filing	If Line 39 (New Jerse Income) Is	,	And You Checke Status I	d Filing
At Least	But Less Than	1 or 3	2, 4, or 5	At Least	But Less Than	1 or 3	2, 4, or 5	At Least	But Less Than	1 or 3	2, 4, or 5	At Least	But Less Than	1 or 3	2, 4, or 5
	man	Your Ta	x Is—		man	Your Ta	ıx Is—		man	Your Ta	ıx Is—		Illali	Your Ta	ax Is—
					1,000				2,000				3,000	•	
0 50	50 100	0	0	1,000 1,050	1,050 1,100	14 15	14 15	2,000 2,050	2,050 2,100	28 29	28 29	3,000 3.050	3,050 3,100	42 43	42 43
100	150	2	2	1,100	1,150	16	16	2,100	2,150	30	30	3,100	3,150	44	44
150	200	2	2	1,150	1,200	16	16	2,150	2,200	30	30	3,150	3,200	44	44
200	250	3	3	1,200	1,250	17	17	2,200	2,250	31	31	3,200	3,250	45	45
250	300	4	4	1,250	1,300	18	18	2,250	2,300	32	32	3,250	3,300	46	46
300 350	350 400	5 5	5 5	1,300 1,350	1,350 1,400	19 19	19 19	2,300 2,350	2,350 2,400	33 33	33 33	3,300 3,350	3,350 3,400	47 47	47 47
400	450	6	6	1,400	1,450	20	20	2,400	2,450	34	34	3,400	3,450	48	48
450	500	7	7	1,450	1,500	21	21	2,450	2,500	35	35	3,450	3,500	49	49
500 550	550 600	7 8	7 8	1,500 1,550	1,550 1,600	21 22	21 22	2,500 2,550	2,550 2,600	35 36	35 36	3,500 3,550	3,550 3,600	49 50	49 50
600	650	9	9	1,600	1.650	23	23	2.600	2,650	37	37	3,600	3,650	51	51
650	700	9	9	1,650	1,700	23	23	2,650	2,700	37	37	3,650	3,700	51	51
700	750	10	10	1,700	1,750	24	24	2,700	2,750	38	38	3,700	3,750	52	52
750	800	11	11	1,750	1,800	25	25	2,750	2,800	39	39	3,750	3,800	53	53
800	850	12	12	1,800	1,850	26	26	2,800	2,850	40	40	3,800	3,850	54	54
850	900	12	12	1,850	1,900	26	26	2,850	2,900	40	40	3,850	3,900	54	54
900 950	950 1,000	13 14	13 14	1,900 1,950	1,950 2,000	27 28	27 28	2,900 2,950	2,950 3,000	41 42	41 42	3,900 3,950	3,950 4,000	55 56	55 56

2014 NE	W JERSE	Y IAX	IABLE	(NJ-1040	u) – Conti	nuea		_				_			
If Line 39 (New Jerse		And You Checke	d Filing	If Line 39 (New Jerse		And You Checked	d Filing	If Line 39 (New Jerse		And You Checke	d Filing	If Line 39 (New Jerse		And You Checke	d Filing
Income) Is	_	Status L	ine —	Income) Is	_	Status L	ine —	Income) Is	_	Status I	_ine —	Income) Is	_	Status I	ine —
At	But	1 or 3	2, 4,	At	But	1 or 3	2, 4,	At	But	1 or 3	2, 4,	At	But	1 or 3	2, 4,
Least	Less		or 5	Least	Less		or 5	Least	Less		or 5	Least	Less		or 5
	Than	l., _	١.		Than	l., _	١.		Than	l	١.		Than	, _	١.
		Your Ta	x Is—			Your Ta	x Is—			Your Ta	ıx Is—			Your Ta	x Is—
	4,000				7,000		_		10,000		_		13,000	_	
4,000	4,050	56	56	7,000	7,050	98	98	10,000	10,050	140	140	13,000	13,050	182	182
4,050	4,100	57	57	7,050	7,100	99	99	10,050	10,100	141	141	13,050	13,100	183	183
4,100	4,150	58	58	7,100	7,150	100	100	10,100	10,150	142	142	13,100	13,150	184	184
4,150	4,200	58	58	7,150	7,200	100	100	10,150	10,200	142	142	13,150	13,200	184	184
4,200	4,250	59	59	7,200	7,250	101	101	10,200	10,250	143	143	13,200	13,250	185	185
4,250	4,300	60	60	7,250	7,300	102	102	10,250	10,300	144	144	13,250	13,300	186	186
4,300	4,350	61	61	7,300	7,350	103	103	10,300	10,350	145	145	13,300	13,350	187	187
4,350	4,400	61	61	7,350	7,400	103	103	10,350	10,400	145	145	13,350	13,400	187	187
4,400	4,450	62	62	7,400	7,450	104	104	10,400	10,450	146	146	13,400	13,450	188	188
4,450	4,500	63	63	7,450	7,500	105	105	10,450	10,500	147	147	13,450	13,500	189	189
4,500	4,550	63	63	7,500	7,550	105	105	10,500	10,550	147	147	13,500	13,550	189	189
4,550	4,600	64	64	7,550	7,600	106	106	10,550	10,600	148	148	13,550	13,600	190	190
4,600	4,650	65	65	7,600	7,650	107	107	10,600	10,650	149	149	13,600	13,650	191	191
4,600 4,650	4,650 4,700	65	65	7,600 7,650	7,650 7,700	107	107	10,600	10,650	149	149	13,650	13,650	191	191
4,700	4,750	66	66	7,700	7,750 7,750	107	107	10,700	10,750	150	150	13,700	13,750	192	192
4,750	4,800	67	67	7,750	7,800	109	109	10,750	10,800	151	151	13,750	13,800	193	193
-	•				•				-	1			•	1	
4,800 4,850	4,850 4,900	68 68	68 68	7,800 7,850	7,850 7,900	110 110	110 110	10,800 10,850	10,850 10,900	152 152	152 152	13,800 13,850	13,850 13,900	194 194	194 194
4,900	4,950	69	69	7,850	7,900 7,950	111	111	10,850	10,900	153	152	13,900	13,950	194	194
4,950	5,000	70	70	7,950	8,000	112	112	10,950	11,000	154	154	13,950	14,000	196	196
-,,,,,,,,,,,,,,,,,,,,,,,,,,,,,,,,,,,,,,	5,000			1,000	8,000	=		10,000	11,000	1		10,000	14,000		1
		70	70	0.000		1 440	140	44.000		1 454	454	44.000		100	1 400
5,000 5,050	5,050 5,400	70 71	70 71	8,000 8,050	8,050 8,100	112 113	112 113	11,000 11,050	11,050 11,100	154 155	154 155	14,000 14,050	14,050 14,100	196 197	196 197
5,030 5,100	5,100 5,150	72	72	8,100	8,150 8,150	114	114	11,100	11,150	156	156	14,050	14,150	198	198
5,160 5,150	5,200	72	72	8,150	8,200	114	114	11,150	11,200	156	156	14,150	14,200	198	198
	•				•					1				1	
5,200	5,250	73	73	8,200	8,250	115	115	11,200	11,250	157	157	14,200	14,250	199	199
5,250	5,300	74	74	8,250	8,300	116	116	11,250	11,300	158	158	14,250	14,300	200	200
5,300 5,350	5,350 5,400	75 75	75 75	8,300	8,350	117 117	117 117	11,300	11,350	159 159	159 159	14,300 14,350	14,350	201 201	201 201
5,350	3,400			8,350	8,400			11,350	11,400				14,400	1	
5,400	5,450	76	76	8,400	8,450	118	118	11,400	11,450	160	160	14,400	14,450	202	202
5,450	5,500	77	77	8,450	8,500	119	119	11,450	11,500	161	161	14,450	14,500	203	203
5,500	5,550	77	77	8,500	8,550	119	119	11,500	11,550	161	161	14,500	14,550	203	203
5,550	5,600	78	78	8,550	8,600	120	120	11,550	11,600	162	162	14,550	14,600	204	204
5,600	5,650	79	79	8,600	8,650	121	121	11,600	11,650	163	163	14,600	14,650	205	205
5,650	5,700	79	79	8,650	8,700	121	121	11,650	11,700	163	163	14,650	14,700	205	205
5,700	5,750	80	80	8,700	8,750	122	122	11,700	11,750	164	164	14,700	14,750	206	206
5,750	5,800	81	81	8,750	8,800	123	123	11,750	11,800	165	165	14,750	14,800	207	207
5,800	5,850	82	82	8,800	8,850	124	124	11,800	11,850	166	166	14,800	14,850	208	208
5,850	5,900	82	82	8,850	8,900	124	124	11,850	11,900	166	166	14,850	14,900	208	208
5,900	5,950	83	83	8,900	8,950	125	125	11,900	11,950	167	167	14,900	14,950	209	209
5,950	6,000	84	84	8,950	9,000	126	126	11,950	12,000	168	168	14,950	15,000	210	210
	6,000				9,000				12,000				15,000		
6,000	6,050	84	84	9,000	9,050	126	126	12,000	12,050	168	168	15,000	15,050	210	210
6,050	6,100	85	85	9,050	9,100	127	127	12,050	12,100	169	169	15,050	15,100	211	211
6,100	6,150	86	86	9,100	9,150	128	128	12,100	12,150	170	170	15,100	15,150	212	212
6,150	6,200	86	86	9,150	9,200	128	128	12,150	12,200	170	170	15,150	15,200	212	212
6,200	6,250	87	87	9,200	9,250	129	129	12,200	12,250	171	171	15,200	15,250	213	213
6,250	6,300	88	88	9,250	9,300	130	130	12,250	12,300	172	172	15,250	15,300	214	214
6,300	6,350	89	89	9,300	9,350	131	131	12,300	12,350	173	173	15,300	15,350	215	215
6,350	6,400	89	89	9,350	9,400	131	131	12,350	12,400	173	173	15,350	15,400	215	215
6,400	6,450	90	90	9,400	9,450	132	132	12,400	12,450	174	174	15,400	15,450	216	216
6,450	6,500	91	91	9,450	9,500	133	133	12,450	12,500	175	175	15,450	15,500	217	217
6,500	6,550	91	91	9,500	9,550	133	133	12,500	12,550	175	175	15,500	15,550	217	217
6,550	6,600	92	92	9,550	9,600	134	134	12,550	12,600	176	176	15,550	15,600	218	218
6,600	6,650	93	93	9,600	9,650	135	135	12,600	12,650	177	177	15,600	15,650	219	219
6,650	6,700	93	93	9,650	9,700	135	135	12,650	12,700	177	177	15,650	15,700	219	219
6,700	6,750	94	94	9,700	9,750	136	136	12,700	12,750	178	178	15,700	15,750	220	220
6,750	6,800	95	95	9,750	9,800	137	137	12,750	12,800	179	179	15,750	15,800	221	221
6,800	6,850	96	96	9,800	9,850	138	138	12,800	12,850	180	180	15,800	15,850	222	222
6,850	6,900	96	96	9,850	9,900	138	138	12,850	12,900	180	180	15,850	15,900	222	222
6,900	6,950	97	97	9,900	9,950	139	139	12,900	12,950	181	181	15,900	15,950	223	223
6,950	7,000	98	98	9,950	10,000	140	140	12,950	13,000	182	182	15,950	16,000	224	224
	_	_	_	_	_	_	_	_		_	_		_		_

If Line 39	W JERSI	And You		(NJ-1040 If Line 39	) – Conti	And You	i	If Line 39		And You	1	If Line 39		And You	1
(New Jerse		Checke	d Filing	(New Jerse		Checked	d Filing	(New Jerse		Checke	d Filing	(New Jerse		Checke	d Filing
Income) Is		Status L		Income) Is		Status L		Income) Is		Status L		Income) Is		Status I	
At Least	But Less	1 or 3	2, 4, or 5	At Least	But Less	1 or 3	2, 4, or 5	At Least	But Less	1 or 3	2, 4, or 5	At Least	But Less	1 or 3	2, 4, or 5
	Than	l	l		Than		l		Than	l			Than		l
	40.000	Your Ta	ıx Is—		40.000	Your Ta	x Is—			Your Ta	ıx Is—			Your Ta	ıx Is—
46.000	16,000	224	I 224	40.000	19,000	200	200	22.000	22,000	I 245	215	25 000	25,000	1 260	Laco
16,000 16,050	16,050 16,100	224 225	224 225	19,000 19,050	19,050 19,100	266 267	266 267	22,000 22,050	22,050 22,100	315 316	315 316	25,000 25,050	25,050 25,100	368 369	368 369
16,100	16,150	226	226	19,100	19,150	268	268	22,100	22,150	317	317	25,100	25,150	370	370
16,150	16,200	226	226	19,150	19,200	268	268	22,150	22,200	318	318	25,150	25,200	371	371
16,200	16,250	227	227	19,200	19,250	269	269	22,200	22,250	319	319	25,200	25,250	371	371
16,250 16,300	16,300 16,350	228 229	228 229	19,250 19,300	19,300 19,350	270 271	270 271	22,250 22,300	22,300 22,350	320 321	320 321	25,250 25,300	25,300 25,350	372 373	372 373
16,350	16,400	229	229	19,350	19,400	271	271	22,350	22,400	322	322	25,350	25,400	374	374
16,400	16,450	230	230	19,400	19,450	272	272	22,400	22,450	322	322	25,400	25,450	375	375
16,450	16,500	231	231	19,450	19,500	273	273	22,450	22,500	323	323	25,450	25,500	376	376
16,500 16,550	16,550 16,600	231 232	231 232	19,500 19,550	19,550 19,600	273 274	273 274	22,500 22,550	22,550 22,600	324 325	324 325	25,500 25,550	25,550 25,600	377 378	377 378
16,600	16,650	233	233	19,600	19,650	275	275	22,600	22,650	326	326	25,600	25,650	378	378
16,650	16,700	233	233	19,650	19,700	275	275	22,650	22,700	327	327	25,650	25,700	379	379
16,700	16,750	234	234	19,700	19,750	276	276	22,700	22,750	328	328	25,700	25,750	380	380
16,750	16,800	235	235	19,750	19,800	277	277	22,750	22,800	329	329	25,750	25,800	381	381
16,800 16,850	16,850 16,900	236 236	236 236	19,800 19,850	19,850 19,900	278 278	278 278	22,800 22,850	22,850 22,900	329 330	329 330	25,800 25,850	25,850 25,900	382 383	382 383
16,900	16,950	237	237	19,900	19,950	279	279	22,900	22,950	331	331	25,900	25,950	384	384
16,950	17,000	238	238	19,950	20,000	280	280	22,950	23,000	332	332	25,950	26,000	385	385
	17,000	1 000			20,000	1	1 000		23,000	1			26,000	1 005	1
17,000 17,050	17,050 17,100	238 239	238 239	20,000 20,050	20,050 20,100	280 281	280 281	23,000 23,050	23,050 23,100	333 334	333 334	26,000 26,050	26,050 26,100	385 386	385 386
17,100	17,150	240	240	20,100	20,150	282	282	23,100	23,150	335	335	26,100	26,150	387	387
17,150	17,200	240	240	20,150	20,200	283	283	23,150	23,200	336	336	26,150	26,200	388	388
17,200	17,250	241	241	20,200	20,250	284	284	23,200	23,250	336	336	26,200	26,250	389	389
17,250 17,300	17,300 17,350	242 243	242 243	20,250 20,300	20,300 20,350	285 286	285 286	23,250 23,300	23,300 23,350	337 338	337 338	26,250 26,300	26,300 26,350	390 391	390 391
17,350	17,400	243	243	20,350	20,400	287	287	23,350	23,400	339	339	26,350	26,400	392	392
17,400	17,450	244	244	20,400	20,450	287	287	23,400	23,450	340	340	26,400	26,450	392	392
17,450	17,500	245	245	20,450	20,500	288	288	23,450	23,500	341	341	26,450	26,500	393	393
17,500 17,550	17,550 17,600	245 246	245 246	20,500 20,550	20,550 20,600	289 290	289 290	23,500 23,550	23,550 23,600	342 343	342 343	26,500 26,550	26,550 26,600	394 395	394 395
17,600	17,650	247	247	20,600	20,650	291	291	23,600	23,650	343	343	26,600	26,650	396	396
17,650	17,700	247	247	20,650	20,700	292	292	23,650	23,700	344	344	26,650	26,700	397	397
17,700	17,750	248	248	20,700	20,750	293	293	23,700	23,750	345	345	26,700	26,750	398	398
17,750	17,800	249	249	20,750	20,800	294	294	23,750	23,800	346	346	26,750	26,800	399	399
17,800 17,850	17,850 17,900	250 250	250 250	20,800 20,850	20,850 20,900	294 295	294 295	23,800 23,850	23,850 23,900	347 348	347 348	26,800 26,850	26,850 26,900	399 400	399 400
17,900	17,950	251	251	20,900	20,950	296	296	23,900	23,950	349	349	26,900	26,950	401	401
17,950	18,000	252	252	20,950	21,000	297	297	23,950	24,000	350	350	26,950	27,000	402	402
40.000	18,000	050	1 050	04.000	21,000	1 000	1 000	04.000	24,000	1 250	250	07.000	27,000	100	1 400
18,000 18,050	18,050 18,100	252 253	252 253	21,000 21,050	21,050 21,100	298 299	298 299	24,000 24,050	24,050 24,100	350 351	350 351	27,000 27,050	27,050 27,100	403 404	403 404
18,100	18,150	254	254	21,100	21,150	300	300	24,100	24,150	352	352	27,100	27,150	405	405
18,150	18,200	254	254	21,150	21,200	301	301	24,150	24,200	353	353	27,150	27,200	406	406
18,200 18,250	18,250	255	255	21,200	21,250	301	301	24,200	24,250	354	354	27,200	27,250	406	406
18,250 18,300	18,300 18,350	256 257	256 257	21,250 21,300	21,300 21,350	302 303	302 303	24,250 24,300	24,300 24,350	355 356	355 356	27,250 27,300	27,300 27,350	407 408	407 408
18,350	18,400	257	257	21,350	21,400	304	304	24,350	24,400	357	357	27,350	27,400	409	409
18,400	18,450	258	258	21,400	21,450	305	305	24,400	24,450	357	357	27,400	27,450	410	410
18,450 18,500	18,500 18,550	259 259	259 259	21,450 21,500	21,500 21,550	306 307	306 307	24,450 24,500	24,500	358 359	358 359	27,450 27,500	27,500 27,550	411 412	411 412
18,550	18,600	260	260	21,500	21,600	308	308	24,500	24,550 24,600	360	360	27,500 27,550	27,550 27,600	412	412
18,600	18,650	261	261	21,600	21,650	308	308	24,600	24,650	361	361	27,600	27,650	413	413
18,650	18,700	261	261	21,650	21,700	309	309	24,650	24,700	362	362	27,650	27,700	414	414
18,700 18,750	18,750 18,800	262 263	262 263	21,700 21,750	21,750 21,800	310 311	310 311	24,700 24,750	24,750 24,800	363 364	363 364	27,700 27,750	27,750 27,800	415 416	415 416
			l							1					1
18,800 18,850	18,850 18,900	264 264	264 264	21,800 21,850	21,850 21,900	312 313	312 313	24,800 24,850	24,850 24,900	364 365	364 365	27,800 27,850	27,850 27,900	417 418	417 418
18,900	18,950	265	265	21,900	21,950	314	314	24,900	24,950	366	366	27,900	27,950	419	419
18,950	19,000	266	266	21,950	22,000	315	315	24,950	25,000	367	367	27,950	28,000	420	420

	W JERSE				)) – Conti										
If Line 39		And You		If Line 39		And You		If Line 39		And You		If Line 39		And You	
(New Jerse		Checke	-	(New Jerse		Checked	_	(New Jerse		Checke Status I		(New Jerse		Checke	
Income) Is	— But	Status L 1 or 3	2, 4,	Income) Is	— But	Status L 1 or 3	2, 4,	Income) Is At	— But	1 or 3	_ine —	Income) Is	— But	Status L 1 or 3	2, 4,
Least	Less	1013	2, 4, or 5	Least	Less	1013	2, 4, or 5	Least	Less	1013	2, 4, or 5	Least	Less	1013	or 5
	Than		l		Than				Than		J		Than		l
		Your Ta	x Is—			Your Ta	x Is—			Your Ta	ax Is—			Your Ta	x Is—
	28,000	_			31,000	_	_		34,000		_		37,000		
28,000	28,050	420	420	31,000	31,050	473	473	34,000	34,050	525	525	37,000	37,050	613	578
28,050 28,100	28,100 28,150	421 422	421 422	31,050 31,100	31,100 31,150	474 475	474 475	34,050 34,100	34,100 34,150	526 527	526 527	37,050 37,100	37,100 37,150	615 617	579 580
28,150	28,200	423	423	31,100	31,130	476	476	34,150	34,150	528	528	37,100 37,150	37,150	619	581
28,200	28,250	424	424	31,200	31,250	476	476	34,200	34,250	529	529	37,200	37,250	620	581
28,250 28,250	28,300	425	425	31,250	31,250	477	477	34,250	34,250	530	530	37,200 37,250	37,250 37,300	622	582
28,300	28,350	426	426	31,300	31,350	478	478	34,300	34,350	531	531	37,300	37,350	624	583
28,350	28,400	427	427	31,350	31,400	479	479	34,350	34,400	532	532	37,350	37,400	626	584
28,400	28,450	427	427	31,400	31,450	480	480	34,400	34,450	532	532	37,400	37,450	627	585
28,450	28,500	428	428	31,450	31,500	481	481	34,450	34,500	533	533	37,450	37,500	629	586
28,500	28,550	429	429	31,500	31,550	482 483	482 483	34,500	34,550	534	534 535	37,500	37,550 27,600	631	587 588
28,550	28,600	430	430	31,550	31,600	1		34,550	34,600	535		37,550	37,600	633	1
28,600	28,650	431	431	31,600	31,650 31,700	483	483 484	34,600	34,650 34,700	536	536 537	37,600 37,650	37,650 37,700	634 636	588 589
28,650 28,700	28,700 28,750	432 433	432 433	31,650 31,700	31,700 31,750	484 485	484	34,650 34,700	34,700 34,750	537 538	537 538	37,650 37,700	37,700 37,750	638	589
28,750	28,800	434	434	31,750	31,800	486	486	34,750	34,800	539	539	37,750	37,800	640	591
28,800	28,850	434	434	31,800	31,850	487	487	34,800	34,850	539	539	37,800	37,850	641	592
28,850	28,900	435	435	31,850	31,900	488	488	34,850	34,900	540	540	37,850	37,900	643	593
28,900	28,950	436	436	31,900	31,950	489	489	34,900	34,950	541	541	37,900	37,950	645	594
28,950	29,000	437	437	31,950	32,000	490	490	34,950	35,000	542	542	37,950	38,000	647	595
	29,000				32,000				35,000	1			38,000	1	
29,000 29,050	29,050 29,100	438 439	438 439	32,000 32,050	32,050 32,100	490 491	490 491	35,000 35,050	35,050 35,100	543 545	543 544	38,000 38,050	38,050 38,100	648 650	595 596
29,000	29,100 29,150	440	440	32,050 32,100	32,100 32,150	491	491	35,050 35,100	35,100 35,150	547	545	38,100	38,150	652	597
29,150	29,200	441	441	32,150	32,200	493	493	35,150	35,200	549	546	38,150	38,200	654	598
29,200	29,250	441	441	32,200	32,250	494	494	35,200	35,250	550	546	38,200	38,250	655	599
29,250	29,300	442	442	32,250	32,300	495	495	35,250	35,300	552	547	38,250	38,300	657	600
29,300	29,350	443	443	32,300	32,350	496	496	35,300	35,350	554	548	38,300	38,350	659	601
29,350	29,400	444	444	32,350	32,400	497	497	35,350	35,400	556	549	38,350	38,400	661	602
29,400	29,450	445	445	32,400	32,450	497	497	35,400	35,450	557	550	38,400	38,450	662	602
29,450 29,500	29,500 29,550	446 447	446 447	32,450 32,500	32,500 32,550	498 499	498 499	35,450 35,500	35,500 35,550	559 561	551 552	38,450 38,500	38,500	664 666	603 604
29,500 29,550	29,600	448	448	32,550 32,550	32,600	500	500	35,550 35,550	35,600	563	553	38,550	38,550 38,600	668	605
29,600	29,650	448	448	32,600	32,650	501	501	35,600	35,650	564	553	38,600	38,650	669	606
29,650 29,650	29,700	449	449	32,650 32,650	32,700	502	502	35,650 35,650	35,700	566	554	38,650	38,700	671	607
29,700	29,750	450	450	32,700	32,750	503	503	35,700	35,750	568	555	38,700	38,750	673	608
29,750	29,800	451	451	32,750	32,800	504	504	35,750	35,800	570	556	38,750	38,800	675	609
29,800	29,850	452	452	32,800	32,850	504	504	35,800	35,850	571	557	38,800	38,850	676	609
29,850	29,900	453	453	32,850	32,900	505	505	35,850	35,900	573	558	38,850	38,900	678	610
29,900 29,950	29,950 30,000	454 455	454 455	32,900 32,950	32,950 33,000	506 507	506 507	35,900 35,950	35,950 36,000	575 577	559 560	38,900 38,950	38,950 39,000	680 682	611 612
20,000	30,000	700	1 -100	52,550	33,000	307	1 307	55,550	36,000	1 311	300	30,330	39,000	002	J 512
30,000	30,000	455	455	33,000	33,050	508	508	36,000	36,000	578	560	39,000	39,000	683	613
30,050	30,030	456	456	33,050	33,100	509	509	36,050	36,100	580	561	39,050	39,100	685	614
30,100	30,150	457	457	33,100	33,150	510	510	36,100	36,150	582	562	39,100	39,150	687	615
30,150	30,200	458	458	33,150	33,200	511	511	36,150	36,200	584	563	39,150	39,200	689	616
30,200	30,250	459	459	33,200	33,250	511	511	36,200	36,250	585	564	39,200	39,250	690	616
30,250	30,300	460	460	33,250	33,300	512	512	36,250	36,300	587	565	39,250	39,300	692	617
30,300 30,350	30,350 30,400	461 462	461 462	33,300 33,350	33,350 33,400	513 514	513 514	36,300 36,350	36,350 36,400	589 591	566 567	39,300 39,350	39,350 39,400	694 696	618 619
						1				1					
30,400 30,450	30,450 30,500	462 463	462 463	33,400 33,450	33,450 33,500	515 516	515 516	36,400 36,450	36,450 36,500	592 594	567 568	39,400 39,450	39,450 39,500	697 699	620 621
30,500	30,550	464	464	33,500	33,550	517	517	36,500	36,550	596	569	39,500	39,550	701	622
30,550	30,600	465	465	33,550	33,600	518	518	36,550	36,600	598	570	39,550	39,600	703	623
30,600	30,650	466	466	33,600	33,650	518	518	36,600	36,650	599	571	39,600	39,650	704	623
30,650	30,700	467	467	33,650	33,700	519	519	36,650	36,700	601	572	39,650	39,700	706	624
30,700	30,750	468	468	33,700	33,750	520	520	36,700	36,750	603	573	39,700	39,750	708	625
30,750	30,800	469	469	33,750	33,800	521	521	36,750	36,800	605	574	39,750	39,800	710	626
30,800	30,850	469	469	33,800	33,850	522	522	36,800	36,850	606	574	39,800	39,850	711	627
30,850 30,900	30,900 30,950	470 471	470 471	33,850 33,900	33,900 33,950	523 524	523 524	36,850 36,900	36,900 36,950	608 610	575 576	39,850 39,900	39,900 39,950	713 715	628 629
30,900 30,950	30,950 31,000	471	471	33,950	34,000	524	524	36,950	36,950 37,000	612	576	39,900	40,000	717	630
	,- ••			,	,			,	. ,			,	-,	<del></del>	

2014 NE	W JERSE	Y IAX	IABLE	(NJ-1040	i) – Conti	nuea		_							
If Line 39		And You	ı	If Line 39		And You		If Line 39		And You	J	If Line 39		And You	J
(New Jerse	ey Taxable	Checke	d Filing	(New Jerse	y Taxable	Checked	d Filing	(New Jerse	ey Taxable	Checke	d Filing	(New Jerse	y Taxable	Checke	d Filing
Income) Is	_	Status L	_ine —	Income) Is	_	Status L	ine —	Income) Is	<u> </u>	Status L	_ine —	Income) Is	_	Status L	ine —
At	But	1 or 3	2, 4,	At	But	1 or 3	2, 4,	At	But	1 or 3	2, 4,	At	But	1 or 3	2, 4,
Least	Less	1 01 0	or 5	Least	Less	1 01 0	or 5	Least	Less	1,0,0	or 5	Least	Less	1 0 0	or 5
Least	Than		013	Least	Than		01 3	Least	Than	1	01 3	Least	Than		10, 3
	man	V T-			man	V			man	J			man	V T-	
		Your Ta	IX IS—			Your Ta	x is—			Your Ta	IX IS—			Your Ta	ix is—
	40,000				43,000				46,000				49,000		
40,000	40,050	719	630	43,000	43,050	885	683	46,000	46,050	1,050	735	49,000	49,050	1,216	788
,	,	1		,	,	887			,	1,053	736		,		
40,050	40,100	722	631	43,050	43,100		684	46,050	46,100			49,050	49,100	1,219	789
40,100	40,150	724	632	43,100	43,150	890	685	46,100	46,150	1,056	737	49,100	49,150	1,222	790
40,150	40,200	727	633	43,150	43,200	893	686	46,150	46,200	1,059	738	49,150	49,200	1,224	791
40 200	40,250	730	634	42 200	42.250	896	686	46 200	46.050	1,061	739	40 200	40.250	1,227	791
40,200				43,200	43,250			46,200	46,250			49,200	49,250		
40,250	40,300	733	635	43,250	43,300	898	687	46,250	46,300	1,064	740	49,250	49,300	1,230	792
40,300	40,350	735	636	43,300	43,350	901	688	46,300	46,350	1,067	741	49,300	49,350	1,233	793
40,350	40,400	738	637	43,350	43,400	904	689	46,350	46,400	1,070	742	49,350	49,400	1,235	794
40,400	40,450	741	637	43,400	43,450	907	690	46,400	46,450	1,072	742	49,400	49,450	1,238	795
	,	1													
40,450	40,500	744	638	43,450	43,500	909	691	46,450	46,500	1,075	743	49,450	49,500	1,241	796
40,500	40,550	747	639	43,500	43,550	912	692	46,500	46,550	1,078	744	49,500	49,550	1,244	797
40,550	40,600	749	640	43,550	43,600	915	693	46,550	46,600	1,081	745	49,550	49,600	1,247	798
40.600	40.650	750	644	42.000	42.650	040	602	46 600	46 650	1.004	746	40.000	40.650	1 040	700
40,600	40,650	752	641	43,600	43,650	918	693	46,600	46,650	1,084	746	49,600	49,650	1,249	798
40,650	40,700	755	642	43,650	43,700	921	694	46,650	46,700	1,086	747	49,650	49,700	1,252	799
40,700	40,750	758	643	43,700	43,750	923	695	46,700	46,750	1,089	748	49,700	49,750	1,255	800
40,750	40,800	760	644	43,750	43,800	926	696	46,750	46,800	1,092	749	49,750	49,800	1,258	801
40.000	40.050	760	644	42 000	42.050	000	607	46 000	46 050	1.005	740	40.000	40.050	1 200	000
40,800	40,850	763	644	43,800	43,850	929	697	46,800	46,850	1,095	749	49,800	49,850	1,260	802
40,850	40,900	766	645	43,850	43,900	932	698	46,850	46,900	1,097	750	49,850	49,900	1,263	803
40,900	40,950	769	646	43,900	43,950	934	699	46,900	46,950	1,100	751	49,900	49,950	1,266	804
40,950	41,000	771	647	43,950	44,000	937	700	46,950	47,000	1,103	752	49,950	50,000	1,269	805
	41,000		•		44,000				47,000				50,000		
										1				1	
41,000	41,050	774	648	44,000	44,050	940	700	47,000	47,050	1,106	753	50,000	50,050	1,271	806
41,050	41,100	777	649	44,050	44,100	943	701	47,050	47,100	1,108	754	50,050	50,100	1,274	807
41,100	41,150	780	650	44,100	44,150	945	702	47,100	47,150	1,111	755	50,100	50,150	1,277	808
41,150	41,200	782	651	44,150	44,200	948	703	47,150	47,200	1,114	756	50,150	50,200	1,280	809
										1					
41,200	41,250	785	651	44,200	44,250	951	704	47,200	47,250	1,117	756	50,200	50,250	1,282	811
41,250	41,300	788	652	44,250	44,300	954	705	47,250	47,300	1,119	757	50,250	50,300	1,285	812
41,300	41,350	791	653	44,300	44,350	956	706	47,300	47,350	1,122	758	50,300	50,350	1,288	813
41,350	41,400	793	654	44,350	44,400	959	707	47,350	47,400	1,125	759	50,350	50,400	1,291	814
	•		l							1					
41,400	41,450	796	655	44,400	44,450	962	707	47,400	47,450	1,128	760	50,400	50,450	1,293	815
41,450	41,500	799	656	44,450	44,500	965	708	47,450	47,500	1,130	761	50,450	50,500	1,296	817
41,500	41,550	802	657	44,500	44,550	968	709	47,500	47,550	1,133	762	50,500	50,550	1,299	818
41,550	41,600	805	658	44,550	44,600	970	710	47,550	47,600	1,136	763	50,550	50,600	1,302	819
	•		l						•	1			-		
41,600	41,650	807	658	44,600	44,650	973	711	47,600	47,650	1,139	763	50,600	50,650	1,305	820
41,650	41,700	810	659	44,650	44,700	976	712	47,650	47,700	1,142	764	50,650	50,700	1,307	822
41,700	41,750	813	660	44,700	44,750	979	713	47,700	47,750	1,144	765	50,700	50,750	1,310	823
41,750	41,800	816	661	44,750	44,800	981	714	47,750	47,800	1,147	766	50,750	50,800	1,313	824
			l							1					
41,800	41,850	818	662	44,800	44,850	984	714	47,800	47,850	1,150	767	50,800	50,850	1,316	825
41,850	41,900	821	663	44,850	44,900	987	715	47,850	47,900	1,153	768	50,850	50,900	1,318	826
41,900	41,950	824	664	44,900	44,950	990	716	47,900	47,950	1,155	769	50,900	50,950	1,321	828
41,950	42,000	827	665	44,950	45,000	992	717	47,950	48,000	1,158	770	50,950	51,000	1,324	829
								1	-			<del>-                                    </del>	•		
	42,000			<u> </u>	45,000			<b></b>	48,000			L	51,000		
42,000	42,050	829	665	45,000	45,050	995	718	48,000	48,050	1,161	770	51,000	51,050	1,327	830
42,050	42,100	832	666	45,050	45,100	998	719	48,050	48,100	1,164	771	51,050	51,100	1,329	831
42,100	42,150	835	667	45,100	45,150	1,001	720	48,100	48,150	1,166	772	51,100	51,150	1,332	833
42,150	42,200	838	668	45,150	45,200	1,003	721	48,150	48,200	1,169	773	51,150	51,200	1,335	834
			l			I				1					
42,200	42,250	840	669	45,200	45,250	1,006	721	48,200	48,250	1,172	774	51,200	51,250	1,338	835
42,250	42,300	843	670	45,250	45,300	1,009	722	48,250	48,300	1,175	775	51,250	51,300	1,340	836
42,300	42,350	846	671	45,300	45,350	1,012	723	48,300	48,350	1,177	776	51,300	51,350	1,343	837
42,350	42,400	849	672	45,350	45,400	1,014	724	48,350	48,400	1,180	777	51,350	51,400	1,346	839
42,400	42,450	851	672	45,400	45,450	1,017	725	48,400	48,450	1,183	777	51,400	51,450	1,349	840
42,450	42,500	854	673	45,450	45,500	1,020	726	48,450	48,500	1,186	778	51,450	51,500	1,351	841
42,500	42,550	857	674	45,500	45,550	1,023	727	48,500	48,550	1,189	779	51,500	51,550	1,354	842
42,550	42,600	860	675	45,550	45,600	1,026	728	48,550	48,600	1,191	780	51,550	51,600	1,357	844
72,000	-2,000		""	1 -5,555	40,000	1,020	1 , 20	70,000	40,000	',''	, 00		01,000	1,557	"
42,600	42,650	863	676	45,600	45,650	1,028	728	48,600	48,650	1,194	781	51,600	51,650	1,360	845
42,650	42,700	865	677	45,650	45,700	1,031	729	48,650	48,700	1,197	782	51,650	51,700	1,363	846
42,700	42,750	868	678	45,700	45,750	1,034	730	48,700	48,750	1,200	783	51,700	51,750	1,365	847
42,750		871	679	45,750	45,800	1,034	731	48,750		1,200	784	51,750			848
<b>4</b> ∠,/ 30	42,800	0/1	1 0/9	40,750	40,000	1,03/	131	40,750	48,800	1,202	7 04	31,750	51,800	1,368	040
42,800	42,850	874	679	45,800	45,850	1,039	732	48,800	48,850	1,205	784	51,800	51,850	1,371	850
42,850	42,900	876	680	45,850	45,900	1,042	733	48,850	48,900	1,208	785	51,850	51,900	1,374	851
42,900	42,950	879	681	45,830	45,950 45,950	1,042	734	48,900	48,950	1,200	786	51,900	51,950	1,374	852
		1													
42,950	43,000	882	682	45,950	46,000	1,048	735	48,950	49,000	1,213	787	51,950	52,000	1,379	853

2014 NE	W JERSE				)) – Conti	inued									
If Line 39		And You		If Line 39	<b>-</b>	And You		If Line 39		And You		If Line 39	<b>-</b>	And You	
(New Jerse Income) Is -	•	Checke Status L	-	(New Jerse Income) Is		Checked Status L	_	(New Jerse Income) Is		Checke Status L		(New Jerse Income) Is -		Status I	d Filing
At	But	1 or 3	2, 4,	At	But	1 or 3	2, 4,	At	But	1 or 3	2, 4,	At	But	1 or 3	2, 4,
Least	Less	1013	2, 4, or 5	Least	Less	1013	2, 4, or 5	Least	Less	1013	2, 4, or 5	Least	Less	1013	or 5
	Than				Than				Than				Than		
		Your Ta	x Is—			Your Ta	x Is—			Your Ta	x Is—			Your Ta	x Is—
	52,000				55,000				58,000				61,000		
52,000	52,050	1,382	855	55,000	55,050	1,548	928	58,000	58,050	1,713	1,002	61,000	61,050	1,879	1,075
52,050	52,100	1,385	856	55,050	55,100	1,550	929	58,050	58,100	1,716	1,003	61,050	61,100	1,882	1,076
52,100 52,450	52,150	1,387 1,390	857 858	55,100 55,150	55,150	1,553 1,556	931 932	58,100 58,150	58,150	1,719 1,722	1,004 1,005	61,100	61,150	1,885 1,887	1,078 1,079
52,150	52,200		l		55,200	1			58,200	1		61,150	61,200	1	1
52,200	52,250	1,393	860	55,200	55,250	1,559	933	58,200	58,250	1,724	1,007	61,200	61,250	1,890	1,080
52,250 52,300	52,300 52,350	1,396 1,398	861 862	55,250 55,300	55,300 55,350	1,561 1,564	934 935	58,250 58,300	58,300 58,350	1,727 1,730	1,008 1,009	61,250 61,300	61,300 61,350	1,893 1,896	1,081 1,082
52,350	52,400	1,401	863	55,350	55,400	1,567	937	58,350	58,400	1,733	1,010	61,350	61,400	1,898	1,084
52,400	52,450	1,404	864	55,400	55,450	1,570	938	58,400	58,450	1,735	1,011	61,400	61,450	1,901	1,085
52,400 52,450	52,450 52,500	1,404	866	55,400 55,450	55,450 55,500	1,570	939	58,450 58,450	58,500	1,738	1,011	61,450	61,500	1,901	1,086
52,500	52,550	1,410	867	55,500	55,550	1,575	940	58,500	58,550	1,741	1,014	61,500	61,550	1,907	1,087
52,550	52,600	1,412	868	55,550	55,600	1,578	942	58,550	58,600	1,744	1,015	61,550	61,600	1,910	1,089
52,600	52,650	1,415	869	55,600	55,650	1,581	943	58,600	58,650	1,747	1,016	61,600	61,650	1,912	1,090
52,650	52,700	1,418	871	55,650	55,700	1,584	944	58,650	58,700	1,749	1,018	61,650	61,700	1,915	1,091
52,700	52,750	1,421	872	55,700	55,750	1,586	945	58,700	58,750	1,752	1,019	61,700	61,750	1,918	1,092
52,750	52,800	1,423	873	55,750	55,800	1,589	946	58,750	58,800	1,755	1,020	61,750	61,800	1,921	1,093
52,800	52,850	1,426	874	55,800	55,850	1,592	948	58,800	58,850	1,758	1,021	61,800	61,850	1,923	1,095
52,850	52,900	1,429	875	55,850	55,900	1,595	949	58,850	58,900	1,760	1,022	61,850	61,900	1,926	1,096
52,900 52,950	52,950 53,000	1,432 1,434	877 878	55,900 55,950	55,950 56,000	1,597 1,600	950 951	58,900 58,950	58,950 59,000	1,763 1,766	1,024 1,025	61,900 61,950	61,950 62,000	1,929 1,932	1,097 1,098
	53,000	1,101	0,0		56,000	1,000	1 001	00,000	59,000	1,,,,,	1,020	01,000	62,000	1,002	1,000
53,000	53,050	1,437	879	56,000	56,050	1,603	953	59,000	59,000	1,769	1,026	62,000	62,050	1,934	1,100
53,000 53,050	53,050 53,100	1,440	880	56,000 56,050	56,050 56,100	1,603	953	59,000 59,050	59,050 59,100	1,771	1,026	62,000	62,050 62,100	1,934	1,100
53,100	53,150	1,443	882	56,100	56,150	1,608	955	59,100	59,150	1,774	1,029	62,100	62,150	1,940	1,102
53,150	53,200	1,445	883	56,150	56,200	1,611	956	59,150	59,200	1,777	1,030	62,150	62,200	1,943	1,103
53,200	53,250	1,448	884	56,200	56,250	1,614	958	59,200	59,250	1,780	1,031	62,200	62,250	1,945	1,105
53,250	53,300	1,451	885	56,250	56,300	1,617	959	59,250	59,300	1,782	1,032	62,250	62,300	1,948	1,106
53,300	53,350	1,454	886	56,300	56,350	1,619	960	59,300	59,350	1,785	1,033	62,300	62,350	1,951	1,107
53,350	53,400	1,456	888	56,350	56,400	1,622	961	59,350	59,400	1,788	1,035	62,350	62,400	1,954	1,108
53,400	53,450	1,459	889	56,400	56,450	1,625	962	59,400	59,450	1,791	1,036	62,400	62,450	1,956	1,109
53,450	53,500	1,462	890	56,450	56,500	1,628	964	59,450	59,500	1,793	1,037	62,450	62,500	1,959	1,111
53,500 53,550	53,550 53,600	1,465 1,468	891 893	56,500 56,550	56,550 56,600	1,631 1,633	965 966	59,500 59,550	59,550 59,600	1,796 1,799	1,038 1,040	62,500 62,550	62,550 62,600	1,962 1,965	1,112 1,113
			l			1				1				1	1
53,600 53,650	53,650 53,700	1,470 1,473	894 895	56,600 56,650	56,650 56,700	1,636 1,639	967 969	59,600 59,650	59,650 59,700	1,802 1,805	1,041 1,042	62,600 62,650	62,650 62,700	1,968 1,970	1,114 1,116
53,700	53,750	1,476	896	56,700	56,750	1,642	970	59,700	59,750	1,807	1,042	62,700	62,750	1,973	1,117
53,750	53,800	1,479	897	56,750	56,800	1,644	971	59,750	59,800	1,810	1,044	62,750	62,800	1,976	1,118
53,800	53,850	1,481	899	56,800	56,850	1,647	972	59,800	59,850	1,813	1,046	62,800	62,850	1,979	1,119
53,850	53,900	1,484	900	56,850	56,900	1,650	973	59,850	59,900	1,816	1,047	62,850	62,900	1,981	1,120
53,900	53,950	1,487	901	56,900	56,950	1,653	975	59,900	59,950	1,818	1,048	62,900	62,950	1,984	1,122
53,950	54,000	1,490	902	56,950	57,000	1,655	976	59,950	60,000	1,821	1,049	62,950	63,000	1,987	1,123
	54,000				57,000				60,000				63,000		
54,000	54,050	1,492	904	57,000 57,050	57,050 57,400	1,658	977	60,000	60,050	1,824	1,051	63,000	63,050	1,990	1,124
54,050 54,100	54,100 54,150	1,495 1,498	905 906	57,050 57,100	57,100 57,150	1,661 1,664	978 980	60,050 60,100	60,100 60,150	1,827 1,829	1,052 1,053	63,050 63,100	63,100 63,150	1,992 1,995	1,125 1,127
54,100 54,150	54,150 54,200	1,496	906	57,100 57,150	57,150 57,200	1,666	981	60,100	60,200	1,832	1,053	63,150	63,200	1,995	1,127
54,200	54,250	1,503	909	57,200	57,250	1,669	982	60,200	60,250	1,835	1,056	63,200	63,250	2,001	1,129
54,200 54,250	54,250 54,300	1,503	909	57,200 57,250	57,250 57,300	1,669	982	60,200	60,250 60,300	1,835	1,056	63,250	63,250 63,300	2,001	1,129
54,300	54,350	1,509	911	57,300	57,350	1,675	984	60,300	60,350	1,840	1,058	63,300	63,350	2,006	1,131
54,350	54,400	1,512	912	57,350	57,400	1,677	986	60,350	60,400	1,843	1,059	63,350	63,400	2,009	1,133
54,400	54,450	1,514	913	57,400	57,450	1,680	987	60,400	60,450	1,846	1,060	63,400	63,450	2,012	1,134
54,450	54,500	1,517	915	57,450	57,500	1,683	988	60,450	60,500	1,849	1,062	63,450	63,500	2,014	1,135
54,500	54,550	1,520	916	57,500	57,550	1,686	989	60,500	60,550	1,852	1,063	63,500	63,550	2,017	1,136
54,550	54,600	1,523	917	57,550	57,600	1,689	991	60,550	60,600	1,854	1,064	63,550	63,600	2,020	1,138
54,600	54,650	1,526	918	57,600	57,650	1,691	992	60,600	60,650	1,857	1,065	63,600	63,650	2,023	1,139
54,650	54,700	1,528	920	57,650 57,700	57,700	1,694	993	60,650	60,700	1,860	1,067	63,650	63,700	2,026	1,140
54,700 54,750	54,750 54,800	1,531 1,534	921 922	57,700 57,750	57,750 57,800	1,697 1,700	994 995	60,700 60,750	60,750 60,800	1,863 1,865	1,068 1,069	63,700 63,750	63,750 63,800	2,028 2,031	1,141 1,142
			l			1								1	
54,800 54,850	54,850 54,900	1,537 1,539	923 924	57,800 57,850	57,850 57,900	1,702 1,705	997 998	60,800 60,850	60,850	1,868	1,070 1,071	63,800	63,850 63,900	2,034 2,037	1,144 1,145
54,650 54,900	54,900 54,950	1,539	924	57,850 57,900	57,900 57,950	1,705	999	60,900	60,900 60,950	1,871 1,874	1,071	63,850 63,900	63,950	2,037	1,145
54,950	55,000	1,545	927	57,950	58,000	1,711	1,000	60,950	61,000	1,876	1,074	63,950	64,000	2,042	1,147
			•			•	•			•				•	•

	W JERSE				)) – Conti			1,61 : ::		1		Lieu			
If Line 39 (New Jerse Income) Is -		And You Checke Status L	d Filing	If Line 39 (New Jerse Income) Is	•	And You Checked Status L	d Filing	If Line 39 (New Jerse Income) Is		And You Checke Status L	d Filing	If Line 39 (New Jerse Income) Is -		And You Checke Status I	d Filing
At Least	But Less	1 or 3	2, 4, or 5	At Least	But Less	1 or 3	2, 4, or 5	At Least	But Less	1 or 3	2, 4, or 5	At Least	But Less	1 or 3	2, 4, or 5
Leasi	Than		01.5	Leasi	Than		013	Leasi	Than		01.5	Leasi	Than		1013
		Your Ta	x Is—			Your Ta	x Is—			Your Ta	x Is—			Your Ta	x Is—
64,000	64,000 64,050	2,045	1,149	67,000	67,000 67,050	2,211	1,222	70,000	70,000 70,050	2,376	1,296	73,000	73,000 73,050	2,542	1,401
64,050	64,100	2,043	1,149	67,050	67,100	2,213	1,223	70,050	70,030	2,370	1,298	73,050	73,030	2,545	1,401
64,100 64,150	64,150 64,200	2,050 2,053	1,151 1,152	67,100 67,150	67,150 67,200	2,216 2,219	1,225 1,226	70,100 70,150	70,150 70,200	2,382 2,385	1,299 1,301	73,100 73,150	73,150 73,200	2,548 2,550	1,404 1,406
64,200	64,250	2,056	1,154	67,200	67,250	2,222	1,227	70,200	70,250	2,387	1,303	73,200	73,250	2,553	1,408
64,250 64,300	64,300 64,350	2,059 2,061	1,155 1,156	67,250 67,300	67,300 67,350	2,224 2,227	1,228 1,229	70,250 70,300	70,300 70,350	2,390 2,393	1,305 1,306	73,250 73,300	73,300 73,350	2,556 2,559	1,410 1,411
64,350	64,400	2,064	1,157	67,350	67,400	2,230	1,231	70,350	70,400	2,396	1,308	73,350	73,400	2,561	1,413
64,400 64,450	64,450 64,500	2,067 2,070	1,158 1,160	67,400 67,450	67,450 67,500	2,233 2,235	1,232 1,233	70,400 70,450	70,450 70,500	2,398 2,401	1,310 1,312	73,400 73,450	73,450 73,500	2,564 2,567	1,415 1,417
64,500	64,550	2,073	1,161	67,500	67,550	2,238	1,234	70,500	70,550	2,404	1,313	73,500	73,550	2,570	1,418
64,550	64,600	2,075	1,162	67,550	67,600	2,241	1,236	70,550	70,600	2,407	1,315	73,550	73,600	2,573	1,420
64,600 64,650	64,650 64,700	2,078 2,081	1,163 1,165	67,600 67,650	67,650 67,700	2,244 2,247	1,237 1,238	70,600 70,650	70,650 70,700	2,410 2,412	1,317 1,319	73,600 73,650	73,650 73,700	2,575 2,578	1,422 1,424
64,700 64,750	64,750 64,800	2,084 2,086	1,166 1,167	67,700 67,750	67,750 67,800	2,249 2,252	1,239 1,240	70,700 70,750	70,750 70,800	2,415 2,418	1,320 1,322	73,700 73,750	73,750 73,800	2,581 2,584	1,425 1,427
64,800	64,850	2,089	1,168	67,730	67,850	2,255	1,240	70,800	70,850	2,410	1,324	73,730	73,850	2,586	1,429
64,850 64,900	64,900 64,950	2,092 2,095	1,169 1,171	67,850 67,900	67,900 67,950	2,258 2,260	1,243 1,244	70,850 70,900	70,900 70,950	2,423 2,426	1,326 1,327	73,850 73,900	73,900 73,950	2,589 2,592	1,431 1,432
64,950	65,000	2,093	1,171	67,950 67,950	68,000	2,263	1,244	70,950	71,000	2,429	1,327	73,950	74,000	2,595	1,434
	65,000				68,000				71,000				74,000		
65,000 65,050	65,050 65,100	2,100 2,103	1,173 1,174	68,000 68,050	68,050 68,100	2,266 2,269	1,247 1,248	71,000 71,050	71,050 71,100	2,432 2,434	1,331 1,333	74,000 74,050	74,050 74,100	2,597 2,600	1,436 1,438
65,100	65,150	2,106	1,176	68,100	68,150	2,271	1,249	71,100	71,150	2,437	1,334	74,100	74,150	2,603	1,439
65,150	65,200	2,108	1,177	68,150	68,200	2,274	1,250	71,150	71,200	2,440	1,336	74,150	74,200	2,606	1,441
65,200 65,250	65,250 65,300	2,111 2,114	1,178 1,179	68,200 68,250	68,250 68,300	2,277 2,280	1,252 1,253	71,200 71,250	71,250 71,300	2,443 2,445	1,338 1,340	74,200 74,250	74,250 74,300	2,608 2,611	1,443 1,445
65,300	65,350	2,117	1,180	68,300	68,350	2,282	1,254	71,300	71,350	2,448	1,341	74,300	74,350	2,614	1,446
65,350 65,400	65,400 65,450	2,119	1,182 1,183	68,350 68,400	68,400 68,450	2,285 2,288	1,255 1,256	71,350 71,400	71,400 71,450	2,451	1,343 1,345	74,350 74,400	74,400 74,450	2,617 2,619	1,448 1,450
65,450	65,500	2,125	1,184	68,450	68,500	2,291	1,258	71,450	71,500	2,456	1,347	74,450	74,500	2,622	1,452
65,500 65,550	65,550 65,600	2,128 2,131	1,185 1,187	68,500 68,550	68,550 68,600	2,294 2,296	1,259 1,260	71,500 71,550	71,550 71,600	2,459 2,462	1,348 1,350	74,500 74,550	74,550 74,600	2,625 2,628	1,453 1,455
65,600	65,650	2,133	1,188	68,600	68,650	2,299	1,261	71,600	71,650	2,465	1,352	74,600	74,650	2,631	1,457
65,650	65,700	2,136	1,189	68,650	68,700	2,302	1,263	71,650	71,700	2,468	1,354	74,650	74,700	2,633	1,459
65,700 65,750	65,750 65,800	2,139 2,142	1,190 1,191	68,700 68,750	68,750 68,800	2,305 2,307	1,264 1,265	71,700 71,750	71,750 71,800	2,470 2,473	1,355 1,357	74,700 74,750	74,750 74,800	2,636 2,639	1,460 1,462
65,800	65,850	2,144	1,193	68,800	68,850	2,310	1,266	71,800	71,850	2,476	1,359	74,800	74,850	2,642	1,464
65,850 65,900	65,900 65,950	2,147 2,150	1,194	68,850 68,900	68,900 68,950	2,313 2,316	1,267	71,850	71,900	2,479	1,361	74,850	74,900	2,644	1,466
65,950 65,950	66,000	2,153	1,195 1,196	68,950	69,000	2,318	1,269 1,270	71,900 71,950	71,950 72,000	2,481 2,484	1,362 1,364	74,900 74,950	74,950 75,000	2,647 2,650	1,467 1,469
	66,000				69,000				72,000				75,000		
66,000 66,050	66,050 66,100	2,155 2,158	1,198 1,199	69,000 69,050	69,050 69,100	2,321 2,324	1,271 1,272	72,000 72,050	72,050 72,100	2,487 2,490	1,366 1,368	75,000 75,050	75,050 75,100	2,653 2,656	1,471 1,473
66,100 66,150	66,150 66,200	2,161 2,164	1,200 1,201	69,100 69,150	69,150 69,200	2,327 2,329	1,274 1,275	72,100 72,150	72,150 72,200	2,492 2,495	1,369 1,371	75,100 75,150	75,150 75,200	2,659 2,662	1,474 1,476
66,200	66,250	2,164	1,201	69,200	69,250	2,332	1,275	72,130	72,250	2,493	1,371	75,190	75,250 75,250	2,666	1,478
66,250	66,300	2,169	1,204	69,250	69,300	2,335	1,277	72,250	72,300	2,501	1,375	75,250	75,300	2,669	1,480
66,300 66,350	66,350 66,400	2,172 2,175	1,205 1,206	69,300 69,350	69,350 69,400	2,338 2,340	1,278 1,280	72,300 72,350	72,350 72,400	2,503 2,506	1,376 1,378	75,300 75,350	75,350 75,400	2,672 2,675	1,481 1,483
66,400	66,450	2,177	1,207	69,400	69,450	2,343	1,281	72,400	72,450	2,509	1,380	75,400	75,450	2,678	1,485
66,450 66,500	66,500 66,550	2,180 2,183	1,209 1,210	69,450 69,500	69,500 69,550	2,346 2,349	1,282 1,283	72,450 72,500	72,500 72,550	2,512 2,515	1,382 1,383	75,450 75,500	75,500 75,550	2,682 2,685	1,487 1,488
66,550	66,600	2,186	1,210	69,550	69,600	2,349	1,285	72,550	72,600	2,513	1,385	75,550	75,600	2,688	1,490
66,600	66,650	2,189	1,212	69,600	69,650	2,354	1,286	72,600	72,650	2,520	1,387	75,600	75,650	2,691	1,492
66,650 66,700	66,700 66,750	2,191 2,194	1,214 1,215	69,650 69,700	69,700 69,750	2,357 2,360	1,287 1,288	72,650 72,700	72,700 72,750	2,523 2,526	1,389 1,390	75,650 75,700	75,700 75,750	2,694 2,697	1,494 1,495
66,750	66,800	2,197	1,216	69,750	69,800	2,363	1,289	72,750	72,800	2,528	1,392	75,750	75,800	2,701	1,497
66,800 66,850	66,850 66,900	2,200	1,217	69,800 69,850	69,850 69,900	2,365 2,368	1,291 1,292	72,800 72,850	72,850 72,900	2,531 2,534	1,394	75,800 75,850	75,850 75,900	2,704	1,499
66,900	66,900 66,950	2,202 2,205	1,218 1,220	69,850 69,900	69,900 69,950	2,368	1,293	72,850 72,900	72,900 72,950	2,534	1,396 1,397	75,850 75,900	75,900 75,950	2,707 2,710	1,501 1,502
66,950	67,000	2,208	1,221	69,950	70,000	2,374	1,294	72,950	73,000	2,539	1,399	75,950	76,000	2,713	1,504

2014 NE	W JERSE	_			)) – Conti										
If Line 39	. Tow-bl	And You		If Line 39	v Tavelii	And You		If Line 39	Townskii	And You		If Line 39	Tax-bl-	And You	
(New Jersey Income) Is -		Checke Status L	_	(New Jerse Income) Is		Checked Status L		(New Jerse Income) Is		Checke Status L		(New Jerse Income) Is		Checke Status I	-
At	But	1 or 3	2, 4,	At	But	1 or 3	2, 4,	At	But	1 or 3	2, 4,	At	But	1 or 3	2, 4,
Least	Less	"	or 5	Least	Less	3, 3	or 5	Least	Less	' ' '	or 5	Least	Less		or 5
	Than	l.,	l		Than	l.,	l		Than	<b>I</b>	l		Than	I	l
		Your Ta	x Is—			Your Ta	x Is—			Your Ta	x Is—			Your Ta	x Is—
	76,000				79,000				82,000				85,000		
76,000	76,050	2,717	1,506	79,000	79,050	2,908	1,611	82,000	82,050	3,099	1,757	85,000	85,050	3,290	1,923
76,050 76,100	76,100 76,150	2,720 2,723	1,508 1,509	79,050 79,100	79,100 79,150	2,911 2,914	1,613 1,614	82,050 82,100	82,100 82,150	3,102 3,105	1,760 1,762	85,050 85,100	85,100 85,150	3,293 3,296	1,925 1,928
76,150	76,200	2,726	1,511	79,150	79,200	2,917	1,616	82,150	82,200	3,108	1,765	85,150	85,200	3,299	1,931
76,200	76,250	2,729	1,513	79,200	79,250	2,920	1,618	82,200	82,250	3,111	1,768	85,200	85,250	3,303	1,934
76,250	76,300	2,732	1,515	79,250	79,300	2,924	1,620	82,250	82,300	3,115	1,771	85,250	85,300	3,306	1,934
76,300	76,350	2,736	1,516	79,300	79,350	2,927	1,621	82,300	82,350	3,118	1,773	85,300	85,350	3,309	1,939
76,350	76,400	2,739	1,518	79,350	79,400	2,930	1,623	82,350	82,400	3,121	1,776	85,350	85,400	3,312	1,942
76,400	76,450	2,742	1,520	79,400	79,450	2,933	1,625	82,400	82,450	3,124	1,779	85,400	85,450	3,315	1,945
76,450	76,500	2,745	1,522	79,450	79,500	2,936	1,627	82,450	82,500	3,127	1,782	85,450	85,500	3,319	1,947
76,500 76,550	76,550 76,600	2,748 2,752	1,523 1,525	79,500 79,550	79,550 79,600	2,939 2,943	1,628 1,630	82,500 82,550	82,550 82,600	3,131 3,134	1,785 1,787	85,500 85,550	85,550 85,600	3,322 3,325	1,950 1,953
	· ·		l												
76,600 76,650	76,650 76,700	2,755 2,758	1,527 1,529	79,600 79,650	79,650 79,700	2,946 2,949	1,632 1,634	82,600 82,650	82,650 82,700	3,137 3,140	1,790 1,793	85,600 85,650	85,650 85,700	3,328 3,331	1,956 1,959
76,700	76,750 76,750	2,761	1,530	79,700	79,750	2,952	1,635	82,700	82,750	3,143	1,796	85,700	85,750	3,334	1,961
76,750	76,800	2,764	1,532	79,750	79,800	2,955	1,637	82,750	82,800	3,147	1,798	85,750	85,800	3,338	1,964
76,800	76,850	2,768	1,534	79,800	79,850	2,959	1,639	82,800	82,850	3,150	1,801	85,800	85,850	3,341	1,967
76,850	76,900	2,771	1,536	79,850	79,900	2,962	1,641	82,850	82,900	3,153	1,804	85,850	85,900	3,344	1,970
76,900	76,950	2,774	1,537	79,900	79,950	2,965	1,642	82,900	82,950	3,156	1,807	85,900	85,950	3,347	1,972
76,950	77,000	2,777	1,539	79,950	80,000	2,968	1,644	82,950	83,000	3,159	1,809	85,950	86,000	3,350	1,975
	77,000	1 0 700	1		80,000	1 0 0=4	1 4 9 4 9		83,000	1 0 400	1 0 1 0		86,000	10054	1 4 0 7 0
77,000 77,050	77,050 77,100	2,780 2,783	1,541 1,543	80,000 80,050	80,050 80,100	2,971 2,975	1,646 1,649	83,000 83,050	83,050 83,100	3,162 3,166	1,812 1,815	86,000 86,050	86,050 86,100	3,354 3,357	1,978 1,981
77,100	77,150	2,787	1,544	80,100	80,150	2,978	1,652	83,100	83,150	3,169	1,818	86,100	86,150	3,360	1,983
77,150	77,200	2,790	1,546	80,150	80,200	2,981	1,655	83,150	83,200	3,172	1,820	86,150	86,200	3,363	1,986
77,200	77,250	2,793	1,548	80,200	80,250	2,984	1,657	83,200	83,250	3,175	1,823	86,200	86,250	3,366	1,989
77,250	77,300	2,796	1,550	80,250	80,300	2,987	1,660	83,250	83,300	3,178	1,826	86,250	86,300	3,369	1,992
77,300	77,350	2,799	1,551	80,300	80,350	2,990	1,663	83,300	83,350	3,182	1,829	86,300	86,350	3,373	1,994
77,350	77,400	2,803	1,553	80,350	80,400	2,994	1,666	83,350	83,400	3,185	1,831	86,350	86,400	3,376	1,997
77,400	77,450	2,806	1,555	80,400	80,450	2,997	1,668	83,400	83,450	3,188	1,834	86,400	86,450	3,379	2,000
77,450 77,500	77,500 77,550	2,809 2,812	1,557	80,450 80,500	80,500 80,550	3,000 3,003	1,671 1,674	83,450 83,500	83,500 83,550	3,191 3,194	1,837 1,840	86,450 86,500	86,500 86,550	3,382 3,385	2,003 2,006
77,500 77,550	77,600	2,815	1,558 1,560	80,550 80,550	80,600	3,003	1,674	83,550	83,600	3,194	1,843	86,550	86,600	3,389	2,008
77,600	77,650	2,818	1,562	80,600	80,650	3,010	1,680	83,600	83,650	3,201	1,845	86,600	86,650	3,392	2,011
77,650 77,650	77,700	2,822	1,562	80,650	80,700	3,010	1,682	83,650	83,700	3,201	1,848	86,650	86,700	3,395	2,011
77,700	77,750	2,825	1,565	80,700	80,750	3,016	1,685	83,700	83,750	3,207	1,851	86,700	86,750	3,398	2,017
77,750	77,800	2,828	1,567	80,750	80,800	3,019	1,688	83,750	83,800	3,210	1,854	86,750	86,800	3,401	2,019
77,800	77,850	2,831	1,569	80,800	80,850	3,022	1,691	83,800	83,850	3,213	1,856	86,800	86,850	3,405	2,022
77,850	77,900	2,834	1,571	80,850	80,900	3,025	1,693	83,850	83,900	3,217	1,859	86,850	86,900	3,408	2,025
77,900 77,950	77,950 78,000	2,838 2,841	1,572 1,574	80,900 80,950	80,950 81,000	3,029 3,032	1,696 1,699	83,900 83,950	83,950 84,000	3,220 3,223	1,862 1,865	86,900 86,950	86,950 87,000	3,411 3,414	2,028 2,030
11,000	78,000	2,041	1,074	50,550	81,000	0,002	1,000	55,550	•	1 0,220	1,000	30,330	87,000	J,714	2,000
78,000	78,000	2,844	1,576	81,000	81,000	3,035	1,702	84,000	84,000 84,050	3,226	1,867	87,000	87,000	3,417	2,033
78,000 78,050	78,100	2,847	1,578	81,050	81,100	3,038	1,702	84,050	84,100	3,229	1,870	87,000 87,050	87,100	3,420	2,035
78,100	78,150	2,850	1,579	81,100	81,150	3,041	1,707	84,100	84,150	3,233	1,873	87,100	87,150	3,424	2,039
78,150	78,200	2,853	1,581	81,150	81,200	3,045	1,710	84,150	84,200	3,236	1,876	87,150	87,200	3,427	2,041
78,200	78,250	2,857	1,583	81,200	81,250	3,048	1,713	84,200	84,250	3,239	1,878	87,200	87,250	3,430	2,044
78,250	78,300	2,860	1,585	81,250	81,300	3,051	1,715	84,250	84,300	3,242	1,881	87,250	87,300	3,433	2,047
78,300 78,350	78,350 78,400	2,863 2,866	1,586 1,588	81,300 81,350	81,350 81,400	3,054 3,057	1,718 1,721	84,300 84,350	84,350 84,400	3,245 3,248	1,884 1,887	87,300 87,350	87,350 87,400	3,436 3,440	2,050 2,052
78,400 78,450	78,450 78,500	2,869 2,873	1,590 1,592	81,400 81,450	81,450 81,500	3,061 3,064	1,724 1,726	84,400 84,450	84,450 84,500	3,252 3,255	1,889 1,892	87,400 87,450	87,450 87,500	3,443 3,446	2,055 2,058
78,500	78,550 78,550	2,876	1,592	81,500	81,550	3,067	1,720	84,500	84,550	3,258	1,895	87,500	87,550 87,550	3,449	2,056
78,550	78,600	2,879	1,595	81,550	81,600	3,070	1,732	84,550	84,600	3,261	1,898	87,550	87,600	3,452	2,064
78,600	78,650	2,882	1,597	81,600	81,650	3,073	1,735	84,600	84,650	3,264	1,901	87,600	87,650	3,455	2,066
78,650	78,700	2,885	1,599	81,650	81,700	3,076	1,738	84,650	84,700	3,268	1,903	87,650	87,700	3,459	2,069
78,700	78,750	2,889	1,600	81,700	81,750	3,080	1,740	84,700	84,750	3,271	1,906	87,700	87,750	3,462	2,072
78,750	78,800	2,892	1,602	81,750	81,800	3,083	1,743	84,750	84,800	3,274	1,909	87,750	87,800	3,465	2,075
78,800	78,850	2,895	1,604	81,800	81,850	3,086	1,746	84,800	84,850	3,277	1,912	87,800	87,850	3,468	2,077
78,850 78,900	78,900 78,950	2,898 2,901	1,606 1,607	81,850 81,900	81,900 81,950	3,089 3,092	1,749 1,751	84,850 84,900	84,900 84,950	3,280 3,283	1,914 1,917	87,850 87,900	87,900 87,950	3,471 3,475	2,080 2,083
78,950 78,950	79,000	2,901	1,607	81,950	82,000	3,092	1,751	84,950	85,000	3,287	1,917	87,950 87,950	88,000	3,478	2,086
	,			. ,	,			,	,			, ,	,		

2014 NE	W JEKSE				) – Conti					1.		T			
If Line 39 (New Jerse Income) Is -		And You Checker Status L	d Filing	If Line 39 (New Jerse) Income) Is -		And You Checked Status L	d Filing	If Line 39 (New Jerse Income) Is		And You Checke Status L	d Filing	If Line 39 (New Jerse Income) Is		And You Checke Status I	d Filing
At	But	1 or 3	2, 4,	At	But	1 or 3	2, 4,	At	But	1 or 3	2, 4,	At	But	1 or 3	2, 4,
Least	Less Than		or 5	Least	Less Than		or 5	Least	Less Than		or 5	Least	Less Than		or 5
		Your Ta	x Is—			Your Ta	x Is—			Your Ta	x Is—			Your Ta	x Is—
	88,000	1 0 404		04.000	91,000	1 0 070	10054	04.000	94,000	1 0 000	0.400	07.000	97,000	1 4 05 4	1 0 500
88,000 88,050	88,050 88,100	3,481 3,484	2,088 2,091	91,000 91,050	91,050 91,100	3,672 3,675	2,254 2,257	94,000 94,050	94,050 94,100	3,863 3,866	2,420 2,423	97,000 97,050	97,050 97,100	4,054 4,057	2,586 2,588
88,100	88,150	3,487	2,094	91,100	91,150	3,678	2,260	94,100	94,150	3,870	2,425	97,100	97,150	4,061	2,591
88,150	88,200	3,490	2,097	91,150	91,200	3,682	2,262	94,150	94,200	3,873	2,428	97,150	97,200	4,064	2,594
88,200 88,250	88,250 88,300	3,494 3,497	2,099 2,102	91,200 91,250	91,250 91,300	3,685 3,688	2,265 2,268	94,200 94,250	94,250 94,300	3,876 3,879	2,431 2,434	97,200 97,250	97,250 97,300	4,067 4,070	2,597 2,599
88,300	88,350	3,500	2,105	91,300	91,350	3,691	2,271	94,300	94,350	3,882	2,436	97,300	97,350	4,073	2,602
88,350	88,400	3,503	2,108	91,350	91,400	3,694	2,273	94,350	94,400	3,885	2,439	97,350	97,400	4,077	2,605
88,400 88,450	88,450 88,500	3,506 3,510	2,110 2,113	91,400 91,450	91,450 91,500	3,698 3,701	2,276 2,279	94,400 94,450	94,450 94,500	3,889 3,892	2,442 2,445	97,400 97,450	97,450 97,500	4,080 4,083	2,608 2,610
88,500	88,550	3,513	2,116	91,500	91,550	3,704	2,282	94,500	94,550	3,895	2,448	97,500	97,550	4,086	2,613
88,550	88,600	3,516	2,119	91,550	91,600	3,707	2,285	94,550	94,600	3,898	2,450	97,550	97,600	4,089	2,616
88,600 88,650	88,650 88,700	3,519 3,522	2,122 2,124	91,600 91,650	91,650 91,700	3,710 3,713	2,287 2,290	94,600 94,650	94,650 94,700	3,901 3,905	2,453 2,456	97,600 97,650	97,650 97,700	4,092 4,096	2,619 2,622
88,700	88,750	3,526	2,127	91,700	91,750	3,717	2,293	94,700	94,750	3,908	2,459	97,700	97,750	4,099	2,624
88,750	88,800	3,529	2,130	91,750	91,800	3,720	2,296	94,750	94,800	3,911	2,461	97,750	97,800	4,102	2,627
88,800 88,850	88,850 88,900	3,532 3,535	2,133 2,135	91,800 91,850	91,850 91,900	3,723 3,726	2,298 2,301	94,800 94,850	94,850 94,900	3,914 3,917	2,464 2,467	97,800 97,850	97,850 97,900	4,105 4,108	2,630 2,633
88,900	88,950	3,538	2,138	91,900	91,950	3,729	2,304	94,900	94,950	3,920	2,470	97,900	97,950	4,112	2,635
88,950	89,000	3,541	2,141	91,950	92,000	3,733	2,307	94,950	95,000	3,924	2,472	97,950	98,000	4,115	2,638
89,000	89,000 89,050	3,545	2,144	92,000	92,000	3,736	2,309	95,000	95,000 95,050	3,927	2,475	98,000	98,000 98,050	4,118	2,641
89,050	89,100	3,548	2,146	92,050	92,100	3,739	2,312	95,050	95,100	3,930	2,478	98,050	98,100	4,121	2,644
89,100 89,150	89,150 89,200	3,551 3,554	2,149 2,152	92,100 92,150	92,150 92,200	3,742 3,745	2,315 2,318	95,100 95,150	95,150 95,200	3,933 3,936	2,481 2,483	98,100 98,150	98,150 98,200	4,124 4,127	2,646 2,649
89,200	89,250	3,557	2,155	92,200	92,250	3,748	2,320	95,200	95,250	3,940	2,486	98,200	98,250	4,131	2,652
89,250	89,300	3,561	2,157	92,250	92,300	3,752	2,323	95,250	95,300	3,943	2,489	98,250	98,300	4,134	2,655
89,300 89,350	89,350 89,400	3,564 3,567	2,160 2,163	92,300 92,350	92,350 92,400	3,755 3,758	2,326 2,329	95,300 95,350	95,350 95,400	3,946 3,949	2,492 2,494	98,300 98,350	98,350 98,400	4,137 4,140	2,657 2,660
89,400	89,450	3,570	2,166	92,400	92,450	3,761	2,331	95,400	95,450	3,952	2,497	98,400	98,450	4,143	2,663
89,450	89,500	3,573	2,168	92,450	92,500	3,764	2,334	95,450	95,500	3,956	2,500	98,450	98,500	4,147	2,666
89,500 89,550	89,550 89,600	3,576 3,580	2,171 2,174	92,500 92,550	92,550 92,600	3,768 3,771	2,337 2,340	95,500 95,550	95,550 95,600	3,959 3,962	2,503 2,506	98,500 98,550	98,550 98,600	4,150 4,153	2,669 2,671
89,600	89,650	3,583	2,177	92,600	92,650	3,774	2,343	95,600	95,650	3,965	2,508	98,600	98,650	4,156	2,674
89,650	89,700	3,586	2,180	92,650	92,700	3,777	2,345	95,650	95,700	3,968	2,511	98,650	98,700	4,159	2,677
89,700 89,750	89,750 89,800	3,589 3,592	2,182 2,185	92,700 92,750	92,750 92,800	3,780 3,784	2,348 2,351	95,700 95,750	95,750 95,800	3,971 3,975	2,514 2,517	98,700 98,750	98,750 98,800	4,163 4,166	2,680 2,682
89,800	89,850	3,596	2,188	92,800	92,850	3,787	2,354	95,800	95,850	3,978	2,519	98,800	98,850	4,169	2,685
89,850	89,900	3,599	2,191	92,850	92,900	3,790	2,356	95,850	95,900	3,981	2,522	98,850	98,900	4,172	2,688
89,900 89,950	89,950 90,000	3,602 3,605	2,193 2,196	92,900 92,950	92,950 93,000	3,793 3,796	2,359 2,362	95,900 95,950	95,950 96,000	3,984 3,987	2,525 2,528	98,900 98,950	98,950 99,000	4,175 4,178	2,691 2,693
	90,000	1 -,	,	,,,,,,,,,,,,,,,,,,,,,,,,,,,,,,,,,,,,,,,	93,000	.,	,	,	96,000	1 -/	, , ,	,	99,000	, -	,
90,000	90,050	3,608	2,199	93,000	93,050	3,799	2,365	96,000	96,050	3,991	2,530	99,000	99,050	4,182	2,696
90,050 90,100	90,100 90,150	3,612 3,615	2,202 2,204	93,050 93,100	93,100 93,150	3,803 3,806	2,367 2,370	96,050 96,100	96,100 96,150	3,994 3,997	2,533 2,536	99,050 99,100	99,100 99,150	4,185 4,188	2,699 2,702
90,150	90,200	3,618	2,207	93,150	93,200	3,809	2,373	96,150	96,200	4,000	2,539	99,150	99,200	4,191	2,704
90,200	90,250	3,621	2,210	93,200	93,250	3,812	2,376	96,200	96,250	4,003	2,541	99,200	99,250	4,194	2,707
90,250 90,300	90,300 90,350	3,624 3,627	2,213 2,215	93,250 93,300	93,300 93,350	3,815 3,819	2,378 2,381	96,250 96,300	96,300 96,350	4,006 4,010	2,544 2,547	99,250 99,300	99,300 99,350	4,198 4,201	2,710 2,713
90,350	90,400	3,631	2,218	93,350	93,400	3,822	2,384	96,350	96,400	4,013	2,550	99,350	99,400	4,204	2,715
90,400	90,450	3,634	2,221	93,400	93,450	3,825	2,387	96,400	96,450	4,016	2,552	99,400	99,450	4,207	2,718
90,450 90,500	90,500 90,550	3,637 3,640	2,224 2,227	93,450 93,500	93,500 93,550	3,828 3,831	2,389 2,392	96,450 96,500	96,500 96,550	4,019 4,022	2,555 2,558	99,450 99,500	99,500 99,550	4,210 4,213	2,721 2,724
90,550	90,600	3,643	2,229	93,550	93,600	3,834	2,395	96,550	96,600	4,026	2,561	99,550	99,600	4,217	2,727
90,600	90,650	3,647	2,232	93,600	93,650	3,838	2,398	96,600	96,650	4,029	2,564	99,600	99,650	4,220	2,729
90,650 90,700	90,700 90,750	3,650 3,653	2,235 2,238	93,650 93,700	93,700 93,750	3,841 3,844	2,401 2,403	96,650 96,700	96,700 96,750	4,032 4,035	2,566 2,569	99,650 99,700	99,700 99,750	4,223 4,226	2,732 2,735
90,750	90,800	3,656	2,240	93,750	93,800	3,847	2,406	96,750	96,800	4,038	2,572	99,750	99,800	4,229	2,738
90,800	90,850	3,659	2,243	93,800	93,850	3,850	2,409	96,800	96,850	4,042	2,575	99,800	99,850	4,233	2,740
90,850 90,900	90,900 90,950	3,662 3,666	2,246 2,249	93,850 93,900	93,900 93,950	3,854 3,857	2,412 2,414	96,850 96,900	96,900 96,950	4,045 4,048	2,577 2,580	99,850 99,900	99,900 99,950	4,236 4,239	2,743 2,746
90,950	91,000	3,669	2,251	93,950	94,000	3,860	2,417	96,950	97,000	4,051	2,583	99,950	100,000	4,242	2,749

# New Jersey Tax Rate Schedules 2014

FILING STATUS: Single Table A

Married/CU partner, filing separate return

	Enter		
Over But not over		Multiply Line 39 by:	Subtract Your Tax
But not over			
\$ 20,000		× .014 =	\$ 0 =
\$ 35,000		× .0175 =	- \$ 70.00 =
\$ 40,000		× .035 =	- \$ 682.50 =
\$ 75,000		× .05525 =	- \$ 1,492.50 =
\$500,000		× .0637 =	\$ 2,126.25 =
and over		× .0897 =	- \$15,126.25 =
	But not over \$ 20,000 \$ 35,000 \$ 40,000 \$ 75,000 \$500,000	But not over \$ 20,000 \$ 35,000 \$ 40,000 \$ 75,000 \$500,000	But not over \$ 20,000

FILING STATUS: Married/CU couple, filing joint return Table B

Head of household

Qualifying widow(er)/surviving CU partner

		STEP 1	STEP 2		STEP 3	
If Taxable Incom	ne (Line 39) is:	Enter Line 39	Multiply Line 39 by:	;	Subtract	Your Tax
Over	But not over					
\$ 0	\$ 20,000		× .014 =	=	- \$ 0 =	
\$ 20,000	\$ 50,000		× .0175 =	=	\$ 70.00 =	
\$ 50,000	\$ 70,000		× .0245 =	=	\$ 420.00 =	
\$ 70,000	\$ 80,000		× .035 =	=	- \$ 1,154.50 =	
\$ 80,000	\$150,000		× .05525 =	=	- \$ 2,775.00 =	
\$150,000	\$500,000		× .0637 =	=	- \$ 4,042.50 =	
\$500,000	and over		× .0897 =	=	\$17,042.50 =	

#### When You Need Information...

#### by phone...

Call our Automated Tax Information System 1-800-323-4400 — (within NJ, NY, PA, DE, and MD) or 609-826-4400. Touch-tone phones only.

- Listen to recorded tax information on many topics.
- Order certain forms and publications through our message system.
- Get information on 2014 refunds from ARIS, our Automated Refund Inquiry System, 7 days a week (hours may vary).

#### **Contact our Customer Service Center**

**609-292-6400** — Speak directly to a Division of Taxation representative for tax information and assistance, 8:30 a.m. to 4:30 p.m., Monday through Friday (except holidays).

**Text Telephone Service (TTY/TDD) for Hard-of-Hearing Users 1-800-286-6613** — (toll-free within NJ, NY, PA, DE, and MD) **or 609-984-7300.** These numbers are accessible *only* from TTY devices.

- Submit a text message on any New Jersey tax matter.
- Receive a reply through NJ Relay Services (711).

#### online...

#### Visit the New Jersey Division of Taxation Home Page

Many State tax forms and publications are available on our website. Access the Division's home page at:

#### www.state.nj.us/treasury/taxation/

You can also reach us by email with general State tax questions at: nj.taxation@treas.nj.gov

Do not include confidential information such as social security or Federal tax identification numbers, liability or payment amounts, dates of birth, or bank account numbers in your email.

Subscribe to *NJ Tax E-News*, the Division of Taxation's online information service, at:

www.state.nj.us/treasury/taxation/listservice.shtml

#### in person...

#### Visit a New Jersey Division of Taxation Regional Office

Regional offices provide individual assistance at various locations throughout the State. Call the Automated Tax Information System or visit our home page for the address of the regional office nearest you.

#### To Get Forms...

- Call New Jersey's Forms Request System at 1-800-323-4400 (within NJ, NY, PA, DE, and MD) or 609-826-4400. Touch-tone phones only.
- Visit our website at:

Who Can Help...

#### www.state.nj.us/treasury/taxation/forms.shtml

- Dial NJ TaxFax at 609-826-4500 from your fax machine's phone.
   NOTE: Effective June 1, 2015, the NJ TaxFax Service will be discontinued.
- Write to: NJ Division of Taxation Taxpayer Forms Services PO Box 269

#### Trenton, NJ 08695-0269

Trained volunteers in the VITA (Volunteer Income Tax Assistance) and TCE (Tax Counseling for the Elderly) Programs are available to help prepare both Federal and State returns at locations throughout New Jersey. For the location nearest you, contact the Division's Customer Service Center at 609-292-6400 or the Internal Revenue Service.

#### New Jersey Earned Income Tax Credit...

**Call the Customer Service Center** 

**609-292-6400** — For information, 8:30 a.m. to 4:30 p.m., Monday through Friday (except holidays).

#### NJ TaxTalk

TaxTalk is the portion of the Automated Tax Information System (ATIS) that provides recorded information to callers on a variety of New Jersey tax topics. Callers will have the opportunity, after certain topics, to request a form or publication pertaining to that topic. TaxTalk is available 24 hours a day, 7 days a week.

Select the 3-digit number of the topic you want to hear. Then from a Touchtone phone call 1-800-323-4400 (within NJ, NY, PA, DE, and MD) or 609-826-4400. Have paper and pencil available to take notes. Additional topics may become available after the printing of this booklet.

## NJ INCOME TAX INFORMATION FOR INDIVIDUALS

#### Filing Your New Jersey Return

- 100 Who Must File
- Military Personnel Resident Defined& Income Tax Filing Requirements
- 102 Military Personnel Nonresident Defined & Income Tax Filing Requirements
- 103 How and When to File an Extension
- 104 Military Extensions
- 105 How and When to Amend
- 106 Penalties, Interest & Collection Fees
- 108 Who is Required to Make Estimated Tax Payments
- 110 Interest on Underpayment of Estimated Tax Payments

#### TaxTalk — Topic Codes

- 112 Pennsylvania Residents Working in New Jersey/New Jersey Residents Working in Pennsylvania
- 114 Nonresidents
- 115 Nonresidents: Estimated Tax on Income From the Sale or Transfer of New Jersey Real Estate
- 116 Mailing Your Return With Refunds or No Tax Due
- 118 Mailing Your Return With Payments
  Due
- Mailing Your Property TaxApplications Only (Without NJ-1040 Tax Returns)
- 120 How to Pay

#### **Completing Your New Jersey Return**

- 121 Social Security Number
- 122 Filing Status
- 123 Civil Union Partners
- 124 Part-Year Residents
- 128 Deceased Taxpayers
- 130 Personal Exemptions
- 131 Domestic Partnership Exemption
- 132 Dependent Exemptions
- 133 Dependents Attending Colleges Exemptions
- 134 New Jersey Earned Income Tax Credit
- 135 Property Tax Deduction or Credit
- 136 Deductions
- 138 Reporting Wages
- 140 Nontaxable Income
- 142 Reporting Capital Gain Income

continued

- 143 Reporting a Gain From the Sale of a Principal Residence
- 144 Reporting Net Profits From Your Business
- 145 Reporting Distributive Share of Partnership Income
- 146 Reporting Net Pro Rata Share of S Corporation Income
- 147 Use Tax Due on Out-of-State Purchases
- 148 Withholdings and Payments
- 150 Claiming Credit for Income or Wage Tax Paid to Another Jurisdiction
- 152 Claiming Excess Unemployment and Disability

#### **Pension and IRA Information**

- 154 Pension Income
- 156 Pension Exclusion
- 157 Employer Post-Retirement Contributions to Section 403(b) Plan
- 158 IRA Distributions
- 160 Establishing Your Roth IRA
- 162 Qualified Distributions From a Roth IRA
- 164 Nonqualified Distributions From a Roth IRA

## NJ PROPERTY TAX RELIEF PROGRAMS

#### **Homestead Benefit**

- 228 General Information on the Homestead Benefit for Homeowners
- 231 Homestead Benefit Amounts for Homeowners
- 233 How to Check the Status of Your Homestead Benefit

## Senior Freeze/Property Tax Reimbursement

- 216 General Information on the Senior Freeze/Property Tax Reimbursement
- 218 Eligibility Requirements
- 220 How to Apply for a Senior Freeze/ Property Tax Reimbursement

#### **Property Tax Deduction or Credit**

224 General Information on the Property Tax Deduction or Credit

#### **PAPERLESS FILING PROGRAMS**

#### **New Jersey WebFile**

300 NJ WebFile

#### **New Jersey E-File**

304 NJ E-File

## NJ TAX AND FEE INFORMATION FOR BUSINESSES

#### **Business Registration**

- 400 Starting a Business in NJ
- 401 How to File Taxes and Fees by Phone or Online
- 402 Small Business Workshops
- 404 Electing S Corporation Status

410 Ending Your Tax Registration in New Jersey

## Income Tax Withholding Information for Businesses

- 412 Reporting and Remitting NJ Income Tax Withheld
- 414 Reconciling Tax Withheld With Form NJ-W-3
- 416 Employee's Withholding Allowance Certificates, Forms W-4 and NJ-W-4
- 420 Withholding New Jersey Income Taxes
- 421 Withholding New Jersey Income Taxes for Contractor Services
- 422 Penalties, Interest & Collection Fees

## Sales and Use Tax Information for Businesses

- 424 Collecting Sales Tax
- 426 Use Tax
- 428 Annual Use Tax
- 429 New Jersey Sales and Use Tax EZ File Systems for Filing Forms ST-50/ST-51
- 430 Filing Forms ST-50/ST-51
- 432 What to Do if You Don't Have a Form
- 434 Penalties. Interest & Collection Fees
- 436 Contractors
- 438 Making Mail-Order and Internet Sales
- 442 Urban Enterprise Zone

### Lease and Rental Information for Businesses

- 444 Lease and Rental Transactions
- 448 Domestic Security Fee

#### Other Fees and Taxes

- 449 9-1-1 System and Emergency Response Fee
- 451 Cosmetic Medical Procedures Gross Receipts Tax
- 454 Domestic Security Fee
- 456 Hotel/Motel State Occupancy Fee and Municipal Occupancy Tax
- 458 Litter Control Fee
- 459 Motor Vehicle Tire Fee

#### **CORPORATIONS & PARTNERSHIPS**

#### Corporations

- 501 Starting a Corporation
- 502 Filing Responsibilities
- 503 Consequences of Not Dissolving a Corporation
- 504 Tax Rates and Accounting Periods
- 506 Electing S Corporation Status

#### **Partnerships**

- 508 Partnership Information
- 510 Partnership Filing Requirements
- 511 Prepayment of Partnership Filing Fee

## INFORMATION FOR INDIVIDUALS ON SALES & USE TAX AND STATE FEES

## General Information on Sales and Use Tax for Individuals

600 General Information on Sales and Use Tax for Individuals

#### **Out-of-State Purchases**

602 Out-of-State Purchases

#### **Mail Orders and Internet Purchases**

604 Mail Orders and Internet Purchases

#### **Home Improvements**

606 Home Improvements

#### **Taxability of Leases and Rentals**

608 Taxability of Leases and Rentals

#### Other Fees and Taxes

- 609 9-1-1 System and Emergency Response Fee
- 610 Atlantic City Luxury Tax, Sales Tax, and Other Fees
- 612 Atlantic City Casino Hotel Parking Fee
- 614 Cape May County Tourism Tax and Assessment
- 615 Cosmetic Medical Procedures Gross Receipts Tax
- 618 Domestic Security Fee
- 620 Hotel/Motel State Occupancy Fee and Municipal Occupancy Tax
- 621 Motor Vehicle Tire Fee

#### OTHER NJ TAX INFORMATION

## New Jersey Division of Taxation Regional Offices

- 702 Camden Office
- 704 Fair Lawn Office
- 705 Neptune Office
- 706 Newark Office
- 708 Northfield Office
- 710 Somerville Office
- 712 Trenton Office

#### **Income Tax Refund Information**

713 How to Check the Status of Your Income Tax Refund

#### Other Ways to Contact the Division

714 Other Ways to Contact the Division

## Order Forms Through New Jersey TaxFax

716 Order Forms Through NJ TaxFax

#### Taxpayers' Bill of Rights

718 Taxpayers' Bill of Rights

## CATCH Program/Citizens Against Tax Cheats

720 CATCH Program

#### Inheritance and Estate Tax

722 Inheritance and Estate Tax

#### **Identity Theft**

726 Identity Theft

A Accounting Method 12
Address Label 14
Age, Exemption for 15
Alimony 17, 24, 28
Alternative Business Calculation
Adjustment 28
Amended Returns 12
American Red Cross – NJ Fund 4, 39
Amount You Owe 39
Annuities 20, 23
Archer MSAs 18, 28
Assembling Your Return 47
Awards, Prizes 17, 24

B Basis 44
Beneficiaries 12, 24
Blindness, Exemption for 15
Boys and Girls Clubs in New Jersey Fund
4, 39
Breast Cancer Research Fund 3, 39
Business Income 17, 20, 45

C Cafeteria Plans 18
Capital Gains and Losses 17, 20, 44
Capital Gains Distributions 20, 45
Cat and Dog Spay/Neuter Fund 4, 39
Child Support 18, 24, 28
Children's Trust Fund 3, 39
Civil Unions 14
Collection Fees 12
Common Mistakes 6
Community Food Pantry Fund 4, 39
Commuter Transportation Benefits 18
County/Municipality Code 14, 32, 48
Credit for Taxes Paid to Other Jurisdictions 35, 40
Credit From 2013 Return 37

Deceased Taxpayers 11, 24
Dependents 15
Disability—
Exemption for 15
Income 18, 21
Disability Insurance Contributions, Excess
Withheld 38
Dividends 17, 20
Domestic Partnership 15
Domicile 5
Drug Abuse Education Fund 3, 39

E Early Retirement Benefits 20
Earned Income Tax Credit 38
Electronic Filing, Opting Out 13
Employee Business Expenses 17
Enclosures With the NJ-1040 47
Endangered Wildlife Fund 3, 39
Estates and Trusts 11, 17, 24
Estimated Tax 12, 37
Exemptions 15, 27
Extension of Time to File 9

F Family Leave Insurance Benefits 18
Family Leave Insurance Contributions,
Excess Withheld 38
Federal/State Tax Agreement 13
Filing Requirements 5
Filing Status 14

Fiscal Year 9 401(k) Plans 22 Fraudulent Return 13

Gains and Losses From Disposition of
Property 17, 20, 44
Gambling Winnings 17, 24
General Rule Method 21, 24
Girl Scouts Councils in New Jersey Fund
4, 39
Gubernatorial Elections Fund Check-Off 16

H Health Enterprise Zone Deduction 28 Home, Sale of 44 How to Pay 10

Income—
Defined 16
Exclusions 25, 26, 44
Exempt 18
In Respect of Decedent 12, 17, 24
Installment Sales 44
Interest Income 17, 18, 19
Interest on Tax Due 12
IRA—
Contributions 22, 27
Roth 22
Withdrawals 20, 22, 24, 25

Korean Veterans' Memorial Fund 3, 39
 L Literacy Volunteers of America – New Jersey Fund 3, 39
 Lottery Winnings 17, 18, 24

K Keogh Plan 20, 27

Jersey Fund **3, 39**Lottery Winnings **17, 18, 24**Lump-Sum Distributions **22, 24, 42**Lung Cancer Research Fund **4, 39** 

M Meals and Lodging 17
Medical Expenses 27
Military Personnel (and Spouses) 8
Pensions, Military 18, 21
Moving Expenses 17
Mutual Funds, Reporting Dividends From 20

N New Jersey Veterans Haven Support Fund 4, 39

New York, Income From 42 NJ-AIDS Services Fund 3, 39 NJ National Guard State Family Readiness Council Fund 4, 39 Nonresident, Defined 5

Organ and Tissue Donor Awareness Education Fund 3, 39
 Other Retirement Income Exclusion 26
 Overpayment 11, 39

P Part-Year Residents/Nonresidents 5, 6 Partners and Partnerships 12, 17, 24, 46 Penalties—

Early Withdrawal of Savings 19
On Tax Due 12
Underpayment of Estimated Tax 37
Pennsylvania, Income From 42
Pension Exclusion 25
Pensions 17, 18, 20, 23
Philadelphia, Income From 42

Postmark Date 9
Privacy Act Notification 13
Prizes, Awards 17, 24
Property Tax Credit 32-34, 37, 40, 43
Application 48
Property Tax Deduction 32-34, 40, 43
Prostate Cancer Research Fund 4, 39

Q Qualified Conservation Contributions 28
Qualified Investment Fund 18, 20

R Record Keeping 13
Refunds 11, 40
Inquiry System 62
Rental Income 17, 24, 46
Residence Furnished by Employer 17, 25
Residency Period 14
Resident, Defined 5
Rollovers 22, 23
Roth IRAs 22
Rounding Off to Whole Dollars 12
Royalties 17, 24, 46

**S** S Corporations **17, 24, 42, 46** Sale of Home 44 Scholarships and Fellowships 17, 18, 25 Self-Employed Health Insurance Deduction 28 Sheltered Workshop Tax Credit 35 Sick Pay 18 Signatures 13, 49 Social Security Number 14, 16 Social Security Benefits-Exclusion for Persons not Receiving 26 Taxability of 18, 49 Statutory Employees 17 Students-Dependents Attending Colleges 15 Filing Requirements 5

T Tax—

Rate Schedules 61
Table 52
Withheld 37
Tax Assistance 62
Tax-Exempt Housing 29
Taxpayers' Bill of Rights 7
TaxTalk 62
Three-Year Rule Method 21, 23
Trusts and Estates 11, 17, 24

Preparers 13

U UI/WF/SWF, Excess Withheld 38 Unemployment Compensation 18 Use Tax 35 U.S.S. NJ Educational Museum Fund 3, 39

V Vietnam Veterans' Memorial Fund 3, 39

W Wage and Tax Statement (W-2) 17, 19, 37
Wages 16
When to File 9
Where to Send Your Return/Application
10, 49
Which Form to File 5
Who Must File 5

World Trade Center Scholarship Fund 4, 39

# Senior Gold Prescription Discount Program

Senior Gold Prescription Discount Program (Senior Gold) is a State-funded prescription program that helps eligible residents pay for prescribed legend drugs, insulin, and insulin supplies.

#### **Eligibility Requirements**

You are eligible for Senior Gold if you meet the following requirements:

- You are a New Jersey resident;
- You are 65 years of age or older or you are 18 years of age or older and
  receiving Social Security Title II Disability benefits (you do not qualify if you
  are under age 65 and receiving these benefits on behalf of someone other than
  yourself);
- You meet certain income limits. The annual income limits for 2014 were between \$26,130 and \$36,130 if you are single or between \$32,037 and \$42,037 if you are married or in a civil union (Note: these limits may change for 2015); and
- If you are Medicare-eligible, you are required to enroll in a Medicare Part D Prescription Drug Plan of your choice. You will be responsible for paying the monthly premium directly to the Medicare Part D plan. You also will be responsible for paying any late enrollment penalty imposed by Medicare for each month you were eligible to enroll in Medicare Part D but did not enroll.

#### **Benefits**

Senior Gold helps eligible New Jersey residents pay for prescription drugs, insulin, insulin needles and syringes, and needles for injectable medicines used for the treatment of multiple sclerosis. Only drugs approved by the Food and Drug Administration are covered. Drugs purchased outside the State of New Jersey are not covered, nor is any pharmaceutical product whose manufacturer has not agreed to provide rebates to the State of New Jersey. The Senior Gold card works together with Medicare Part D Prescription Drug Plans. Senior Gold can reduce out-of-pocket expenses associated with participation in Medicare Part D.

#### Where to Get Information

For more information about the Senior Gold Program call 1-800-792-9745 or visit the Department of Human Services' website at: www.state.nj.us/humanservices/doas/home/seniorgolddetail.html



#### NJ**Web**File

#### Use your computer to file your return.

Visit www.njwebfile.com to prepare your return on our secure Internet site. There's nothing to buy and there are no filing fees.

#### NJ**E-File**

#### Use your tax software or ask your tax preparer.

If you're having a tax preparer do your Federal <u>and</u> State income tax returns, ask to have them filed electronically. You can also do it yourself through an online tax preparation website or by using off-the-shelf tax software.