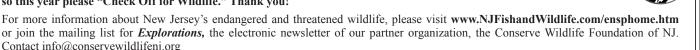
## Line 53B - New Jersey — Endangered Wildlife Fund

Help keep NJ's wildlife in our future! Over 70 endangered and threatened species struggle for survival in NJ, the most densely populated state in the nation — and each day brings them closer to extinction. Your donation goes directly to conservation, research, restoration, and education — real dollars that help the Endangered & Nongame Species Program protect imperiled animals such as the bald eagle, bobcat, and bog turtle, plus over 400 other nongame species in NJ. Your contribution will provide critical matching funds for federal grants, so this year please "Check Off for Wildlife." Thank you!



#### Line 53C - New Jersey — Children's Trust Fund... "A Person Who Cares Can Prevent Child Abuse"

Every year thousands of children in New Jersey are neglected and abused. We rely on <u>your</u> support to ensure that community-based programs throughout New Jersey have the resources to strengthen families and to help them safely care for their children. 100% of your contributions go to serving families and providing programs such as:

- Working with families who have children with disabilities and developmental challenges
- Fatherhood programs
- Parenting support and education
- You can help children in New Jersey have a safe and healthy childhood.

For more information and/or a copy of the Children's Trust Fund's booklet of current programs please contact: NJ Children's Trust Fund, PO Box 717, Trenton, NJ 08625-0717 Phone: 609-633-3992 Web: www.njchildrenstrustfund.org

#### Line 53D - New Jersey — Vietnam Veterans' Memorial Fund

"To Remember, To Heal, To Honor"

Your support honors 1,562 New Jerseyans whose names are engraved on the Memorial, provides for programs assisting veterans and their families, and helps us teach future generations about this unique time in our nation's history at the Vietnam Era Museum and Educational Center.

For more information, write: New Jersey Vietnam Veterans' Memorial, PO Box 648, Holmdel, NJ 07733 or call: 732-335-0033. Visit us on the Web at www.njvvmf.org

## Line 53E - New Jersey — Breast Cancer Research Fund

#### YOUR STATE TAX REFUND TODAY HELPS OUR DAUGHTERS TOMORROW

Join the fight against breast cancer and help New Jersey based researchers find a cure now so our daughters won't have to fight this disease in the future. 100% of your donation supports research relating to the prevention, screening, treatment, and cure of breast cancer. For further information, visit: The New Jersey Commission on Cancer Research (www.nj.gov/health/ccr/)





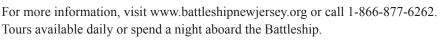
Conserve

Contributions - continued

## Line 53F - New Jersey — U.S.S. New Jersey Educational Museum Fund

#### Mission: Support the Battleship New Jersey

Help the continued restoration and preservation of our nation's most decorated battleship — the Battleship New Jersey Museum and Memorial along the Camden Waterfront. Your contribution goes directly to restoring this historic vessel and expanding her educational programs for all residents of our state to enjoy and learn.



# Line 53G - New Jersey — Designated Contribution

**01 - Drug Abuse Education Fund -** THE EPIDEMIC OF DRUG ABUSE NEEDS **YOUR HELP!** Your contribution helps New Jersey children receive valuable education from highly trained uniformed law enforcement officers and teachers throughout the State in providing drug abuse education programs. Research has shown that the more resistance education children receive, the more likely they will be drug free. The monies raised will help maintain the K-12 programming as well as parenting and educational programs.

For more information contact **D.A.R.E. New Jersey** at 292 Prospect Plains Rd., Cranbury, NJ 08512 or call 1-800 DARENJ1. Web address: www.darenj.com

# Line 53G - New Jersey — Designated Contribution 02 - Korean Veterans' Memorial Fund

"To Honor, To Educate, To Recognize, To Commemorate"

Your support to the Korean War Memorial in Atlantic City honors all the New Jerseyans who served and especially the more than 889 soldiers who died during the *Forgotten War*. We need to inform future generations of the past so that no one ever forgets these men and women. Your contribution will be used to maintain this place of honor.

For more information, write: Korean War Memorial, c/o Dept. of Military and Veterans Affairs, PO Box 340, Eggert Crossing Road, Trenton, NJ 08625-0340. Phone: 609-530-7049. http://www.nj.gov/military/korea/

## Line 53G - New Jersey — Designated Contribution 03 - Organ and Tissue Donor Awareness Education Fund

Today in New Jersey there are over 4,700 people waiting for a life-saving organ transplant. Nationally, 18 people die each day while waiting for a transplant. By saying yes to organ and tissue donation each time you apply for or renew your NJ driver's license or by registering to be a donor online, you have the power to save lives. Help us raise awareness of the drastic need for organ and tissue donors.

Begin today by checking off Line 53G to help fund organ and tissue donor education awareness in New Jersey. For more information and to register, visit www.donatelifenj.org





NEW

M

R





Contributions - continued

## Line 53G - New Jersey — Designated Contribution 04 - NJ-AIDS Services Fund

New Jersey currently ranks fifth in the country in total cases of HIV infection with an estimated 60,000 people living with HIV/AIDS. Your donation will be used for prevention, education, treatment and research.

For more information write to: New Jersey AIDS Services Fund, c/o Positive Connection, PO Box 1502, Bloomfield, New Jersey 07003, call: 973-485-6596, or visit us online: **www.broadwayhouse.org** 

## Line 53G - New Jersey — Designated Contribution 05 - Literacy Volunteers of America – New Jersey Fund

"Literacy is the key to personal freedom."

Since 1979 Literacy Volunteers of New Jersey has been committed to increasing adult literacy in New Jersey. We are the state-level organization that provides training and technical support to a network of community-based literacy programs throughout New Jersey. These local programs focus

on recruiting, training, and matching volunteers with adults who need help learning to read and write or to understand and speak English. A corps of 2,500 volunteers provide free one-on-one instruction to more than 4,500 students each year. Your donation will enable LV-NJ to expand its services so that more adults can acquire the literacy skills needed to reach their full potential as individuals, parents, workers, and citizens. For more information call Literacy Volunteers of New Jersey at 1-800-848-0048 or visit our website at www.lvnj.org.

### Line 53G - New Jersey — Designated Contribution 06 - New Jersey – Prostate Cancer Research Fund DONATE FOR DAD

Over the past several years, New Jersey has had the dubious distinction of consistently ranking in the top ten states in the nation for prostate cancer incidence and mortality. So join our fight against prostate cancer and help New Jersey cancer researchers find a cure. 100% of your donation supports approved prostate cancer research relating to the prevention, screening, treatment, and cure of prostate cancer. For further information, visit: The New Jersey Commission on Cancer Research (www.nj.gov/health/ccr/)

## Line 53G - New Jersey — Designated Contribution 07 - World Trade Center Scholarship Fund

Contributions to The New Jersey World Trade Center Scholarship will aid the dependent children and surviving spouses of New Jersey residents who were killed in the terrorist attacks against the United States on September 11, 2001, or who died as a result of injuries received in the attacks, or died as a result of illness caused by exposure to the attack sites. This scholarship is intended to defray a portion of their higher education expenses. To qualify, students must attend an eligible institution on a full-time basis.

For more information call 1-800-792-8670 or visit www.hesaa.org.



WIC Scholarship Fund



SERVICES

FUND

3



NEW JERSE

ΔIDS



continued

## Line 53G - New Jersey — Designated Contribution 08 - New Jersey Veterans Haven Support Fund

New Jersey has among its homeless population an estimated 5,000 to 6,000 veterans of the United States Armed Forces. Our nation and our State, grateful for its hard-won freedom and democracy, owes a special debt to veterans. The military teaches us to retrieve our wounded and bring them home. Our program aims to meet this challenge on the streets, in the shelters and at the front line of human existence where our brothers and sisters find themselves in their time of greatest need. Veterans Haven is a drug and alcohol free program and residents must abide by this zero tolerance rule. We can house up to fifty-five veterans for a two-year period. During this time we provide them with various services that will assist them in returning to society as productive individuals once again. For more information visit www.state.nj.us/military/vetshaven/index.html.

## Line 53G - New Jersey — Other Designated Contribution 09 - Community Food Pantry Fund

Food is one of our most basic human needs and all of New Jersey's families should have access to food in order to maintain good health and wellness. New Jersey's food pantries assist individuals in need by providing them with nutritious foods they may not be able to afford. These emergency food providers are currently supported by: private donations, farmers, food manufacturers, local businesses, and State and Federal governments. To advance the effort toward better assisting the needy with overcoming food insecurity during these tough economic times, especially children and senior citizens, the State Legislature has established a Community Food Pantry Fund to allow each taxpayer the opportunity to help by indicating on their New Jersey gross income tax return that a portion of their tax refund or an enclosed contribution of their choice shall be deposited in this special fund for the purchase and/or distribution of food in conjunction with the terms of the State Food Purchase Program for those in need. For more information, go to http://www.state.nj.us/agriculture/divisions/fn/

## Line 53G - New Jersey — Other Designated Contribution 10 - Cat and Dog Spay/Neuter Fund – *Help Save the Lives of NJ Dogs and Cats!*

Every year over 37,000 dogs and cats are euthanized in NJ animal shelters and pounds. Spaying and neutering animals is the most efficient strategy to reduce the number of unwanted puppies and kittens for which not enough homes are available. The Department of Health and Senior Services Animal Population Control (APC) Program contracts with over 160 participating veterinary hospitals in NJ to provide spay/neuter services at either \$10 for animals owned by NJ residents on public assistance programs, or \$20 for those which have been adopted from NJ animal shelters/

either \$10 for animals owned by NJ residents on public assistance programs, or \$20 for those which have been adopted from NJ animal shelters/ pounds or rescue groups. Current demand for this program far exceeds the available funding from NJ Animal Friendly License Plate sales and dog licensing surcharge fees.

Your contributions will help to fund more spay and neuter surgeries for NJ's dogs and cats. Please also consider showing your support by purchasing Animal Friendly License Plates. For more information, go to http://nj.gov/health/cd/izdp/vph.shtml.

## Line 53G - New Jersey — Other Designated Contribution 11 - New Jersey Lung Cancer Research Fund

Lung Cancer is the #1 cause of cancer mortality among men and women in New Jersey and the United States. Annually, over 6,100 new cases of lung cancer are diagnosed in New Jersey accompanied by 4,200 deaths due to the disease. 100% of your donation supports research grants relating to the prevention, screening, treatment, and eventual cure of this disease. All donations will be used and administered by the New Jersey Commission on Cancer Research (NJCCR).

For additional information call 1-609-292-2212 or visit www.njccr.com





New Jersey



4

# FILING INFORMATION

- Your filing status and gross income determine whether you have to file a tax return.
- Age is not a factor in determining whether a person must file. Even minors (including students) and senior citizens must file if they meet the income filing requirements.
- *Gross income* means reportable income after exclusions but before personal exemptions and deductions are subtracted. It does not include nonreportable (exempt) benefits. See page 17 to find out which types of income are not reportable.
- Members of the Armed Forces (and their spouses) see page 8 for additional information.
- Compensation paid to Pennsylvania residents employed in New Jersey is not subject to New Jersey income tax. See page 6 for more information.

Use the following chart to determine whether you must file a tax return. This chart is a guide only and may not cover every situation. If you need assistance, contact the Division's Customer Service Center (609-292-6400).

Who Must File <sup>†</sup> You must file a New Jersey income tax return if – Your residency status is:	your filing status is:	and your gross income from everywhere was more than:
<ul> <li>Nonresident — File Form NJ-1040NR as a nonresident if:</li> <li>New Jersey was not your domicile (permanent legal residence); and you spent 183 days or less here; OR</li> <li>New Jersey was not your domicile, you spent more than 183 days here,</li> </ul>	Single Married/CU partner, filing separate return	\$10,000 (from all sources)
<ul> <li>but you did not maintain a <i>permanent</i>* home here.</li> <li>You may also be considered a nonresident for New Jersey income tax purposes if you were domiciled in New Jersey and you met all three of the following conditions for the entire year: <ol> <li>You did not maintain a <i>permanent</i> home in New Jersey; and</li> <li>You did maintain a <i>permanent</i> home outside of New Jersey; and</li> <li>You did not spend more than 30 days in New Jersey.</li> </ol> </li> </ul>	Married/CU couple, filing joint return Head of household Qualifying widow(er)/ surviving CU partner	\$20,000 (from all sources)
Part-Year Resident — File Form NJ-1040 as a part-year resident if: You met the definition of resident for only part of the year.	Single Married/CU partner, filing separate return	\$10,000 from all sources (for the entire year)
<b>NOTE:</b> Both part-year resident (Form NJ-1040) and part-year nonresident (Form NJ-1040NR) returns may have to be filed when a part-year resident receives income from New Jersey sources during the period of nonresidence.	Married/CU couple, filing joint return Head of household Qualifying widow(er)/ surviving CU partner	\$20,000 from all sources (for the entire year)
<ul> <li>Full-Year Resident — File Form NJ-1040 as a full-year resident if:</li> <li>New Jersey was your domicile for the entire year; OR</li> <li>New Jersey was not your domicile, but you maintained a <i>permanent</i>*</li> </ul>	Single Married/CU partner, filing separate return	\$10,000 (from all sources)
• New Jersey was not your domicne, but you maintained a <i>permanent</i> <sup>*</sup> home in New Jersey for the entire year and you spent more than 183 days in New Jersey. (Members of the Armed Forces stationed here and their spouses/civil union partners who are not domiciled in New Jersey are not residents under this definition.)	Married/CU couple, filing joint return Head of household Qualifying widow(er)/ surviving CU partner	\$20,000 (from all sources)

\* A home (whether inside or outside of New Jersey) is not permanent if it is maintained only during a temporary or limited period for the accomplishment of a particular purpose. Likewise, a home used only for vacations is not a permanent home.

<sup>†</sup>You Also Need to File a Return if:

- You had New Jersey income tax withheld and are due a refund.
- You paid New Jersey estimated taxes for 2011 and are due a refund.

# **Other Filing Information**

Married/Civil Union Couples and Filing Status. If both you and your spouse/ civil union partner were nonresidents of New Jersey during the entire taxable year, and only one of you earned, received, or acquired income from New Jersey sources, the spouse/civil union partner who had income from New Jersey sources may file a separate New Jersey return even if a joint Federal return was filed. The spouse/civil union partner with income from New Jersey sources computes income and exemptions as if a Federal married, filing separate return had been filed. You have the option of filing a joint return, but remember, joint income would be reported in Column A of Form NJ-1040NR.

If one spouse/civil union partner was a nonresident and the other a resident of New Jersey during the entire taxable year and both had income from New Jersey sources, separate New Jersey returns may be filed (the nonresident files a nonresident return and the resident files a resident return). Each computes income and exemptions as if Federal married, filing separate returns had been filed. You have the option of filing a joint resident return, but remember, joint income would be taxed as if both were residents.

**Domicile.** A domicile is any place you regard as your permanent home—the place to which you intend to return after a period of absence (as on vacation abroad, business assignment, educational leave, etc.). A person has only one domicile, although he or she may have more than one place to live. Once established, your domicile continues until you move to a new location with the intent to establish your permanent home there and to abandon your New Jersey domicile. Moving to a new location, even for a long time, does not change your domicile if you intend to return to New Jersey.

A place of abode, whether inside or outside of New Jersey, is not permanent if it is maintained only during a temporary stay for the accomplishment of a particular purpose (e.g., temporary job assignment). If New Jersey is your domicile,

## TAXPAYERS' BILL OF RIGHTS

The New Jersey Taxpayers' Bill of Rights simplifies tax administration and ensures that all taxpayers—individuals and businesses alike—are better informed and receive fair and equitable treatment during the tax collection process. Highlights of the Taxpayers' Bill of Rights include:

#### Service—

- Division must respond to taxpayers' questions within a reasonable time period.
- Notices of taxes and penalties due must clearly identify the purpose of the notice and must contain information about appeal procedures.

#### Appeals—

• Time to appeal to the Tax Court is generally 90 days.

#### Interest on Refunds—

- Interest is paid at the prime rate on refunds for all taxes when the Division takes more than six months to send you a refund.
- You may request that your overpayment of this year's tax be credited towards next year's tax liability, however, interest will not be paid on overpayments that are credited forward.

For more information on the rights and obligations of both taxpayers and the Division of Taxation under the Taxpayers' Bill of Rights, see our publication ANJ-1, *New Jersey Taxpayers' Bill of Rights*.

you will be considered a resident for New Jersey tax purposes *unless* you meet all three conditions for nonresident status (see "Who Must File" on page 5). Likewise, if New Jersey is not your domicile, you will only be considered a New Jersey resident if you maintain a permanent home and spend more than 183 days here.

New Jersey Residents Working/Living Abroad. If New Jersey is your domicile and you are considered a New Jersey resident for tax purposes (see "Who Must File" on page 5), you are subject to tax on income from all sources (worldwide income) regardless of where you are living. New Jersey resident individuals living abroad are subject to the same income tax filing and payment requirements, including the requirement to make estimated tax payments (see "Estimated Tax" on page 12), that apply to individuals living in New Jersey.

## Pennsylvania Residents

**Income From New Jersey.** As a result of the Reciprocal Personal Income Tax Agreement between the Commonwealth of Pennsylvania and the State of New Jersey, compensation paid to Pennsylvania residents employed in New Jersey is not subject to New Jersey income tax. Compensation means salaries, wages, tips, fees, commissions, bonuses, and other remuneration received for services rendered as an employee.

If New Jersey income tax was withheld from your wages, you must file a New Jersey nonresident return to obtain a refund. To stop the withholding of New Jersey income tax, complete a New Jersey Employee's Certificate of Nonresidence in New Jersey (Form NJ-165) and give it to your employer.

The Reciprocal Agreement covers compensation only. If you are self-employed or receive other income (for example, gain from sale of property) which is taxable in both states, you must file a New Jersey nonresident return and report the income received.

**Column A.** Complete Column A, Lines 14 through 26, showing income from everywhere.

**Column B.** When Pennsylvania residents complete Column B, employee compensation from New Jersey sources should not be included on Line 14. For Pennsylvania residents Line 14, Column B, is zero, so enter "0."

#### Pennsylvania Residents - continued

**Withholdings.** If New Jersey income tax was withheld, enter the amount from your W-2(s) on Line 44.

Signed Statement. Pennsylvania residents employed in New Jersey who had New Jersey income tax erroneously withheld must enclose a signed statement declaring the following, "Under penalties of perjury, I affirm that I am a resident of the Commonwealth of Pennsylvania and that, pursuant to an agreement existing between the Commonwealth and the State of New Jersey, I claim exemption from payment of New Jersey gross income tax on compensation paid to me in the State of New Jersey. I understand that under the agreement between Pennsylvania and New Jersey this information is available to the Commonwealth of Pennsylvania."

# Guidelines for Part-Year Nonresidents

Filing Requirements. Any person who became a resident of New Jersey or moved out of this State during the year, and whose income from all sources for the entire year is greater than \$20,000 (\$10,000 if filing status is single or married/CU partner, filing separate return), must file a **resident** return and report that portion of the income received while a resident of New Jersey. A person who receives income from a New Jersey source while a nonresident, and whose income from all sources for the entire year exceeds \$20,000 (\$10,000 if filing status is single or married/CU partner, filing separate return), must file a New Jersey nonresident return, even though the income from New Jersey sources reported for the period of nonresidence was below these thresholds

Part-year nonresidents must prorate all exemptions, deductions, and credits, as well as the pension and other retirement income exclusions, to reflect the period covered by each return.

If your income for the entire year from all sources was \$20,000 or less (\$10,000 if filing status is single or married/CU partner, filing separate return), no tax is due. You must enclose a copy of your Federal income tax return or a statement to that effect if you did not file a Federal return.

## **AVOIDING COMMON MISTAKES**

Check the following items to avoid delays in processing returns and refunds.

- ✓ Name, Address, and Social Security Number should be checked for accuracy. Be sure your social security number appears on all documents submitted with your return. Also indicate your state of residency in the space provided.
- ✓ Use correct form for your tax situation. See the "Who Must File" chart on page 5.
- ✓ Use only blue or black ink when completing forms.
- ✓ **Read instructions** carefully before completing your return.
- ✓ You may not report a loss on Form NJ-1040NR.
- ✓ Use "STATE WAGES" figure(s) from Box 16 of your W-2(s), NOT Federal wages figure(s). If you received wages from sources outside New Jersey, this figure may need to be adjusted to reflect New Jersey tax law.
- ✓ Enclose all W-2(s) with your return. Also enclose 1099-(R)s and 1099-MISC(s) that indicate NJ Withholdings.
- ✓ Report estimated payments made in connection with the sale or transfer of real property in New Jersey on Line 45, NOT on Line 44.
- ✓ Complete both Column A and Column B, Lines 14–26.
- ✓ Locate the correct column for your filing status in the Tax Table when calculating tax on Line 37.
- ✓ **Request a refund** by completing Line 55.
- ✓ Enclose all necessary forms, schedules, and other documents with your return. See page 34.
- ✓ Check your math.
- ✓ Sign and date your return. Both spouses/civil union partners must sign a joint return.
- ✓ Send only one return per envelope.
- ✓ Keep a copy of your return and all supporting documents or schedules.
- ✓ Changes or mistakes to your original return may be corrected by filing an amended return. See page 12.

**NOTE:** If you derived any income while a resident of New Jersey, it may also be necessary to file a New Jersey resident return. Any withholdings should be allocated between the resident and nonresident returns. For more information, see Form NJ-1040, New Jersey resident return and instructions.

#### Line 14 - Wages

**Column A.** Enter your wages from sources both inside and outside New Jersey for your period of nonresidence.

**Column B.** Enter your wages from New Jersey sources for your period of nonresidence (unless you were a Pennsylvania resident).

#### **Other Income**

**Column A.** Enter your interest, dividends, pensions, and all other income from sources both inside and outside

New Jersey for your period of nonresidence. Partners and shareholders should see Tax Topic Bulletin GIT-9P, *Income From Partnerships*, or GIT-9S, *Income From S Corporations*, for instructions on reporting distributive share of partnership income and net pro rata share of S corporation income.

**Column B.** Enter only the income from New Jersey sources for your period of nonresidence. Part-year nonresident partners and, in general, S corporation shareholders, must prorate the entity's income based on the number of days in the entity's fiscal year that you were a nonresident divided by 365 (366 for leap years).

**Line 27a - Pension Exclusion.** If you were a New Jersey nonresident for only part of the taxable year and had total

7

Part-Year Nonresidents - continued

8

income from all sources for the *entire year* of \$100,000 or less before subtracting any pension exclusion, you may qualify for a pension exclusion if you meet the other eligibility requirements. If you qualify, prorate the exclusion by the number of months you were a New Jersey nonresident. For this calculation 15 days or more is a month.

Column B. No entry is necessary.

Line 27b - Other Retirement Income Exclusion. If you (and/or your spouse/ civil union partner if filing jointly) were 62 years of age or older on the last day of the tax year, you may qualify to exclude other income on Line 27b. There are two parts to the total exclusion: Part I, the unclaimed portion of your prorated pension exclusion, and Part II, a special exclusion for taxpayers who are unable to receive Social Security or Railroad Retirement benefits. **Do not complete Worksheet D** on page 27 to calculate the total exclusion amount you are eligible to claim. Instead, calculate your total exclusion as follows:

**Part I.** Total the earned income (wages, net profits from business, partnership income, and S corporation income) you received from all sources for the *entire year*. If your earned income for the entire year was \$3,000 or less and you did not use your entire *prorated* pension exclusion at Line 27a, you may be able to use the unclaimed pension exclusion at Line 27b provided total income from all sources for the entire year before subtracting any pension exclusion was \$100,000 or less.

**Part II.** If you are unable to receive Social Security or Railroad Retirement benefits, but would have been eligible for benefits had you fully participated in either program, you may also be eligible for an additional exclusion, whether or not you used all of your *prorated* pension exclusion at Line 27a.

For more information, see Tax Topic Bulletin GIT-6, *Part-Year Residents*.

**Line 30 - Total Exemption Amount.** Your total exemptions must be prorated based upon the number of months you were a New Jersey nonresident. For this calculation 15 days or more is a month. Total  $\times \frac{\text{Mos. NJ Nonresident}}{12}$  = Line 30

See the instructions for Line 30 on page 28 to calculate the "total exemption" amount to be prorated.

#### Lines 31, 32, 33, and 34 - Deductions.

You may deduct medical expenses, qualified Archer medical savings account (MSA) contributions, health insurance costs of the self-employed, alimony and separate maintenance payments, and qualified conservation contributions based on the actual amounts paid for the period of time you were a nonresident of New Jersey. Complete Worksheet E for medical expenses. See page 28. In addition, eligible taxpayers may qualify for a prorated Health Enterprise Zone (HEZ) deduction.

Part III - Allocation of Wage and Salary Income Earned Partly Inside and Outside New Jersey. If you must complete Part III, use the total number of days for your *period of nonresidence*. For more information on part-year nonresidents, see Tax Topic Bulletin GIT-6, *Part-Year Residents*.

## Guidelines for Military Personnel

**Residents.** A member of the Armed Forces whose home of record (domicile) is New Jersey when entering the service remains a resident of New Jersey for income tax purposes, and must file a resident return even if assigned to duty in another state or country, unless he or she qualifies for nonresident status (see chart on page 5). If you are a New Jersey resident, you are subject to tax on all your income, including your military pay, regardless of where it is earned, unless the income is specifically exempt from tax under New Jersey law. Musteringout payments, subsistence and housing allowances are exempt.

Military pensions are exempt from New Jersey gross income tax, regardless of age or disability status. See instructions for Line 21 on page 21.

A member of the Armed Forces whose home of record is New Jersey and who is stationed outside the State (whether living aboard ship or in barracks, billets, apartment, or house) and does not intend to remain outside New Jersey, continues to be a resident and must file a resident return and report all taxable income. However, if a serviceperson pays for and maintains facilities such as an apartment or a home outside of New Jersey, either by out-ofpocket payments or forfeiture of quarters allowance, such facilities will constitute a *permanent* home outside of New Jersey. In this case, the serviceperson is not considered a New Jersey resident for tax purposes.

**TAX TIP** Nonresidents. A member of the Armed Forces whose home of record (domicile) is outside of New Jersey does not become a New Jersey resident when assigned to duty in this State. A nonresident serviceperson's military pay is not subject to New Jersey income tax. As a result, nonresident servicepersons should not report their military pay on the wages line in *either* Column A (Amount of gross income everywhere) or Column B (Amount from New Jersey sources) on Form NJ-1040NR. Mustering-out payments, subsistence and housing allowances are also exempt.

A nonresident serviceperson is not required to file a New Jersey income tax return unless he or she has received income from New Jersey sources other than military pay. A nonresident serviceperson who has income from New Jersey sources such as a civilian job in off-duty hours, income or gain from property located in New Jersey, or income from a business, trade, or profession carried on in this State must file a New Jersey nonresident return, Form NJ-1040NR.

If your permanent home (domicile) was New Jersey when you entered the military, but you have changed your state of domicile or you satisfy the conditions for nonresident status (see chart on page 5), then your military pay is not subject to New Jersey income tax. File Form DD-2058-1 or DD-2058-2 with your finance officer to stop future withholding of New Jersey income tax. If New Jersey income tax was erroneously withheld from your military pay, you must file a

#### Military Personnel - continued

nonresident return (Form NJ-1040NR) to obtain a refund of the tax withheld and enclose a statement explaining how you satisfied the conditions for nonresident status.

# TAX TIPSpouses/Civil UnionPartners of Military Personnel. Beginning with tax

year 2009, Federal law, known as the Military Spouses Residency Relief Act (P.L. 111-97), allows a military servicemember's nonmilitary spouse/civil union partner to keep a tax domicile while moving from state to state, as long as he or she moves into a state to be with a spouse/civil union partner who is in the state on military orders. Nonmilitary spouses/civil union partners (of military personnel) who were not domiciled in New Jersey when they married the military spouse or entered into the civil union are not considered residents of New Jersey if:

- The principal reason for moving to this State was the transfer of the military spouse/civil union partner; and
- The nonmilitary spouse/civil union partner maintains a domicile in another state; and
- It is the nonmilitary spouse's/civil union partner's intention to leave New Jersey when the military spouse/civil union partner is transferred or leaves the service.

Under the Military Spouses Residency Relief Act, a nonmilitary spouse/civil union partner who meets these requirements is not subject to New Jersey gross income tax on income (wages) earned from services performed in this State. If you are a nonmilitary spouse/civil union partner whose wages are exempt from New Jersey gross income tax, file Form NJ-165, Employee's Certificate of Nonresidence in New Jersey, with your employer to stop future withholding of New Jersey income tax. You must notify your employer if conditions for the withholding exemption no longer apply. If New Jersey income tax was withheld or estimated payments were made in error, you must file a nonresident return (Form NJ-1040NR) to obtain a refund and enclose a statement explaining how

your wages are exempt under the Military Spouses Residency Relief Act along with a copy of your spousal military identification card. Print **MILITARY SPOUSE** at the top of the return.

The Military Spouses Residency Relief Act applies only to income (wages) from services performed by a nonresident civilian spouse/civil union partner of a servicemember. Nonresident civilian spouses/civil union partners are subject to New Jersey gross income tax on all other types of income earned from New Jersey sources (e.g., income from a business carried on in this State, gain from sale of property located in New Jersey) and must file a New Jersey nonresident return if required. See "Who Must File" on page 5. Wages earned in New Jersey by a nonresident civilian spouse/civil union partner who lives outside the State are also subject to New Jersey gross income tax and must be reported as income from New Jersey sources in Column B of Form NJ-1040NR. A nonresident civilian spouse/civil union partner who lives outside New Jersey may not use Form NJ-165 to claim an exemption from New Jersey gross income tax withholding on wages earned in this State as the nonmilitary spouse/civil union partner of a servicemember.

New Jersey law requires that a married couple's filing status for New Jersey gross income tax purposes be the same as for Federal income tax purposes, unless they are a civil union couple. A married couple filing a joint Federal return must file a joint return in New Jersey. However, if both are nonresidents and only one had income from New Jersey, that spouse/ civil union partner may file a separate New Jersey return. Another exception to this rule is when one spouse/civil union partner is a New Jersey resident and the other is a nonresident for the entire year. In this case, the resident may file a separate return unless both agree to file jointly as residents. If a joint resident return is filed, their joint income will be taxed as if both were residents.

**Extensions.** Special rules apply to members of the Armed Forces of the United States and civilians providing support to

the Armed Forces. See "Military Extensions" on page 10.

**Death Related to Duty.** When a member of the Armed Forces serving in a combat zone or qualified hazardous duty area dies as a result of wounds, disease, or injury received there, no income tax is due for the taxable year the death occurred, nor for any earlier years served in the zone or area.

For more information on military personnel (and the rules affecting their spouses), see Tax Topic Bulletin GIT-7, *Military Personnel*.

## When to File

In general, your New Jersey income tax return is due when your Federal income tax return is due. For calendar year filers, the 2011 New Jersey income tax return is due by April 17, 2012. Fiscal year filers must file their New Jersey income tax return by the 15th day of the fourth month following the close of the fiscal year.

**Postmark Date.** All New Jersey income tax returns postmarked on or before the due date of the return are considered to be filed on time. Tax returns postmarked after the due date are considered to be filed late. When a return is postmarked after the due date, the filing date for that return is the date the return was received by the Division, not the postmark date of the return. Interest on unpaid liabilities is assessed from the due date of the return.

## Extension of Time to File

An extension of time is granted only to file your New Jersey income tax return. There is no extension of time to pay tax due. We will notify you only if your extension request is denied, but not until after your return is actually filed. **Penalties and interest are imposed whenever tax is paid after the original due date.** 

#### **Six-Month Extension**

You may receive a six-month extension of time to file your New Jersey nonresident income tax return. An application for an extension of time to file is accepted only if at least 80% of the tax liability computed on your Form NJ-1040NR when filed is paid in the form of withholdings,

Extension of Time to File - continued

estimated, or other payments by the original due date, **and** 

- 1. Federal extension filed. A copy of your Federal Application for Automatic Extension is enclosed with your final return and the box at the top of the NJ-1040NR is checked (or your confirmation number is entered in the space provided at the top of Form NJ-1040NR if the extension application or payment was filed online or by phone); or
- 2. No Federal extension filed. You file a request for a six-month extension on Form NJ-630, Application for Extension of Time to File New Jersey Gross Income Tax Return, by the original due date of the return. Taxpayers who file Form NJ-630 will not receive an approved copy. We will notify you only if your request is denied, but not until after your return is actually filed.

**NOTE:** If a Federal extension is filed, Form NJ-630 must still be filed by the original due date if you are required to make a payment to satisfy the 80% requirement.

**Civil Union Couples.** Civil union partners filing a joint return must either provide copies of the Federal extension application (or confirmation number) for both partners, or they must file Form NJ-630.

If you fail to satisfy the requirements outlined for an extension, or you fail to file your return by the extended due date, your extension will be denied and penalties and interest will be imposed from the original due date of the return. See "Penalties, Interest, and Collection Fees" on page 13.

You will find an application for extension (Form NJ-630) at the front of this booklet. Do not use the preprinted Form NJ-630 if you filed a joint return last year and this year you are filing your return using only your own social security number or you are filing a joint return with a different person. Or, you can file an extension application online until April 17 at www.state.nj.us/treasury/taxation/.

#### Military Extensions

Special rules apply to members of the Armed Forces of the United States and

civilians providing support to the Armed Forces.

A person on active duty with the Armed Forces of the United States, who may not be able to file timely because of distance, injury, or hospitalization as a result of this service, will automatically receive a six-month extension by enclosing an explanation with the return when filed.

**Combat Zone.** New Jersey allows extensions of time to file income tax returns and pay any tax due for members of the Armed Forces and civilians providing support to the Armed Forces serving in an area which has been declared a "combat zone" by executive order of the President of the United States or a "qualified hazardous duty area" by Federal statute. Once you leave the combat zone or qualified hazardous duty area, you have 180 days to file your tax return. Enclose a statement with your return to explain the reason for the extension.

In addition, if you are hospitalized outside of the State of New Jersey as a result of injuries you received while serving in a combat zone or qualified hazardous duty area, you have 180 days from the time you leave the hospital or you leave the combat zone or hazardous duty area, whichever is later.

Qualifying military and support personnel, as defined above, are granted an extension of time for paying tax for the period of combat service or hospitalization, plus 180 days.

Enclose a statement of explanation with your return when you file. No interest or penalties will be assessed during a valid extension for service in a combat zone or qualified hazardous duty area. This extension is also granted to a taxpayer's spouse/civil union partner who files a joint return.

## How to Pay

The balance of tax due must be paid in full by the original due date of the return. If you owe less than \$1, no payment is required. You may make your payment by check or money order, electronic check (e-check), or credit card.

Check or Money Order. You will find a payment voucher (Form NJ-1040NR-V)

at the front of this booklet. If you owe tax and are sending the payment with your 2011 return, enter the amount of tax due in the boxes on the payment voucher. Do not make changes to any information preprinted on the payment voucher. Instead, make any necessary changes on the NJ-1040NR. Do not use the preprinted payment voucher if you filed a joint return last year and this year you are filing your return using only your own social security number or you are filing a joint return with a different person.

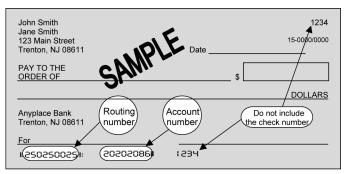
Make check or money order payable to: State of New Jersey – TGI. Write your social security number on the check or money order. For a joint return use social security numbers of both husband and wife/civil union partners in the same order the names are listed on the return. Send your payment for the balance due with the payment voucher in the same envelope with your tax return. For information about mailing forms, see "Where to Send Your Return" on page 11.

If you are paying a balance due for the 2011 tax year and are making the first installment of estimated tax for 2012, please use separate checks or money orders for each payment. Send your 2012 estimated tax payment with an NJ-1040-ES voucher to the address on that payment voucher. **Do not include the estimated tax payment with your 2011 income tax return.** 

**Electronic Check (e-check).** You may be able to pay your 2011 New Jersey income taxes or make a payment of estimated tax for 2012 by e-check. This option is available on the Division's Web site (www.state.nj.us/treasury/taxation/). Taxpayers who do not have Internet access can make a payment by e-check by contacting the Division's Customer Service Center at 609-292-6400. Do not send in the payment voucher if you pay your taxes by e-check.

When using e-check on the Web, you will need your social security number and date of birth to make a payment. Be sure the social security number you enter matches the first social security number shown on the form for which you are making the payment, and the date of birth you enter is the date of birth for that person.

How to Pay - continued



#### NOTE:

- If you do not enter your social security number and date of birth properly, you will not be able to pay by e-check.
- (2) If you are filing a New Jersey return for the first time, or your filing status is different than the filing status on your 2010 return, you may not be able to pay by e-check.
- (3) E-check payments made using an account that is funded from a financial institution outside the United States will not be accepted.

**Credit Card.** You may pay your 2011 New Jersey income taxes or make a payment of estimated tax for 2012 by credit card. Pay by phone (1-800-2PAYTAX, toll-free) or online (www.state.nj.us/treasury/taxation/), and use a Visa, American Express, Master-Card, or Discover credit card. You may be asked to enter a jurisdiction code to make your payment. The code for New Jersey personal income tax is 4000. Do not send in the payment voucher if you pay your taxes by credit card.

There is a convenience fee of 2.49% paid directly to Official Payments Corporation based on the amount of your tax payment. See Sample Convenience Fees. A \$1 convenience fee will be charged for all tax payments of \$40 or less.

#### **Time Limit for Assessing Additional**

**Taxes.** The Division of Taxation has three years from the date you filed your income tax return or the original due date of the return, whichever is later, to send you a bill for additional taxes you owe. There is no time limit if you did not file your tax return, or if you filed a false or fraudulent

You will need your bank's 9-digit routing number and your account number to make a payment by e-check. Do not enter the check number as part of the account number. **NOTE:** The routing and account numbers may be in different places on your check.

return with the intent to evade tax. The time limit may be extended if:

- You amended or the IRS adjusted your Federal taxable income;
- You amended your New Jersey taxable income;
- You entered into a written agreement with the Division extending the time to make an assessment;
- You omit more than 25% of your gross income on your New Jersey income tax return; or
- An erroneous refund is made as a result of fraud or misrepresentation by you.

## Where to Send Your Return

Your packet contains a large envelope. Use the large envelope to mail your NJ-1040NR along with related enclosures, payment voucher, and check or money order for any tax due. **Send only one return per envelope.** 

#### Mail Your Return to:

STATE OF NEW JERSEY DIVISION OF TAXATION REVENUE PROCESSING CENTER PO BOX 244 TRENTON NJ 08646-0244

## Refunds

A return must be filed to claim a refund for overpayment of tax. If the refund is \$1 or less, you must enclose a statement specifically requesting it.

**Time Period for Refunds.** You have three years from the date the return was filed or two years from the time tax was paid, whichever was later, to claim a refund. If you and the Division agree in

### Credit Card Payment Sample Convenience Fees

- Transaction	Convenience	Total
Amount	Fee	Amount
\$ 100.00	\$ 2.49	\$ 102.49
200.00	4.98	204.98
400.00	9.96	409.96
600.00	14.94	614.94
1,000.00	24.90	1,024.90
1,400.00	34.86	1,434.86
2,000.00	49.80	2,049.80
2,700.00	67.23	2,767.23
3,500.00	87.15	3,587.15
4,400.00	109.56	4,509.56
5,400.00	134.46	5,534.46
6,400.00	159.36	6,559.36
7,400.00	184.26	7,584.26
8,700.00	216.63	8,916.63
10,400.00	258.96	10,658.96
13,000.00	323.70	13,323.70
17,400.00	433.26	17,833.26
21,000.00	522.90	21,522.90
28,000.00	697.20	28,697.20
36,000.00	896.40	36,896.40
45,000.00	1,120.50	46,120.50
55,000.00	1,369.50	56,369.50
66,000.00	1,643.40	67,643.40
77,000.00	1,917.30	78,917.30
88,000.00	2,191.20	90,191.20
	· · ·	,
Note: Fe	es are subject to	change.
For novmonto o	hove \$100.000 r	loooo oontoot

Note: Fees are subject to change. For payments above \$100,000, please contact Official Payments Corp. at 1-800-487-4567

writing to extend the period of assessment, the period for filing a refund claim will also be extended.

**Interest Paid on Refunds.** If the Division takes more than six months to send you your income tax refund, you have a right to receive interest on that refund. Interest at the prime rate, compounded annually, will be paid from the *later* of:

- the date the refund claim was filed;
- the date the tax was paid; or
- the due date of the return.

No interest will be paid when an overpayment is credited to the next year's tax liability.

New Jersey law requires that any money owed to the State of New Jersey, any of its agencies, the Internal Revenue Service, or another claimant state or city that has a personal income tax set-off agreement

## Refunds - continued

with New Jersey be deducted from your refund or credit before it is issued. These debts include, among other things, money owed for past due taxes, child support due under a court order, school loans, hospital bills, and IRS levies. If the Division applies your refund or credit to any of these debts, you will be notified by mail.

## **Deceased Taxpayers**

If a person received income in 2011 but died before filing a return, the New Jersey income tax return should be filed by the surviving spouse/civil union partner, executor, or administrator. Use the same filing status that was used on the final Federal income tax return, unless the decedent was a partner in a civil union. Print "Deceased" and the date of death above the decedent's name. **Do not** prorate deductions or exemptions unless the decedent was a part-year nonresident.

The due date for filing is the same as for Federal purposes. In the area where you sign the return write "Filing as Surviving Spouse" or "Filing as Surviving Civil Union Partner," if appropriate. A personal representative filing the return must sign in his or her official capacity. Any refund check will be issued to the decedent's surviving spouse/civil union partner or estate.

**Income in Respect of a Decedent.** If you had the right to receive income that the deceased person would have received had he or she lived, and the income was not included on the decedent's final return, you must report the income on your own return when you receive it. The income or gain is included on Line 25 as "Other" income.

## Estates and Trusts

Filing Requirements for Estates and Trusts. The fiduciary of an estate or trust may be required to file a New Jersey gross income tax return for that estate or trust. The return for an estate or trust must be filed on a New Jersey Fiduciary Return, Form NJ-1041. The fiduciary must also provide each beneficiary with a New Jersey Schedule NJK-1 which shows the beneficiary's share of the estate or trust income actually distributed or required to be distributed during the taxable year.

Revocable grantor trusts are required to file a New Jersey Fiduciary Return, Form NJ-1041, where there is sufficient nexus with this State and the statutory filing requirement is met. For further information, see the Fiduciary Return, Form NJ-1041, instructions.

#### Filing Requirements for Beneficiaries.

The net income earned by an estate or trust does not retain its character, i.e., interest, partnership income; rather it is a specified income category - "Net Gains or Income Derived Through Estates or Trusts." You must report as net income from estates or trusts the Total Distribution and New Jersey Source Income reported on your Schedule NJK-1, Form NJ-1041 and include it on Line 25, Other Income. If a Schedule NJK-1 was not received, the interest, dividends, capital gains, business or partnership income, etc. listed on your Federal K-1 must be adjusted to reflect New Jersey tax law and then netted together before inclusion on the "Other" income line. Enclose a copy of your NJK-1 or Federal K-1 with your return.

If the income from a grantor trust is reportable by or taxable to the grantor for Federal income tax purposes, it is also taxable to the grantor for New Jersey gross income tax purposes. See instructions for Line 25 on page 25 for reporting requirements.

## **Partnerships**

A partnership is not subject to gross income tax. Individual partners are subject to tax on the income they earned from the partnership under the Federal Internal Revenue Code and the New Jersey Gross Income Tax Act. See page 24 for information on reporting income from a partnership. Every partnership having a New Jersey resident partner or income from New Jersey sources must file New Jersey Form NJ-1065 with the New Jersey Division of Taxation by the 15th day of the fourth month following the close of the partnership's taxable year. For more information on partnership filing, see Form NJ-1065 and instructions.

## **Estimated Tax**

*Estimated tax* means the amount which you estimate to be your income tax for the taxable year after subtracting withholdings and other credits.



You are required to make estimated tax payments using Form NJ-1040-ES

when your estimated tax exceeds \$400. Instructions for computing the estimated tax and making the payments are included with the form. Review the amount of your New Jersey gross income tax on your expected gross income (after deductions and credits) to determine if you need to make estimated tax payments for 2012.

To avoid having to make estimated tax payments, you may ask your employer to withhold an additional amount from your wages by completing Form NJ-W4. Failure to file a Declaration of Estimated Tax or to pay all or part of an underpayment *will result in interest charges* on the underpayment.

**Underpayment of Estimated Tax.** If you failed to make all of the required estimated tax payments as described above, you should obtain Form NJ-2210, Underpayment of Estimated Tax by Individuals, Estates or Trusts, and instructions. Complete Form NJ-2210 to determine if interest is due and if so, calculate the amount. Enter on Line 42 the amount of interest due from line 19, Form NJ-2210. Be sure to check the box at Line 42 and enclose Form NJ-2210 with your return.

For more information see Tax Topic Bulletin GIT-8, *Estimating Income Taxes*.

## Amended Returns

If you received an additional tax statement (W-2 or 1099) after your return was filed, or you discovered that you made any error or omission on your return, file an amended tax return by completing a new NJ-1040NR and writing **AMENDED** across the top. If you are amending an item of income, deduction, or credit that requires a supporting schedule or form, you must enclose the applicable schedule or form. If your original return was filed electronically, enclose *all* supporting

#### Amended Returns - continued

schedules or forms (W-2, NJK-1, etc.) that you would have enclosed if you had filed the original return on paper — including those that support items that are not being amended. Do not use Form NJ-1040X to amend a nonresident return.

#### **Changes in Your Federal Income Tax.**

If you receive a notice from the Internal Revenue Service that they changed your reported income, and that change altered your New Jersey taxable income, you must notify the Division of the change in writing within 90 days. File an amended tax return and pay any additional tax due. If you file an amended Federal return which changes your New Jersey taxable income, you must file an amended New Jersey return within 90 days.

## Accounting Method

Use the same accounting method for New Jersey gross income tax that you used for Federal income tax purposes. Income must be recognized and reported in the same period as it is recognized and reported for Federal income tax purposes.

# Rounding Off to Whole Dollars

When completing your return and any accompanying schedules, you may show the money items in whole dollars. If you have to add two or more items to figure the total to enter on a line, include cents when adding the items and round off only the total. When entering the rounded total on the line, you may eliminate any amount under 50 cents and increase any amount 50 cents or more to the next higher dollar. If you do round off, do so for all amounts. When rounding, enter zeros in the space provided for cents.

## Penalties, Interest, and Collection Fees

Penalty and interest should be included with the payment of any tax due.

#### Late Filing Penalty

5% per month (or fraction of a month) up to a maximum of 25% of the outstanding tax liability when a return is filed after the due date or extended due date. A penalty of \$100 for each month the return is late may also be imposed.

#### Late Payment Penalty

5% of the outstanding tax balance may be imposed.

#### Interest

3% above the prime rate for every month or fraction of a month the tax is unpaid, compounded annually. At the end of each calendar year, any tax, penalties, and interest remaining due (unpaid) will become part of the balance on which interest is charged.

#### **Collection Fees**

In addition, if your tax bill is sent to our collection agency, a referral cost recovery fee of 10% of the tax due will be added to your liability. If a certificate of debt is issued for your outstanding liability, a fee for the cost of collection of the tax may also be imposed.

### Signatures

Sign and date your return in blue or black ink. Both husband and wife/civil union partners must sign a joint return. The signature(s) on the form you file must be original; photocopied signatures are not acceptable. A return without the proper signatures cannot be processed and will be returned to you. This causes unnecessary processing delays and may result in penalties for late filing.

**Preparer Authorization.** Because of the strict provisions of confidentiality, Division of Taxation personnel may not discuss your return or enclosures with anyone other than you without your written authorization. If, for any reason, you want a Division of Taxation representative to discuss your tax return with the individual who signed your return as your "Paid Tax Preparer," we must have your permission to do so. To authorize the Division of Taxation to discuss your return and enclosures with your "Paid Tax Preparer," check the box above the preparer's signature line.

**Tax Preparers.** Anyone who prepares a return for a fee must sign the return as a "Paid Preparer" and enter his or her social security number or Federal preparer tax

identification number. Include the company or corporation name and Federal identification number, if applicable. A tax preparer who fails to sign the return or provide a tax identification number may incur a \$25 penalty for each omission. Someone who prepares your return but does not charge you should not sign your return.

NOTE: For the 2011 taxable year and later, preparers that reasonably expect to prepare 11 or more individual gross income tax resident returns (including those filed for trusts and estates) during the tax year must use electronic methods to file those returns for which an electronic filing option is available. At this time, there is no electronic filing option available for a New Jersey fiduciary return, Form NJ-1041 (or Form NJ-1041SB for a small business trust). Although the fiduciary returns are currently not filed electronically, preparers must include the number of fiduciary returns they expect to prepare when determining whether they must file all other returns electronically. A tax preparer is liable for a penalty of \$50 for each return he or she fails to file electronically when required to do so.

## **Keeping Tax Records**

Keep copies of your tax returns and the supporting documentation of income, age and/or disability, deductions, and credits until the statute of limitations has expired for each return. Generally, this is three years after the filing date or two years from the date the tax was paid, whichever is later.

#### Privacy Act Notification

The Federal Privacy Act of 1974 requires an agency requesting information from individuals to inform them why the request is being made and how the information is being used.

Your social security number is used primarily to account for and give credit for tax payments. The Division of Taxation also uses social security numbers in the administration and enforcement of all tax laws for which it is responsible.

# Federal/State Tax Agreement

The New Jersey Division of Taxation and the Internal Revenue Service have entered into a Federal/State Agreement to exchange income tax information in order to verify the accuracy and consistency of

## Name and Address

Place the peel-off label from the front of this booklet in the name and address section at the top of the return. **Do not** use the label if any of the information is incorrect. If your label contains inaccurate information or you do not have a label, print or type your name (last name first), complete address, and zip code in the spaces provided. Also include your spouse's/civil union partner's name if filing jointly. Your refund and next year's form will be sent to the address you provide. If your legal residence and the address on the return differ, enclose a statement of explanation to avoid a delay in processing.

## Social Security Number

Your social security number(s) is not printed on your name and address label. **You must enter your social security number(s)** in the space provided on the return. If your filing status is married/CU couple, filing joint return, remember to report both filers' numbers in the order in which the names are listed on the return.

If you (or your spouse/civil union partner) do not have a social security number, file Form SS-5 with the Social Security Administration to apply for one. Taxpayers who are not eligible for a social security number must file Form W-7 with the Internal Revenue Service to obtain an individual taxpayer identification number (ITIN). Enter on Form NJ-1040NR the same number (social security number or ITIN) that you entered on your Federal income tax return. If you (or your spouse/ civil union partner) applied for but have not received an ITIN by the return due date, enclose a copy of your Federal Form W-7 application with your New Jersey income tax return.

information reported on Federal and New Jersey income tax returns.

### Fraudulent Return

Any person who deliberately fails to file a return, files a fraudulent return, or

attempts to evade the tax in any manner may be liable for a penalty up to \$7,500 or imprisonment for a term between three and five years or both.

## 2011 Form NJ-1040NR Line-by-Line Instructions

**NOTE:** A copy of Form W-7 (or W-7A) cannot be used in place of a valid social security number, ITIN, or ATIN for a dependent when completing Line 13, Dependents' Information.

## State of Residency

Indicate the place outside New Jersey where you resided for the period covered by this return.

## NJ Residency Status

If you were a New Jersey resident for any part of the taxable year, list the month, day, and year your residency began and the month, day, and year it ended.

## Filing Status (Lines 1-5)

TAX TIP

In general, you must use the same filing status on your New Jersey return as you do for Federal income tax purposes, unless you are a partner in a civil union. Indicate the appropriate filing status. Check **only** one box.

Partners in a civil union

recognized under New Jersey law **must file** their New Jersey income tax returns using the same filing statuses accorded spouses under New Jersey Gross Income Tax Law. Civil union partners may not use the filing status single. Any reference in this booklet to a spouse also refers to a partner in a civil union (CU) recognized under New Jersey law. More information on civil unions, including legally sanctioned samesex relationships established outside New Jersey, can be found on the Division's Web site (www.state.nj.us/treasury/ taxation/).

**Single.** Your filing status is single if you are unmarried or not a partner in a civil union on the last day of the tax year, and you do not qualify for head of household

or qualifying widow(er)/surviving civil union partner status below.

Married/Civil Union Couples. If both you and your spouse/civil union partner were nonresidents of New Jersey during the entire taxable year, and only one of you earned, received, or acquired income from New Jersey sources, the spouse/civil union partner who had income from New Jersey sources may file a separate New Jersey return even if a joint Federal return was filed. The spouse/civil union partner with income from New Jersey sources computes income and exemptions as if a Federal married, filing separate return had been filed. You have the option of filing a joint return, but remember, joint income would be reported in Column A of Form NJ-1040NR.

If one spouse/civil union partner was a nonresident and the other a resident of New Jersey during the entire taxable year and both had income from New Jersey sources, separate New Jersey returns may be filed (the nonresident files a nonresident return and the resident files a resident return). Each computes income and exemptions as if Federal married, filing separate returns had been filed. You have the option of filing a joint resident return, but remember, joint income would be taxed as if both were residents.

If you are filing separately, be sure to enter the name and social security number of your spouse/civil union partner in the space provided under Line 3.

**NOTE:** You may file jointly or separately only if you were married or a partner in a civil union on the last day of the tax year.

**Head of Household.** If you meet the requirements to file as head of household for Federal income tax purposes, you may file as head of household for New Jersey. Certain married individuals/civil union

#### Filing Status (Lines 1-5) - continued

partners living apart may file as head of household for New Jersey if they meet the requirements to file as head of household for Federal purposes.

#### Qualifying Widow(er)/Surviving CU Partner. If your spouse/civil union part-

ner died during the year, you may file a joint return for the two of you provided you did not remarry or enter into a new civil union before the end of the year. You may be eligible to use the filing status "qualifying widow(er)/surviving CU partner" for each of the *two tax years after the year in which your spouse/ civil union partner died* if you pay more than one-half of the cost of keeping up a home for yourself and at least one child, stepchild, adopted child, or foster child who qualifies as your dependent.

**Domestic Partners.** If you were a member of a domestic partnership registered in New Jersey, you are not considered to be married or in a civil union. Do not use either the joint or separate filing statuses at Lines 2 and 3. However, if you also entered into a legally sanctioned same-sex relationship outside New Jersey, you may still be able to use the joint or separate filing statuses for married/CU couples. For more information, see the Division's Web site (www.state.nj.us/treasury/taxation/) and Tax Topic Bulletin GIT-4, *Filing Status*.

# Exemptions - Personal Line 6 - Regular Exemptions

As a taxpayer you may claim a personal exemption for yourself, even if you are a minor who is claimed as a dependent on your parents' return. For your convenience, "Yourself" is already checked. If you are married or in a civil union and filing a joint return, check the spouse/CU partner box as well.

If you were a member of a domestic partnership that was registered in New Jersey on the last day of the tax year, you may claim an exemption for your domestic partner **only if he or she does not file a New Jersey income tax return.** You must enclose a copy of your New Jersey Certificate of Domestic Partnership the first time you claim the exemption, and you may be asked to provide additional *information.* If you are claiming this exemption, check the domestic partner box. Add the number of boxes checked and enter the result on Line 6.

## Line 7 - Age 65 or Older

If you were 65 years of age or older on the last day of the tax year, you are eligible for an additional exemption. If you are filing a joint return, an additional exemption is also available if your spouse/ civil union partner was 65 years of age or older on the last day of the tax year. This exemption is not available for a domestic partner or for your dependents. You must enclose proof of age such as a copy of a birth certificate, driver's license, or church records with your return the first *time you claim the exemption(s)*. Check the appropriate box(es). Add the number of boxes checked and enter the result on Line 7

# Line 8 - Blind or Disabled

If you were blind or disabled on the last day of the tax year, you are eligible for an additional exemption. If you are filing a joint return, an additional exemption is also available if your spouse/civil union partner was blind or disabled on the last day of the tax year. This exemption is not available for a domestic partner or for your dependents. "Disabled" means total and permanent inability to engage in any substantial gainful activity because of any physical or mental impairment, including blindness. You must enclose a copy of the doctor's certificate or other medical records with your return the first time you *claim the exemption(s)*. This information need not be submitted each year provided there is no change in your condition. Check the appropriate box(es). Add the number of boxes checked and enter the result on Line 8.

# Exemptions - Dependency Line 9 - Dependent Children

You may claim an exemption for each dependent child who qualifies as your dependent for Federal income tax purposes. Enter the number of your dependent children on Line 9.

# Line 10 - Other Dependents

You may claim an exemption for each other dependent who qualifies as your dependent for Federal income tax purposes. Enter the number of your other dependents on Line 10.

## Line 11 - Dependents Attending Colleges

You may claim an additional exemption for each dependent claimed on Line 9 or 10 if all the requirements below are satisfied. **This exemption is not available to you or your spouse/civil union partner or your domestic partner**.

### Requirements

- Student must be **under 22 years of age** for the entire tax year. (This means that the student's 22nd birthday will not occur until 2012 or later.)
- Student must attend full-time. "Fulltime" is determined by the institution.
- Student must spend at least some part of each of five calendar months of the tax year at school.
- The educational institution must be an accredited college or postsecondary institution, maintain a regular faculty and curriculum, and have a body of students in attendance.
- You must have paid one-half or more of the tuition and maintenance costs for the student. Financial aid received by the student is not calculated into your cost when totaling one-half of your dependent's tuition and maintenance. However, the money earned by students in College Work Study Programs is income and is taken into account.

Enter the number of exemptions for your qualified dependents attending colleges on Line 11.

## Line 12 - Totals

Add Lines 6, 7, 8, and 11 and enter the total on Line 12a. Add Lines 9 and 10 and enter that total on Line 12b.

## Line 13 - Dependents' Information



You must enter on Line 13 the full name, social security number, and year of Line 13 - Dependents' Information - continued

**Gross Income** includes the following:

- Wages and other compensation
- Interest and dividends
- Earnings on nonqualified withdrawals from qualified state tuition program accounts, including the New Jersey Better Educational Savings Trust Program (NJBEST) accounts
- Net profits from business, trade, or profession
- Net gains or income from sale or disposition of property
- Pensions, annuities, and IRA withdrawals
- Net distributive share of partnership income
- Net pro rata share of S corporation income
- Net rental, royalty, and copyright income
- Net gambling winnings, including New Jersey Lottery winnings from prize amounts exceeding \$10,000
- Alimony
- Estate and trust income
- Income in respect of a decedent
- Prizes and awards, including scholarships and fellowships (unless they satisfy the conditions on page 25)
- Value of residence provided by employer
- · Fees for services rendered, including jury duty

New Jersey gross income also **includes** the following which are not subject to Federal income tax:

- Interest from obligations of states and their political subdivisions, other than New Jersey and its political subdivisions
- Income earned from foreign employment
- Certain contributions to pensions and tax-deferred annuities
- Employee contributions to Federal Thrift Savings Funds, 403(b), 457, SEP, or any other type of retirement plan other than 401(k) Plans

birth for each dependent child or other dependent claimed on Lines 9 and/or 10. If you have more than four dependents, enter the required information for the first four dependents on Lines 13a - d and enclose a statement with the return listing the information for the *additional* dependents.

The dependents you list must be the same persons who qualify as your dependent children or other dependents for Federal income tax purposes. Enter the same social security number, individual taxpayer identification number (ITIN), or adoption taxpayer identification number (ATIN) for each dependent that you entered on your Federal return. If you do not provide a valid social security number, ITIN, or ATIN for a dependent claimed on Lines 9 and/or 10, the exemption will be disallowed.

To obtain an ATIN, file Form W-7A, Application for Taxpayer Identification Number for Pending U.S. Adoptions, with the

Internal Revenue Service. See page 14 for information on obtaining a social security number or ITIN.

## **Gubernatorial Elections Fund**

The Gubernatorial Elections Fund, financed by taxpayer designated \$1 contributions, provides partial public financing to qualified candidates for the office of Governor of New Jersey. With its contribution and expenditure limits, the Gubernatorial Public Financing Program has since 1977 assisted 67 candidates to conduct their campaigns free from the improper influence of excessive campaign contributions. Operation of the program has also permitted candidates of limited financial means to run for election to the State's highest office. As a condition of their receipt of public financing, candidates must agree to participate in two debates which provide the public with an opportunity to hear the views of each candidate. For more information on the Gubernatorial Public Financing

Program, contact the New Jersey Election Law Enforcement Commission at 1-888-313-ELEC (toll-free within New Jersey) or 609-292-8700 or write to:

NJ ELECTION LAW ENFORCEMENT COMMISSION PO BOX 185

TRENTON NJ 08625-0185

Lists of contributors to gubernatorial candidates and copies of reports filed by gubernatorial candidates may be viewed on the Election Law Enforcement Commission Web site at: www.elec.state.nj.us.

Participation in the \$1 income tax checkoff protects the continuity and integrity of the Gubernatorial Elections Fund by providing that funds will be reserved for future gubernatorial elections thereby deterring the use of needed funding for other purposes. If you want to designate \$1 to go to help candidates for governor pay campaign expenses, check the "Yes" box in the Gubernatorial Elections Fund section of the return. If you are filing a joint return, your spouse/civil union partner may also designate \$1 to this fund by checking "Yes." Checking the "Yes" box will not in any way increase your tax liability or reduce your refund.

# Income (Lines 14–26)

Enter on Lines 14 through 26 the amount of gross income received while a nonresident of New Jersey during the taxable year for each of the various categories of income.

In Column A, report your gross income from all sources (both inside and outside New Jersey). **These figures cannot be copied from the figures reported on the Federal return**. *Reportable income* means income that would be taxable if you were a New Jersey resident. Married/ civil union couples filing a joint return must report the income of both spouses/ civil union partners in Column A, even if only one had income from New Jersey.

In Column B, enter the income that comes from New Jersey sources. For every entry in Column A, there should be an entry on the corresponding line in Column B. If none of your income is from New Jersey sources, enter "0" in Column B. Your final Income (Lines 14–26) - continued

tax liability is based on the percentage of your income from New Jersey sources.

### Income of a Nonresident Subject to

**Tax.** Some examples of income taxable to a nonresident include:

- 1. Wages, salaries, tips, fees, commissions, bonuses, and other payments received, whether in cash or in property, for services performed in New Jersey;
- Profits and other income from a business, trade, profession, or partnership conducted in New Jersey;
- 3. Rents or royalties from real and tangible personal property located in New Jersey or from other business activities in New Jersey;
- 4. Gains from the sale of your principal residence or other real estate located in New Jersey;
- Gambling winnings from New Jersey sources such as winnings from a casino or racetrack located in New Jersey, including New Jersey Lottery winnings from prize amounts exceeding \$10,000;
- 6. Income of a New Jersey S corporation allocated to New Jersey.

Income or losses which a nonresident taxpayer receives from a business entity (i.e., sole proprietorship, partnership, LLP, or LLC) located in New Jersey will not be deemed to be derived from New Jersey sources if the business entity's only activity is the purchase, holding, or sale of intangible personal property, such as commodities or securities, and such intangible personal property is not held for sale to customers.

*Gross income* means all income you received in the form of money, goods, property, and services unless specifically exempt by law.



Important! A net loss in any category of income cannot be reported as

such on Form NJ-1040NR. A loss within one category of income may be applied against other income within the same category. However, a net loss in one category of income cannot be

### **Exempt Income**

The following income is not taxable to residents or nonresidents. These items should **not** appear anywhere on your nonresident return (Column A or Column B).

- Federal Social Security
- Railroad Retirement (Tier 1 and Tier 2)
- United States military pensions and survivor's benefit payments
- Life insurance proceeds received because of a person's death
- Employee's death benefits
- Permanent and total disability, including VA benefits
- Temporary disability received from the State of New Jersey or as third-party sick pay
- Workers' Compensation
- Gifts and inheritances
- Qualifying scholarships or fellowship grants
- New Jersey Lottery winnings from prizes in the amount of \$10,000 or less
- Unemployment Compensation
- Family Leave Insurance (FLI) benefits
- Interest and capital gains from: (a) Obligations of the State of New Jersey or any of its political subdivisions; or (b) Direct Federal obligations exempt under law, such as U.S. Savings Bonds and Treasury Bills, Notes, and Bonds
- Earnings on qualified withdrawals from qualified state tuition program accounts, including the New Jersey Better Educational Savings Trust Program (NJBEST) accounts
- Distributions paid by mutual funds to the extent the distributions are attributable to interest earned on Federal obligations
- Certain distributions from "New Jersey Qualified Investment Funds"
- Employer and employee contributions to 401(k) Salary Reduction Plans (but **not** Federal Thrift Savings Funds)
- Some benefits received from certain employer-provided cafeteria plans (but not salary reduction or premium conversion plans). See Division Technical Bulletin TB-39
- Benefits received from certain employer-provided commuter transportation benefit plans (but not salary reduction plans). See Division Technical Bulletin TB-24R
- Contributions to and distributions from Archer MSAs if they are excluded for Federal income tax purposes
- Direct payments and benefits received under homeless persons assistance programs
- Income tax refunds (New Jersey, Federal, and other jurisdictions)
- Welfare
- Child support
- Amounts paid as reparations or restitution to Nazi Holocaust victims
- Assistance from a charitable organization, whether in the form of cash or property

applied against income or gains in another. In case of a net loss in any category, enter "0" for that category. No carryback or carryover of losses is permitted under New Jersey law.

# Line 14 - Wages, Salaries, Tips, etc.

## COLUMN A

Enter the total amount you received during the taxable year from wages, salaries, tips, fees, commissions, bonuses, and other payments received for services performed as an employee. Include all payments you received whether in cash, benefits, or property.

Enter the total of State wages, salaries, tips, etc. from **all** employment both inside and outside New Jersey. **Be sure to take the figure(s) from the "State wages" box on your W-2(s).** See sample W-2 on page 18. All W-2(s) must be enclosed with your tax return.

#### Line 14 - Wages, Salaries, Tips, etc. - continued

**NOTE:** The "State wages" figure on W-2(s) you received from employment outside New Jersey may need to be adjusted to reflect New Jersey tax law.

Nonresident servicepersons, see page 8.

#### Pension and annuity income or early retirement benefits should not be included on this line but should be reported on Line 21.

**Retirement Plans.** Under New Jersey law, contributions to retirement plans (other than 401(k) Plans) are included in the State wages figure on the W-2 in the year the wages are earned. This may cause your State wages figure to be higher than your Federal wages figure.

**Meals and/or Lodging.** You may exclude from the amount reported on Line 14 meals and/or lodging reported as wages on your W-2 provided that:

- 1. The meals and/or lodging were furnished on the business premises of your employer; and
- 2. The meals and/or lodging were furnished for the convenience of your employer; and

For lodging only:

You were required to accept the lodging as a condition of your employment.

If you exclude the value of meals and/ or lodging from your wages, you **must** enclose a signed statement explaining how you have met these conditions. If the statement is not enclosed, your wages will be adjusted to represent the full amount shown on your W-2.

Food and maintenance payments made to New Jersey State Police officers as part of their union contract **cannot** be excluded from gross income. These payments do not meet the criteria above.

**Employee Business Expenses.** Employee business expenses are **not** deductible for New Jersey gross income tax purposes. However, you may exclude from the amount reported on Line 14 reimbursements for employee business expenses reported as wages on your W-2 provided that:

- 1. The expenses for which you are reimbursed are job-related expenses;
- 2. You are required to and do account for these expenses to your employer; and
- 3. You are reimbursed by your employer in the exact amount of the allowable expenses.

If you receive excludable reimbursements for employee business expenses which are included in your wages on your W-2, enclose a statement explaining the amount you are excluding and your reasons for excluding this amount. Also enclose a copy of your Federal Form 2106.

Federal Statutory Employees. If you are considered a "statutory employee" for

Employee's social security nu For Official Use Only OMB No. 1545-0008 Void 22222 b Employer identification number (EIN Wages, tips, other compensation c Employer's name, address, and ZIP code 3 So Soc Me and tips Medica So Alloc d Control Numb e benefits l2a Empl instructions for box 12 ne and 13 14 0 UI/WF/SWF - \$125.80 DI - \$148.00 DI P.P. #(Private Plan No.) Employee's address and ZIP code 18 Local wages, tips, etc 16 State wages, tips, etc 9 Local income tax 20 Locality nan NJ 234-567-890/000 32,250.00 525.00 FLI P.P. # (Private Plan No.) 17.76 - FL Wage and Tax Department of the Treasury-Internal Revenue Service 201 For Privacy Act and Paperwork Reduction Act Notice, see back of Copy D Statement

# Sample W-2 (This form is for illustration only and is not reproducible.)

Federal income tax purposes, you may not deduct your business expenses unless you are self-employed or an independent contractor under New Jersey law. The Federal label of "statutory employee" has no meaning for New Jersey gross income tax purposes. Business expenses may only be deducted from the business income of a self-employed individual. See the instructions for Line 17 (Net Profits From Business).

Moving Expenses. Moving expenses are not deductible for New Jersey gross income tax purposes. However, you may exclude from the amount reported on Line 14 reimbursements for the following moving expenses if the Federal requirements to claim moving expenses were met and the expenses were included in wages on your W-2.

- 1. The cost of moving your household goods and personal effects from the old home to the new home.
- 2. The actual expenses incurred by you for traveling, meals, and lodging when moving you and your family from your old residence to your new residence.

Reimbursements for any other moving expenses may **not** be excluded from income.

If you receive excludable reimbursements for moving expenses which are included in your wages on your W-2, enclose a statement explaining the amount you are excluding and your reasons for excluding this amount. Also enclose a copy of your Federal Form 3903.

**Compensation for Injuries or Sickness.** Certain amounts received for personal injuries or sickness are not subject to tax. You may exclude from the amount reported on Line 14 such amounts included as wages on your W-2 provided that:

- 1. The payments must be compensation for wage loss which results from absence due to injury or sickness of the employee; and
- 2. The payments must be due and payable under an enforceable contractual obligation under the plan; and

#### Line 14 - Wages, Salaries, Tip, etc. - continued

3. The payments must not relate to sick leave wage continuation, the taking of which is largely discretionary and the payments are made regardless of the reason for absence from work.

If such payments are included in the State wages figure on your W-2, you must file Form NJ-2440 with your New Jersey return to exclude them.

#### COLUMN B

Enter the portion of your wages, salaries, etc. that comes from New Jersey sources. If zero, enter "0."

Pennsylvania residents, see page 6. Nonresident servicepersons and nonmilitary spouses/civil union partners of military personnel, see page 8.

If you had wage/salary income earned partly within and partly outside of New Jersey, and you cannot easily determine the amount of income from New Jersey, see Part III on page 34.

Do not use Part III if your wage/salary income is based on volume (the amount of sales or amount of business transacted). Instead, enter on Line 14 the portion of your wage/salary income calculated using the following formula:

 $\frac{\text{NJ Vol.}}{\text{Total Vol.}} \times \text{Vol. Income} = \text{Line 14, Col. B}$ 

In determining where the business was transacted, the location where the services or sales were actually performed is the deciding factor. An explanation of how you computed the amount of wage/salary income must be enclosed with your return.

#### Line 15 - Interest Income

#### COLUMN A

Enter all of your reportable interest from sources both inside and outside of New Jersey on Line 15, Column A. New Jersey reportable interest income includes interest from the following:

- Banks
- Savings and loan associations
- Credit unions
- Savings accounts
- Earnings on nonqualified withdrawals from qualified state tuition program accounts, including the New Jersey

Better Educational Savings Trust Program (NJBEST) accounts

- Distributions from Coverdell education savings accounts (ESAs), but only the earnings portion
- Checking accounts
- Bonds and notes
- Certificates of deposit
- Ginnie Maes
- Fannie Maes
- Freddie Macs
- Repurchase agreements
- Life insurance dividends
- Obligations of states and their political subdivisions, other than New Jersey
- Any other interest not specifically exempt

Interest received by your sole proprietorship is reportable as net profits from business on Line 17. Your portion of interest earned and received by a partnership, an estate or trust or, in general, an S corporation is reportable as distributive share of partnership income on Line 22, net income from estates or trusts on Line 25, or net pro rata share of S corporation income on Line 23.

For detailed information regarding the reporting of partnership or S corporation income, see Tax Topic Bulletin GIT-9P, *Income From Partnerships*, or GIT-9S, *Income From S Corporations*. For information regarding grantor trusts see the reporting instructions for Line 25 on page 25. Interest paid or deemed to have been paid to you by a partnership or an S corporation and reportable to you on Form 1099 must be included on Line 15 in Column A.

#### Forfeiture Penalty for Early With-

**drawal.** If you incur a penalty by withdrawing a time deposit early, you may subtract the amount of the penalty from your interest income.

If your reportable interest income on Line 15, Column A, is more than \$1,500, enclose a copy of Schedule B, Federal Form 1040 or 1040A.

Do not report tax-exempt interest on Line 15. New Jersey tax-exempt interest income includes:

• Obligations of the State of New Jersey or any of its political subdivisions

- Direct Federal obligations such as U.S. Savings Bonds and Treasury Bills, Notes, and Bonds
- Earnings on qualified withdrawals from qualified state tuition program accounts, including the New Jersey Better Educational Savings Trust Program (NJBEST) accounts
- Sallie Maes
- CATS
- TIGRs
- Certain distributions from "New Jersey Qualified Investment Funds"
- Distributions paid by mutual funds to the extent the distributions are attributable to interest earned on Federal obligations

### New Jersey Qualified Investment

**Funds.** A New Jersey Qualified Investment Fund is a regulated investment company in which at least 80% of the fund's investments (other than cash or receivables) are obligations issued either directly by the Federal government or the State of New Jersey or any of its political subdivisions. The Fund must complete and retain Form IF-1, Certification of Qualified Investment Fund, to document its status. This certification need not be filed with the Division of Taxation but must be made available upon request.

If you received a distribution from a qualified investment fund, you may exclude from your income the portion of the distribution which comes from the qualified exempt obligations. The taxable portion of the distribution, if any, is reported as dividends on Line 16. By February 15, shareholders should be notified by the New Jersey qualified investment fund of the portion of their distribution that may be excluded from income. Contact your broker to determine whether your fund qualifies.

#### Do not report interest earned on your IRA(s) on Line 15, Interest Income. If you made a withdrawal from your IRA during the year, see the instructions for Line 21.

For more information on tax-exempt interest income, see Tax Topic Bulletin GIT-5, *Exempt Obligations*.

Line 15 - Interest Income - continued

#### COLUMN B

Only interest received as a result of a business or profession carried on in New Jersey and not properly reportable as net profits from business, distributive share of partnership income, net income from estates or trusts, or net pro rata share of S corporation income should be reported on Line 15, Column B. See instructions for Line 15, Column A. **Do not report inter**est from personal accounts.

## Line 16 - Dividends

### COLUMN A

Enter on Line 16, Column A, the amount of dividends received during the year from investments (e.g., from stocks, mutual funds) or other income-producing activities which do not constitute a trade or business. The total amount of dividends received, **regardless of where earned**, must be reported.

Dividends received by your sole proprietorship are reportable as net profits from business on Line 17. Your portion of dividends earned and received by a partnership, an estate or trust or, in general, an S corporation are reportable as distributive share of partnership income on Line 22, net income from estates or trusts on Line 25, or net pro rata share of S corporation income on Line 23. For detailed information regarding the reporting of partnership income or S corporation income and distributions, see Tax Topic Bulletin GIT-9P, Income From Partnerships, or GIT-9S, Income From S Corporations. For information regarding grantor trusts see the reporting instructions for Line 25 on page 25.

**Capital Gains Distributions.** Capital gains distributions you receive from mutual funds or other regulated investment companies are reported on Line 57, Part I and are not to be included as dividends.

**Tax-Free Distributions.** A distribution which is a return of your investment or capital and does not come from earnings or profits is a nontaxable capital or tax-free distribution. These distributions reduce the basis of the stock or investment and are not taxable until your investment is fully recovered.

**Insurance Premiums.** Dividends received from insurance companies are not taxable unless the dividends received exceed the premiums paid. Any interest from accumulated insurance dividends must be reported on Line 15, Column A.

## COLUMN B

Only dividends received as a result of a business or profession carried on in New Jersey and not properly reportable as net profits from business, distributive share of partnership income, net income from estates or trusts, or net pro rata share of S corporation income should be reported on Line 16, Column B. See instructions for Line 16, Column A. **Do not report dividends from personally held securities.** 

## Line 17 - Net Profits From Business

### COLUMN A

Report the net profits from your business, trade, or profession, whether carried on inside or outside New Jersey, on Line 17, Column A. To determine your New Jersey profit (or loss), first complete a Federal Schedule C (or Schedule C-EZ or F). Use the same accounting method (cash or accrual) that you used for Federal income tax purposes. In the case of a loss, enter "0" on Line 17. Enclose a copy of the Federal Schedule C (or C-EZ or F) with your return. To comply with New Jersey income tax law you must make the following adjustments to your Federal Schedule C (or C-EZ or F):

- 1. Add any amount you deducted for taxes based on income.
- 2. Subtract interest you reported on Federal Schedule C (or C-EZ or F) which is exempt for New Jersey purposes but taxable for Federal purposes.
- 3. Add interest not reported on Federal Schedule C (or C-EZ or F) from states or political subdivisions outside of New Jersey which is exempt for Federal purposes.
- 4. Deduct the remaining 50% of meal and entertainment expenses (that were disallowed on the Federal return).
- 5. Deduct your qualified contributions to a self-employed 401(k) plan.

Contributions to a plan in excess of the Federal limits, which are not an allowable deduction for Federal tax purposes, are also not deductible for New Jersey purposes.

- 6. Add interest and dividends that were derived in the conduct of a trade or business.
- 7. Add or subtract income or losses derived in the conduct of a trade or business from rentals, royalties, patents, or copyrights.
- 8. Add or subtract gains or losses from the sale, exchange, or other disposition of the trade or business's property.
- 9. Add or subtract the net adjustment from the Gross Income Tax Depreciation Adjustment Worksheet GIT-DEP, Part 1, line 7. Be sure to retain the completed worksheet for your records.
- Subtract the New Jersey allowable IRC section 199 deduction, which must be calculated on Form 501-GIT, Domestic Production Activities Deduction.

Sole proprietors engaged in providing "primary care" medical and/or dental services at a qualified practice located in or within five miles of a designated Health Enterprise Zone (HEZ) may qualify for a deduction on Line 34. For information on eligibility requirements and how to calculate the HEZ deduction, see Division Technical Bulletin TB-56.

## COLUMN B

Enter the portion of your business income that comes from New Jersey sources. If zero, enter "0." If you carry on business both inside and outside New Jersey, you must complete and enclose Form NJ-NR-A for each business.

Do not include in Column B net profits (or losses) which you received from a business entity located in New Jersey if the business entity's only activity is the purchase, holding, or sale of intangible personal property, such as securities or commodities, and such intangible personal property is not held for sale to

Line 17 - Net Profits From Business - continued

customers. You must, however, include such net profits in Column A.

Anyone engaged in a business, trade, profession, or occupation in New Jersey must register with the State for tax purposes by filing a Business Registration Application, Form NJ-REG. Form NJ-REG may be filed online through the Division of Revenue's New Jersey Business Gateway Registry Services at:

www.state.nj.us/treasury/revenue/.

## Line 18 - Net Gains or Income From Disposition of Property

#### **COLUMN A**

Enter on Line 18, Column A, the amount of net gains from Part I, Line 59. See page 33.

#### COLUMN B

Enter the net gains or income from New Jersey sources. If zero, enter "0."

## Line 19 - Net Gains or Income From Rents, Royalties, Patents, and Copyrights

#### COLUMN A

Enter on Line 19, Column A the amount of net gains or income from Part II, Line 62. See page 33.

#### COLUMN B

Enter your net gains or income from New Jersey sources. If zero, enter "0."

## Line 20 - Net Gambling Winnings

TAX TIP New Jersey Lottery win-

nings from prize amounts exceeding \$10,000 are tax-

able for New Jersey gross income tax purposes. The individual prize amount, not the total amount of New Jersey Lottery winnings over the year, determines taxability.

## COLUMN A

Enter on Line 20, Column A, the amount of your net gambling winnings from both inside and outside New Jersey. You may deduct your gambling losses from your winnings that occurred during the same year. You may use New Jersey Lottery losses to offset other gambling

winnings. If your net gambling winnings are less than zero, enter "0."

You must be able to substantiate gambling losses used to offset winnings reported on your New Jersey nonresident income tax return. Evidence of losses may take several forms, including a daily log or journal of wins and losses, canceled checks, losing pari-mutuel tickets, losing lottery tickets, etc. With respect to winnings or losses resulting from casino gambling, letters from casinos which purport to "rate" the gambling activity of an individual or "estimate" losses are acceptable as part of the evidential material required to prove losses.

Winnings or losses from lotteries may be reported on this line. **Remember, do not** include any winnings from prizes in the amount of \$10,000 or less from the New Jersey State Lottery.

Although no specific rider to the New Jersey income tax return is required to substantiate gambling losses, it is suggested that if you enter gambling winnings net of losses on Line 20 of the return, you should note the total winnings and total losses on a supporting schedule. This procedure may eliminate certain questions in the event the return is selected for audit

#### COLUMN B

Enter your net gambling winnings from New Jersey sources. Gambling losses incurred from sources outside New Jersey may not be used to offset gambling winnings from New Jersey sources. If zero, enter "0."

# Line 21 - Pensions, Annuities, and IRA Withdrawals

#### COLUMN A

Enter on Line 21, Column A, your reportable pensions, annuities, and certain IRA withdrawals. See page 24 for information on Roth IRAs. Pensions, annuities, and IRA withdrawals are reportable on the New Jersey return although the reportable amount may differ from the Federal amount.



If you (and/or your spouse/civil union partner if filing jointly) were 62

years of age or older or disabled and met the other requirements, you may be able to use the pension and other retirement income exclusions to reduce your gross income. See the instructions for Line 27a and Line 27b on page 26.

All state and local government, teachers', and Federal pensions, and Keogh Plans are treated in the same manner as pensions from the private sector. Amounts received as "early retirement benefits" and amounts received as pension on Schedule NJK-1, Partnership Return Form NJ-1065 are also reportable. Social Security and Railroad Retirement benefits are exempt from New Jersey income tax and should not be reported as pension income. Pension payments received by reason of total and permanent disability are also exempt. However, if you retired before age 65 on a total and permanent disability pension and continue to receive pension payments after age 65, your disability pension is then treated as an ordinary pension. See definition of "disabled" on page 15.

## Worksheet A Which Pension Method to Use

- 1. Amount of pension you will receive during the first three years (36 months) from the date of the first payment ...... 1.
- 2. Your contributions to the plan ...... 2.
- 3. Subtract line 2 from line 1 ...... 3.
  - (a) If line 3 is "0" or more, *and* both you and your employer contributed to the plan, you may use the Three-Year Rule Method.
  - (b) If line 3 is less than "0," or your employer did not contribute to the plan, you must use the General Rule Method.

(Keep for your records)

Line 21 - Pensions, Annuities, and IRA Withdrawals - continued

## 

\*The expected return on the contract is the amount receivable. If life expectancy is a factor under your plan, Federal actuarial tables must be used to compute the expected return. The Federal actuarial tables are contained in the Internal Revenue Service's Publication 939, *General Rule for Pensions and Annuities*. Contact the IRS for this publication. If life expectancy is not a factor under your plan, the expected return is found by totaling the amounts to be received.

# (Keep for your records)

If you are receiving a United States military pension or survivor's benefit payments, the military pension or survivor's benefit is not reportable for New Jersey gross income tax purposes, regardless of your age or disability status. Do not include such payments on Line 21, Column A, Form NJ-1040NR.

Military pensions are those resulting from service in the Army, Navy, Air Force, Marine Corps, or Coast Guard. This exemption does not apply to civil service pensions or annuities, even if the pension or annuity is based on credit for military service. Most military pensions and survivor's benefit payments are received from the U.S. Defense Finance and Accounting Service while a civil service annuity is received through the U.S. Office of Personnel Management.

Retirement plans (pensions, annuities, IRAs) are either noncontributory or contributory. A noncontributory plan is one to which you have not made contributions. A contributory plan is one to which **you have** made contributions, usually through payroll deductions. The amount you report on Line 21, Column A, will depend on whether or not you made contributions to the plan.

**Noncontributory Plans.** Amounts you receive from noncontributory plans are fully reportable. Include on Line 21, Column A, the total amount of the pension or annuity from your 1099-R.

### **Contributory Plans (Other Than**

**IRAs).** The total value of your pension or annuity consists of your contributions, your employer's contributions (if any), and earnings. In general, your contributions to a pension or annuity were taxed when they were made and are not reportable when withdrawn (except for 401(k) Plans). You must determine the reportable part of any distribution you receive. Use Worksheet A on page 21 to determine whether you should use the Three-Year Rule Method or the General Rule Method for your pension or annuity.

#### NOTE:

- If you received a distribution from a 401(k) Plan, see the section on 401(k) Plans before continuing.
- The reportable amount of an IRA withdrawal must be determined by completing Worksheet C, IRA Withdrawals, on page 23. **Do not use Worksheet A or B for an IRA withdrawal.**

Three-Year Rule Method. If you will recover your contributions within three years from the date you receive the first payment from the plan, and both you **and** your employer contributed to the plan, you may use the Three-Year Rule Method to determine your New Jersey reportable pension income. The Three-Year Rule allows you to exclude your pension and annuity payments from gross income until the payments you receive equal your contributions to the plan. Until that time, the amounts you receive, because they are considered your contributions, are not reportable and should not be entered on your return. Once you have received (recovered) an amount equal to the amount you contributed, the payments you receive are fully reportable.

Since the Three-Year Rule has been repealed for Federal income tax purposes, if you retired after July 1, 1986, the reportable amount of pension or annuity that you enter on your New Jersey return when using this method will differ from the amount you report on your Federal return.

General Rule Method. If you will not recover your contributions within three years from the date you receive the first payment from the plan, or your employer did not contribute to the plan, you must use the General Rule Method to determine your New Jersey reportable pension income. From the first year you receive your pension and every year thereafter, part of your pension will be excludable (the amount that represents your contributions) and part will be reportable. Use Worksheet B above to determine the reportable amount.

Complete Worksheet B the year in which you receive your first pension payment. Once calculated, use the percentage on line 3 to determine the reportable amount year after year. You must recalculate the percentage only if your annual pension payments decrease.

**401(k) Plans.** Beginning on January 1, 1984, New Jersey's treatment of 401(k) Plan contributions changed. After that date employee contributions to 401(k) Plans were no longer included in taxable wages when earned. If you made contributions to your 401(k) Plan prior to January 1, 1984, your distribution will be treated differently than if you made all of your contributions after this date.

1. All contributions made after January 1, 1984. If all of your contributions to the 401(k) Plan were made after January 1, 1984, then your distributions from the plan are fully reportable unless your contributions exceeded the Federal limit.

Line 21 - Pensions, Annuities, and IRA Withdrawals - continued

	IRA Withdrawals 011
Part I	Part II—Unrecovered Contributions
1. Value of IRA on 12/31/11.	(For Second and Later Years)
Include contributions made for the	
tax year from 1/1/12–4/15/121.	(a) Last year's unrecovered contributions.
2. Total distributions from IRA during the	From line 4 of last year's worksheet * (a)
tax year. Do not include tax-free rollovers2.	
3. Total value of IRA.	From line 2 of last year's
Add lines 1 and 2 3.	worksheet (b)
Unrecovered Contributions:	(c) Taxable portion of last year's
Complete either line 4a or 4b:	withdrawal. From line 7 of
4a. First year of withdrawal from IRA:	last year's worksheet (c)
Enter the total of IRA contributions	(d) Contributions recovered last
that were previously taxed 4a.	year. Subtract line (c) from line (b) (d)
4b. After first year of withdrawal	(e) This year's unrecovered contributions.
from IRA: Complete Part II. Enter	Subtract line (d) from line (a) (e)
amount of unrecovered contributions	(f) Contributions to IRA during current
from Part II, line (g)* 4b.	tax year. Do not include tax-free
5. Accumulated earnings in IRA on	rollovers (f)
12/31/11. Subtract either line 4a	(g) Total unrecovered contributions.
or 4b from line 3 5.	Line (e) plus line (f). Enter here and on
6. Divide line 5 by line 3 and enter the	Part I, line 4b (g)
result as a decimal6.	
7. Taxable portion of this year's withdrawal.	
Multiply line 2 by decimal amount on line 6.	
Enter here and on Line 21, Form NJ-1040NR7.	
* If you did not complete a worksheet in prior year(s), skip Part II	and calculate the amount of unrecovered contributions as follows:
A. Determine the total amount of <i>withdrawal(s)</i> made from the	e IRA in previous years.

- B. Total the portion(s) of these previous year withdrawal(s) already reported as income on prior New Jersey tax returns.
- C. Subtract the amount of previous year withdrawals reported (B) from the total amount of previous year withdrawals (A).
- This difference is the amount of contributions that have been *recovered* thus far.
- D. Subtract the amount of *recovered* contributions (C) from the *total* amount of contributions made to the IRA. This is the amount of *unrecovered* contributions to enter on **line 4b** of **Part I**.

#### (Keep for your records)

2. Contributions made before January 1, 1984. If you made contributions to the 401(k) Plan before January 1, 1984, or you made contributions beyond the Federal limit, calculate the reportable portion of your distributions from the plan using one of the methods described under contributory plans.

#### Lump-Sum Distributions and Roll-

overs. When a lump-sum distribution of the entire balance from a qualified employee pension, annuity, profit-sharing, or other plan is made, the amount received in excess of the contributions to the plan that have already been taxed must be included in your income in the year received. New Jersey has no provisions for income averaging of lump-sum distributions. Enter the reportable amount of a lump-sum distribution on Line 21, Column A.

A lump-sum distribution from an IRA or a qualified employee pension or annuity plan which you roll over into an IRA or other eligible plan is excludable from New Jersey income if the rollover qualifies for deferral for Federal income tax purposes. The amount rolled over (minus previously taxed contributions) is reportable later when it is withdrawn. As under Federal law, the rollover must be made within the 60-day period after distribution. For more detailed information on reporting pension and annuity income on your New Jersey return, see Tax Topic Bulletin GIT-1, *Pensions and Annuities*.

**IRAs.** Your IRA consists of a nonreportable part (your contributions) and a reportable part (earnings plus certain amounts, if any, rolled over from pension plans). If your contributions have been previously taxed, the portion of your distribution that represents earnings is reportable.

Earnings credited to an IRA are not reportable until withdrawn. The interest, dividends, and other earnings, as well as amounts which were tax-free rollovers, will become reportable when withdrawn.

23

Line 21 - Pensions, Annuities, and IRA Withdrawals - continued

If the total amount in the IRA is withdrawn, the entire amount of the interest or accumulated gains becomes reportable in the year the withdrawal is made. If, however, the withdrawal from an IRA is made over a period of years, the portion of the annual distribution that represents interest income and accumulated gains in the IRA is reportable.

A distribution from a rollover IRA which is fully reportable for Federal income tax purposes may be treated differently for New Jersey purposes if your contributions were subject to New Jersey income tax when the contributions were made.

Enter the reportable amount of an IRA withdrawal on Line 21. Use Worksheet C on page 23 to determine the reportable portion of your IRA withdrawal. For multiple IRAs, the reportable amount may be determined by using a separate worksheet for each IRA, or all IRAs may be combined on one worksheet.

**Roth IRAs.** Contributions to a Roth IRA are reportable as part of your gross income in the year they are made. However, if the requirements are satisfied, "qualified distributions" from a Roth IRA are excludable and do not have to be included as income on Line 21, Column A, of Form NJ-1040NR.

A "qualified distribution" is one made after the five-taxable-year period beginning with the first taxable year in which a contribution was made to your IRA, **and** which is:

- Made on or after the date on which an individual reaches age 59<sup>1</sup>/<sub>2</sub>; or
- 2. Made to a beneficiary (or the individual's estate) after the individual's death; or
- 3. Made because the individual becomes disabled; or
- 4. Made as a qualified first-time home buyer distribution as defined by the Internal Revenue Code.

A payment or distribution cannot be treated as a qualified distribution if it is made within the five-taxable-year period which begins with the year the first contribution was made. A payment or distribution of an allowable rollover contribution (or income earned on the amount rolled over) from an IRA other than a Roth IRA, is not a qualified distribution if it is made within the fivetaxable-year period which begins with the year in which the rollover contribution was made.

If you received a nonqualified distribution from a Roth IRA, you must report the earnings as income on Line 21, Column A.

**TAX TIP** Conversions During Tax Year 2010. If you converted an existing IRA to a rollover Roth IRA during tax year 2010 and elected to report the income in equal installments in 2011 and 2012, include on Line 21 one-half of the amount taxable for New Jersey purposes from IRAs converted to Roth IRAs in 2010.

For more detailed information on IRA withdrawals, see Tax Topic Bulletin GIT-2, *IRA Withdrawals*, or Technical Bulletin TB-44.

#### COLUMN B

Pension, annuity, and IRA withdrawal income is not taxable to nonresidents. Therefore, no entry is necessary on Line 21, Column B.

# Line 22 - Distributive Share of Partnership Income

#### COLUMN A

Enter on Line 22, Column A, your share of income derived from partnership(s) as reported to you by the partnership(s) on Schedule NJK-1, Form NJ-1065. The appropriate amount to enter appears on the schedule in column A of the line labeled "Distributive Share of Partnership Income" and must be reported whether or not the income was actually distributed. If the net amount from all Schedule NJK-1s is zero or less, enter "0." Enclose a copy of each Schedule NJK-1 with your return. For detailed information regarding the reporting of partnership income, see Tax Topic Bulletin GIT-9P, Income From Partnerships.

If any adjustments to the amount reported on Line 22, Column A are necessary, follow the detailed instructions in Tax Topic Bulletin GIT-9P, Income From Partnerships.

If the partnership had no income from New Jersey sources and you did not receive a Schedule NJK-1, you must enclose a copy of the Federal Schedule K-1 and complete Reconciliation Worksheet A contained in Tax Topic Bulletin GIT-9P, *Income From Partnerships,* but only if you had income from other New Jersey sources during the year. Be sure to retain the completed worksheet for your records.

### COLUMN B

Enter the portion of the partnership income that comes from New Jersey sources. If zero, enter "0."

Do not include in Column B distributive share of partnership income which you received from a partnership, LLP, or LLC located in New Jersey if the business entity's only activity is the purchase, holding, or sale of intangible personal property, such as commodities or securities, and such intangible personal property is not held for sale to customers. You must, however, include such partnership income in Column A.

# Line 23 - Net Pro Rata Share of S Corporation Income

#### COLUMN A

Enter on Line 23, Column A, the amount of your net pro rata share of S corporation income, whether or not the income was actually distributed. For detailed information regarding the reporting of S corporation income, see Tax Topic Bulletin GIT-9S, *Income From S Corporations*.

Enclose a copy of each Schedule NJ-K-1, Form CBT-100S, which you received from the S corporation(s). If you did not receive a Schedule NJ-K-1, you must enclose a copy of the Federal Schedule K-1 and complete Reconciliation Worksheet B contained in Tax Topic Bulletin GIT-9S, *Income From S Corporations*. Be sure to retain the completed worksheet for your records.

#### COLUMN B

Enter the portion of the net pro rata share of S corporation income that comes from New Jersey sources. If zero, enter "0."

24 –

# Line 24 - Alimony and Separate Maintenance Payments Received

#### COLUMN A

Enter on Line 24, Column A, the total amount of alimony and separate maintenance payments you received which were required under a decree of divorce/ dissolution or separate maintenance. Do not include payments received for child support.

**COLUMN B** Enter "0" on Line 24, Column B.

## Line 25 - Other

**COLUMN A** Enter on Line 25, Column A:

#### Amounts Received as Prizes and

Awards. A prize won in a raffle, drawing, television or radio quiz show, contest, or any other event is reportable and must be included on Line 25, Column A. Any prizes or awards received in goods or services must be included as income at fair market value.

**Income in Respect of a Decedent.** If you had the right to receive income that the deceased person would have received had he or she lived, and the income was not included on the decedent's final return, you must report the income on your own return when you receive it. The income is reported on Line 25, "Other" income. Enclose a schedule of the items of income reported together and included on Line 25.

Income From Estates and Trusts. Beneficiaries receiving income from an estate or trust must include on Line 25 the Total Distribution reported on Schedule NJK-1, Form NJ-1041. If a Schedule NJK-1 was not received, include on Line 25 the net of the items listed on the Federal Schedule K-1 received. Interest, dividends, capital gains, business or partnership income, etc. as listed on the Federal K-1(s) must be adjusted to reflect New Jersey tax law and then netted together before inclusion on Line 25, "Other" income. Be sure to include income which is not subject to Federal income tax but is subject to New Jersey gross income tax, such as interest from and losses on the disposition of obligations of states and their political

subdivisions, other than New Jersey and its political subdivisions, and exclude income and losses not subject to New Jersey tax, such as gains on New Jersey tax-exempt securities.

For tax years beginning on or after January 1, 2004, New Jersey income tax law has uncoupled from certain changes in Federal depreciation and expense deduction limits. The Gross Income Tax Depreciation Adjustment Worksheet GIT-DEP instructions explain the New Jersey adjustments required to determine income reportable in the various net income categories.

For taxable years beginning after December 31, 2004, New Jersey income tax law has uncoupled from some provisions of the IRC section 199 deduction. The New Jersey allowable IRC section 199 deduction must be calculated on Form 501-GIT, Domestic Production Activities Deduction.

Enclose a copy of the NJK-1(s) or Federal K-1(s).

If the income from a grantor trust is reportable by or taxable to the grantor for Federal income tax purposes, it is also taxable to the grantor for New Jersey gross income tax purposes. The grantor must report the interest, dividends, capital gains, business income, partnership income, net pro rata share of S corporation income, etc. in the categories of income as required for gross income tax purposes and not as income from Estates and Trusts. Enclose a copy of the New Jersey or Federal Grantor Trust Attachment.

For more information see Tax Topic Bulletin GIT-12, *Estates and Trusts*.

Scholarships and Fellowships. Scholarships and fellowship grants are reportable and must be included on Line 25, Column A, unless they satisfy **all** of the following conditions:

- 1. The primary purpose of the grant is to further the recipient's education or training; and
- 2. The grant neither represents payments for past, present, or future services nor payments for services which are subject to the direction or supervision of

the grantor (e.g., a fellowship given in exchange for teaching); and

3. The grant is not for the benefit of the grantor.

**Residential Rental Value or Allowance Paid by Employer.** Enter on Line 25, Column A, either the rental value of a residence furnished by an employer or the rental allowance paid by an employer to provide a home. The rental value of the residence furnished is excludable and should not be reported provided that:

- 1. The lodging is provided on the business premises of the employer; and
- 2. The lodging is furnished for the convenience of the employer; and
- 3. The employee is required to accept such lodging as a condition of employment.

**Other.** Enter on Line 25, Column A, the amount of any reportable income for which a place has not been provided elsewhere on the return. Income from sources both legal and illegal is subject to tax.

#### COLUMN B

Enter the portion of your other income that comes from New Jersey sources. If zero, enter "0."

Amounts Received as Prizes and Awards. Do not include in Column B a prize won in a raffle, drawing, television or radio quiz show, or contest. These amounts, although not taxable for New Jersey nonresidents, are reported and included on Line 25, Column A.

Income From Estates and Trusts. Include on Line 25 the Total New Jersey Source Income Distributed reported on Schedule NJK-1, Form NJ-1041. If a Schedule NJK-1 was not received. include on Line 25 the net of the New Jersey source income listed on the Federal Schedule K-1 form. Do not include in Column B income you receive from an estate or trust if the estate or trust received such income from a business entity (i.e., sole proprietorship, partnership, LLP, or LLC) located in New Jersey and the only activity of the business entity is the purchase, holding, or sale of intangible personal property, such

#### Line 25 - Other - continued

as commodities or securities, and such intangible personal property is not held for sale to customers. You must, however, include such income in Column A.

### Line 26 - Total Income

### COLUMN A

Enter on Line 26, Column A, the total of Lines 14–25, Column A.

#### COLUMN B

Enter on Line 26, Column B, the total of Lines 14–25, Column B.

## Line 27a - Pension Exclusion

#### COLUMN A

You qualify for the New Jersey pension exclusion if:

- You (and/or your spouse/civil union partner if filing jointly) were 62 years of age or older or disabled as defined by Social Security guidelines on the last day of the tax year; **and**
- Total income from Line 26, Column A, for the entire year was \$100,000 or less.

**NOTE:** If the amount on Line 26, Column A, is more than \$100,000, you are not eligible for the pension exclusion. You may still be eligible for a special exclusion of up to \$6,000. See the instructions for Line 27b below to determine if you qualify for this special exclusion.

If you qualify for the pension exclusion, you may exclude all or a part of the income you received during the year from taxable pensions, annuities, and IRA withdrawals. You may exclude up to \$20,000 (filing status married/CU couple, filing joint return), \$15,000 (filing status single, head of household, or qualifying widow(er)/surviving CU partner), or \$10,000 (filing status married/CU partner, filing separate return). Enter on Line 27a, Column A, the lesser of the amount reported on Line 21, Column A, or the amount next to your filing status from the Maximum Pension Exclusion chart below. The amount on Line 27a should never be more than the amount on Line 21. Part-year nonresidents, see page 7.

When you and your spouse/civil union partner file a joint return and only one of you is 62 years of age or older or disabled, you may still claim the maximum pension exclusion. However, only the pension, annuity, or IRA withdrawal of the spouse/civil union partner who is 62 years of age or older or disabled may be excluded.

**TAX TIP** If you and/or your spouse/ civil union partner were 62 years of age or older on the last day of the tax year and the maximum pension exclusion amount for your filing status is more than the amount of your reportable pension, or you did not use the pension exclusion because you did not report any taxable pensions, annuities, and IRA withdrawals, you may still qualify for other income exclusions. See the instructions for Line 27b, "Other Retirement Income Exclusion." Part-year nonresidents, see page 7.

#### COLUMN B

Pension, annuity, and IRA withdrawal income is not taxable to nonresidents. Therefore, no entry is necessary on Line 27a, Column B.

# Line 27b - Other Retirement Income Exclusion

If you (and/or your spouse/civil union partner if filing jointly) were 62 years of age or older on the last day of the tax year, you may qualify to exclude other income on Line 27b. There are two parts to

M	Maximum Pension Exclusion											
Amount:	For Filing Status:											
\$20,000	Married/CU couple, filing joint return											
\$15,000	Single Head of household Qualifying widow(er)/surviving CU partner											
\$10,000	Married/CU partner, filing separate return											

the total exclusion: Part I, the unclaimed portion of your pension exclusion, and Part II, a special exclusion for taxpayers who are unable to receive Social Security or Railroad Retirement benefits. Each part has different eligibility requirements. Use Worksheet D on page 27 to calculate the total exclusion amount you are eligible to claim. If you were a part-year nonresident, do not complete the worksheet. See page 7.

- I. Unclaimed Pension Exclusion. You are eligible to use the unclaimed portion of your pension exclusion on Line 27b if:
  - You (and/or your spouse/civil union partner if filing jointly) were 62 years of age or older on the last day of the tax year; **and**
  - Total income from Line 26, Column A, for the entire year was \$100,000 or less; and
  - Income from wages, net profits from business, distributive share of partnership income, and net pro rata share of S corporation income totaled \$3,000 or less; **and**
  - You did not use the maximum pension exclusion on Line 27a (your taxable pension, annuity, or IRA withdrawal was less than the exclusion amount for your filing status or you did not receive pension, annuity, or IRA withdrawal income).
- II. Special Exclusion for Taxpayers Unable to Receive Social Security or Railroad Retirement Benefits. This benefit is not related to the pension exclusion and, if you qualify, you may claim it whether or not you use the maximum pension exclusion. You qualify for this additional exclusion on Line 27b if:
  - You (and/or your spouse/civil union partner if filing jointly) were 62 years of age or older on the last day of the tax year; **and**
  - You (and your spouse/civil union partner if filing jointly) are unable to receive Social Security or Railroad Retirement benefits,

Line 27b - Other Retirement Income Exclusion - continued

Worksheet D
Other Retirement Income Exclusion Age Requirement: 62 or older
Part-year nonresidents, do <b>not</b> complete this worksheet. See instructions on page 7.
Part I – Unclaimed Pension Exclusion
Is total income from Line 26, Column A, NJ-1040NR for the entire year <b>MORE than \$100,000?</b>
• Yes. Do not complete Part I. Enter "0" on line 8 and continue with Part II.
$\bigcirc$ No. Continue with line 1.
1. Enter the amount from Line 14, Col. A, NJ-1040NR 1.
2. Enter the amount from Line 17, Col. A, NJ-1040NR 2.
3. Enter the amount from Line 22, Col. A, NJ-1040NR 3.
4. Enter the amount from Line 23, Col. A, NJ-1040NR 4.
5. Add lines 1, 2, 3, and 4 5
Is the amount on line 5 MORE than \$3,000?
<ul> <li>Yes. Enter "0" on line 8 and continue with Part II.</li> <li>No. Continue with line 6.</li> </ul>
6. Enter: if your filing status is:
\$20,000 Married/CU couple, filing joint return
\$15,000 Single; Head of household; Qualifying widow(er)/ surviving CU partner
\$10,000 Married/CU partner, filing separate return 6.
7. Enter amount from Line 27a, Column A, NJ-1040NR 7.
<ol> <li>Unclaimed Pension Exclusion. Subtract line 7 from line 6. If zero, enter "0." Continue with Part II</li></ol>
Part II – Special Exclusion
9a. Are you (and/or your spouse/civil union partner if filing jointly) now receiving,
or will you (and/or your spouse/civil union partner if filing jointly) ever be eli- gible to receive Social Security or Railroad Retirement Benefits?
$\square$ No — Continue with item 9b
$\Box$ Yes — Enter "0" on line 9 and continue with line 10
9b. Would you (and your spouse/civil union partner if filing jointly) be receiving or ever be eligible to receive Social Security or Railroad Retirement Benefits if you had participated in either program?
$\square$ No — Enter "0" on line 9 and continue with line 10
$\Box$ Yes — Enter on line 9 the amount of exclusion for your
filing status shown below and continue with line 10
Enter: if your filing status is: \$ 6,000 Married/CU couple, filing joint return: Head of household:
\$ 6,000 Married/CU couple, filing joint return; Head of household; Qualifying widow(er)/surviving CU partner
\$ 3,000 Single; Married/CU partner,
filing separate return
10. Your Other Retirement Income Exclusion
Add lines 8 and 9. Enter here and on Line 27b,
Column A and Column B, NJ-1040NR 10
(Keep for your records)

but would have been eligible for benefits had you fully participated in either program.

**NOTE:** When you and your spouse/civil union partner file a joint return and only one of you is 62 years of age or older, you may claim the full exclusion. However, only the income of the spouse/civil union partner who is age 62 or older may be excluded.

For more detailed information on using the income exclusions on Line 27b, see Tax Topic Bulletin GIT-1, *Pensions and Annuities*.

## Line 27c - Total Exclusion Amount

COLUMN A

Add Line 27a and Line 27b, Column A, and enter the total on Line 27c, Column A.

#### COLUMN B

Enter on Line 27c, Column B, the amount from Line 27b, Column B.

## Line 28 - Gross Income

### COLUMN A

Subtract Line 27c, Column A, from Line 26, Column A, and enter the result on Line 28, Column A. If zero or less, enter "0."

**TAX TIP** If you were a nonresident for the entire year and the amount on Line 28, Column A, is \$20,000 or less (\$10,000 if filing status is single or married/CU partner, filing separate return), you have no tax liability to New Jersey and no return must be filed. However, you must file a return in order to obtain a refund of taxes withheld or estimated payments made. Enter zero on Lines 36 and 37 and complete the return.

If you were a New Jersey resident for any part of the year, see "Guidelines for Part-Year Nonresidents" on page 7.

You may claim an exemption from withholding if you expect to have no New Jersey income tax liability for the taxable year because your gross income will be less than the minimum income filing threshold. Complete Form NJ-W4 and

Line 28 - Gross Income - continued

submit it to your employer to claim the exemption.

#### COLUMN B

Subtract Line 27c, Column B, from Line 26, Column B, and enter the result on Line 28, Column B. If zero or less, enter "0."

## Line 29 - Gross Income

### COLUMN A

Enter on Line 29, Column A, the gross income from Line 28, Column A, page 1.

### COLUMN B

Enter on Line 29, Column B, the gross income from Line 28, Column B, page 1.

# Exemptions and Deductions (Lines 30–34)

New Jersey allows deductions only for exemptions, certain medical expenses, qualified Archer medical savings account (MSA) contributions, health insurance costs of the self-employed, alimony and separate maintenance payments, qualified conservation contributions, and a health enterprise zone deduction for qualified taxpayers. No deduction is allowed for adjustments taken on the Federal return such as employee business expenses, IRA contributions, and Keogh Plan contributions. However, be sure to keep records of all contributions to IRAs and Keogh Plans. You will need this information when you make withdrawals in future years. Part-year nonresidents must follow the guidelines on page 7.

# Line 30 - Total Exemption Amount

Calculate your total exemption amount as follows:

From Line 12a \_\_\_\_\_ × \$1,000 = \_\_\_\_\_

From Line 12b \_\_\_\_\_ × \$1,500 = \_\_\_\_\_

#### Total Exemption Amount

Enter the number of exemptions from Line 12a, Form NJ-1040NR. Multiply the number by \$1,000 and enter the result.

Enter the number of exemptions from Line 12b, Form NJ-1040NR. Multiply the number by \$1,500 and enter the result. Add together the exemption amounts calculated above and enter the total on Line 30, Form NJ-1040NR.

# Line 31 - Medical Expenses

You may deduct certain medical expenses that you paid during the year for yourself, your spouse/civil union partner or domestic partner, and your dependents. However, you cannot deduct expenses for which you were reimbursed. Only expenses in excess of 2% of your income may be deducted. You may also deduct qualified Archer MSA contributions. Use Worksheet E below to calculate your deduction for medical expenses/Archer MSA contributions.

Allowable Medical Expenses. Medical expenses means nonreimbursed payments for physicians, dental and other medical fees, prescription eyeglasses and contact lenses, hospital care, nursing care, medicines and drugs, prosthetic devices, X-rays, and other diagnostic services conducted by or directed by a physician or dentist. In addition, medical expenses may also include amounts paid for transportation primarily for and essential to medical care and insurance (including amounts paid as premiums under Part B of Title XVIII of the Social Security Act, relating to supplementary medical insurance for the aged) covering medical care.

As a general rule, medical expenses allowed for Federal income tax purposes will be allowed for New Jersey income tax purposes.

**NOTE: Do not include** on line 1, Worksheet E

- Contributions you made to an Archer MSA or any amounts paid or disbursed from an Archer MSA that have been excluded from gross income; or
- Any amounts taken as a deduction on line 5, Worksheet E, for the health insurance costs of the self-employed.

Archer MSA Contributions. Enter on line 4, Worksheet E, the amount of your qualified contributions from Federal Form 8853. New Jersey follows the Federal rules for this deduction. Your contribution may not exceed 75% of the amount of your annual health plan deductible (65% if you have a self-only plan). Enclose Federal Form 8853 with your return. Excess contributions that you withdraw before the due date of your tax return are not taxable. However, you must report the earnings associated with the excess contributions you withdraw as wages on Line 14, Column A and Column B.

**Self-Employed Health Insurance Deduction.** If you are considered a selfemployed individual for Federal income tax purposes, or you received wages in

#### Worksheet E Deduction for Medical Expenses

1. Total nonreimbursed medical	expenses 1
2. Enter Line 29, Column A, Form NJ-1040NR	× .02 = 2
3. Medical Expenses Deduction. line 1 and enter result here. If	Subtract line 2 from zero or less, enter zero 3.
4. Enter the amount of your qual contributions from Federal Fo	ified Archer MSA rm 8853 4
5. Enter the amount of your self- deduction	employed health insurance 5
6. Total Deduction for Medical 4, and 5. Enter the result here NJ-1040NR. If zero, enter zer Line 31, Form NJ-1040NR	and on Line 31, Form
(Kee	p for your records)

#### Line 31 - Medical Expenses - continued

2011 from an S corporation in which you were a more-than-2% shareholder, you may deduct the amount you paid during the year for health insurance for yourself, your spouse/civil union partner or domestic partner, and your dependents. The amount of the deduction may not exceed the amount of your earned income, as defined for Federal income tax purposes, derived from the business under which the insurance plan is established. You may not deduct any amounts paid for health insurance coverage for any month during the year in which you were eligible to participate in any subsidized health plan maintained by your (or your spouse's/civil union partner's or domestic partner's) employer.

**NOTE:** For Federal purposes you may be able to deduct amounts paid for health insurance for any child of yours who was under age 27 at the end of 2011. However, for New Jersey purposes you may deduct such amounts only if the child was your dependent. For more information see Division Technical Advisory Memorandum TAM-14.

## Line 32 - Alimony and Separate Maintenance Payments

Enter on Line 32 the amount of alimony and separate maintenance paid which was required under a decree of divorce/dissolution or separate maintenance. Do not include payments for child support.

## Line 33 - Qualified Conservation Contributions

Enter on Line 33 the amount of any contribution you made for conservation purposes of a qualified real property interest in property located in New Jersey. The amount of the deduction is the amount of the contribution allowed as a deduction in computing your taxable income for Federal income tax purposes. If you are required to file Federal Form 8283 with your Federal 1040, enclose a copy.

# Line 34 - Health Enterprise Zone Deduction

Eligible taxpayers engaged in providing "primary care" medical and/or dental

services at a qualified practice located in or within five miles of a designated Health Enterprise Zone (HEZ) enter the amount of their HEZ deduction on Line 34. Partners and S corporation shareholders of a qualified practice enter the HEZ deduction amount listed on Schedule NJK-1, Form NJ-1065, or Schedule NJK-1, Form CBT-100S. Sole proprietors must calculate the amount of their HEZ deduction for Line 34. For information on eligibility requirements and how to calculate the HEZ deduction, see Division Technical Bulletin TB-56.

# Line 35 - Total Exemptions and Deductions

Enter on Line 35 the total of Lines 30, 31, 32, 33, and 34.

## Line 36 - Taxable Income

Subtract Line 35 from Line 29, Column A, and enter the result on Line 36. If Line 36 is zero or less, enter "0."

# Line 37 - Tax on Amount on Line 36

Compute your tax by using one of the following methods.

**Tax Table.** If your taxable income from all sources on Line 36 is less than \$100,000, you may use the New Jersey Tax Table on page 35 or the New Jersey Tax Rate Schedules on page 44 to find your tax. When using the tax table, be sure to use the correct column. After you have found your tax, enter the amount on Line 37.

**Tax Rate Schedules.** You must use the New Jersey Tax Rate Schedules on page 44 if your taxable income from all sources on Line 36 is \$100,000 or more. Use the correct schedule for your filing status. After you have calculated your tax, enter the amount on Line 37.

## Line 38 - Income Percentage

To figure your income percentage, divide the amount on Line 29 in Column B by the amount on Line 29 in Column A.

Carry your result to four decimal places. For example, if the amounts used were \$20,000 (Line 29, Column B) divided by \$30,000 (Line 29, Column A), the result would be 66.67% or .6667. In certain situations, however, the income percentage can exceed 100%.

**NOTE: The income percentage can exceed 100%.** For example, a taxpayer realizes a \$50,000 gain from the sale of real property in New Jersey and sustains a \$10,000 loss from the sale of property in Florida. This nonresident (who has no other income) reports \$40,000 as his income from everywhere (Column A) and \$50,000 as income from New Jersey sources (Column B). The income percentage is 125% (or 1.25) calculated as follows: \$50,000 (Line 29, Column B) divided by \$40,000 (Line 29, Column A).

## Line 39 - New Jersey Tax

Multiply the amount on Line 37 by the income percentage on Line 38, and enter the result on Line 39. This is your New Jersey tax.

## Line 40 - Sheltered Workshop Tax Credit

Enter on Line 40 your Sheltered Workshop Tax Credit for the current year from Part IV, line 12 of Form GIT-317. Enclose a copy of Form GIT-317 with your return and retain a completed copy for your records.

## Line 41 - Balance of Tax

Subtract Line 40 from Line 39 and enter the result on Line 41.

## Line 42 - Penalty for Underpayment of Estimated Tax

New Jersey's income tax is a "pay as you go" tax. You must pay the tax as you earn or receive income throughout the year. If you do not pay enough tax on the income you received, you may owe interest (see "Estimated Tax" on page 12).

To determine the amount of interest for the underpayment of estimated tax, complete Form NJ-2210, Underpayment of Estimated Tax by Individuals, Estates or Trusts. Enter on Line 42 the amount of interest due from line 19, Form NJ-2210. Be sure to check the box at Line 42 and enclose Form NJ-2210 with your return.

# Line 43 - Total Tax and Penalty

Enter on Line 43 the total of Lines 41 and 42.

## Line 44 - Total New Jersey Income Tax Withheld

Enter on Line 44 the total New Jersey income tax withheld, as shown on your W-2, W-2G, and/or 1099 statement(s). All W-2 and 1099 statements must reflect your correct social security number for the withholdings to be credited. If the social security number is missing or incorrect, you must obtain a corrected statement. Only your employer/payer can issue or correct these forms. If you have not received a W-2 or 1099 form by February 15, or if the form you received is incorrect, contact your employer/payer immediately.

Form W-2. The W-2 must indicate the amount of New Jersey tax withheld and the "State" box must indicate that the tax withheld was New Jersey income tax. See sample W-2 on page 18. Enclose the state copy of each withholding statement (W-2, W-2G).

**Do not** include on Line 44 amounts withheld as New Jersey unemployment insurance/workforce development partnership fund/supplemental workforce fund contributions (shown on the W-2 as UI/WF/SWF, if combined, or UI, WF, and SWF, if stated separately), New Jersey disability insurance contributions (may be shown as DI), or New Jersey family leave insurance contributions (shown as FLI). These are **not** New Jersey income tax withholdings and may not be used as credits on Line 44.

See instructions for Lines 47, 48, and 49 for more information on unemployment insurance/workforce development partnership fund/supplemental workforce fund contributions, disability insurance contributions, and/or family leave insurance contributions.

**Form 1099.** Although most 1099 forms do not show state withholding, New Jersey income tax may have been withheld from income you received that was

reported on Form 1099-R or 1099-MISC. Enter on Line 44 the total amount of New Jersey income tax withheld, if any, shown on those statements. Enclose the state copy of Form 1099-R or 1099-MISC with your return only if New Jersey income tax was withheld.

#### NOTE: Do not include on Line 44:

- Tax paid on your behalf by partnership(s). Report on Line 46.
- Estimated payments made in connection with a sale or transfer of real property in New Jersey. Report on Line 45.

## Line 45 - New Jersey Estimated Payments/Credit From 2010 Tax Return

Enter on Line 45 the total of:

- Estimated tax payments made for 2011, including any payments made in connection with the sale or transfer of real property in New Jersey (See "Estimated Tax" on page 12)
- Credit applied from your 2010 tax return\*
- Amount, if any, paid to qualify for an extension of time to file
- Payments made by an S corporation on behalf of a nonresident/nonconsenting shareholder. Enclose a copy of Form NJ-1040-SC.
- \*This is the amount of overpayment that you chose to carry forward on Line 53A of your 2010 NJ-1040NR as a credit towards your income tax liability for 2011. If you received a refund check for 2010, do not enter the amount of that refund check on Line 45.

#### Do not include tax paid on your behalf by partnership(s) on this line. It must be reported on Line 46.

**Payments Made Under Another Name or Social Security Number.** If you changed your name because of marriage/ civil union, divorce/dissolution, etc., and you made estimated tax payments using your former name, enclose a statement with your return explaining all the payments you and/or your spouse/civil union partner made for 2011 and the name(s) and social security number(s) under which you made payments.

If your spouse/civil union partner died during the year and any estimated payment(s) were made under the deceased spouse's/civil union partner's social security number and other payments were made under your social security number, you must enclose a statement with your return listing the social security numbers and the amounts submitted under each social security number.

## Line 46 - Tax Paid on Your Behalf by Partnership(s)

Enter on Line 46 the total amount of New Jersey income tax paid on your behalf by partnership(s) as shown on:

- Schedule NJK-1 (Form NJ-1065), line 1, Part III, nonresident partner's share of New Jersey tax
- Schedule NJK-1 (Form NJ-1041), Part II, tax paid by partnerships and distributed
- Schedule NJK-1 (Form NJ-1041), Part III, tax paid by partnerships on behalf of trust

Enclose a copy of Schedule NJK-1 (Form NJ-1065) for each partnership which paid tax on your behalf and a copy of Schedule NJK-1 (Form NJ-1041) for each estate or trust which distributed tax paid by partnership(s) to you for which you are claiming a credit.

# UI/WF/SWF; DI; FLI Credits (Lines 47–49)

You may take credit for excess unemployment insurance/workforce development partnership fund/supplemental workforce fund contributions, disability insurance contributions, and/or family leave insurance contributions withheld by two or more employers. For 2011, the maximum employee unemployment insurance/workforce development partnership fund/supplemental workforce fund contribution was \$125.80, the maximum employee disability insurance contribution was \$148.00, and the maximum employee family leave insurance contribution was \$17.76. If you had two

#### UI/WF/SWF; DI; FLI Credits (Lines 47-49) - continued

or more employers and you contributed more than the maximum amount(s), you must enclose a completed Form NJ-2450 with your return to claim the credit.

If any single employer withheld more than the maximum for either UI/WF/SWF (\$125.80), disability insurance (\$148.00), or family leave insurance (\$17.76) contributions, enter only the maximum amount for that category on Form NJ-2450. You must contact the employer who withheld contributions in excess of the legal maximum for a refund.

All information on Form NJ-2450 must be substantiated by W-2 statements or the claim will be denied. The amounts of unemployment insurance/workforce development partnership fund/supplemental workforce fund contributions, disability insurance contributions, and family leave insurance contributions withheld must be reported separately on all W-2 statements. The employer's New Jersey Taxpayer Identification Number **or** approved private plan number must also be shown. See sample W-2 on page 18.

Be careful when completing Form NJ-2450 and check that your W-2 verifies the information you provide. If all New Jersey Department of Labor and Workforce Development requirements are not met, your income tax credit must be denied. You must then refile your claim with the Department of Labor and Workforce Development using their Form UC-9A, "Employee's Claim for Refund of Excess Contributions." Once your income tax credit for excess unemployment insurance/workforce development partnership fund/supplemental workforce fund contributions, disability insurance contributions, and/or family leave insurance contributions has been denied, it can only be claimed through the Department of Labor and Workforce Development.

## Line 47 - Excess New Jersey UI/WF/SWF Withheld

Enter on Line 47 the excess unemployment insurance/workforce development partnership fund/supplemental workforce fund contributions withheld from Line 4 of Form NJ-2450. Enclose Form NJ-2450 with your return.

## Line 48 - Excess New Jersey Disability Insurance Withheld

Enter on Line 48 the excess disability insurance contributions withheld from Line 5 of Form NJ-2450. Enclose Form NJ-2450 with your return.

## Line 49 - Excess New Jersey Family Leave Insurance Withheld

Enter on Line 49 the excess family leave insurance contributions withheld from Line 6 of Form NJ-2450. Enclose Form NJ-2450 with your return.

## Line 50 - Total Payments/ Credits

Add Lines 44 through 49 and enter the total on Line 50.

## Amount You Owe or Overpayment (Lines 51 and 52)

Compare Lines 50 and 43.

- If Line 50 is less than Line 43, you have a balance due. Complete Line 51.
- If Line 50 is more than Line 43 you have an overpayment. Complete Line 52.

## Line 51 - Amount You Owe

Subtract Line 50 (Total Payments/ Credits) from Line 43 (Total Tax and Penalty) and enter the result on Line 51.

If you have a balance due, you may make a donation on Lines 53B, 53C, 53D, 53E, 53F, and/or 53G by adding the amount of your donation to your payment.

Make your check or money order for the total amount payable to "State of New Jersey – TGI." You may also pay your 2011 New Jersey income taxes by electronic check (e-check) or credit card (Visa, American Express, MasterCard, or Discover). See "How to Pay" on page 10. Do not send in the payment voucher if you pay your taxes by e-check or credit card. **NOTE:** If the amount of tax you owe (Line 51) is more than \$400, you may want to increase your estimated payments or contact your employer for Form NJ-W4 to increase your withholdings to avoid future interest assessments.

## Line 52 - Overpayment

Subtract Line 43 (Total Tax and Penalty) from Line 50 (Total Payments/Credits) and enter the result on Line 52.

## Line 53A - Credit to Your 2012 Tax

Enter on Line 53A the amount of your overpayment that you wish to credit to your 2012 tax liability.

## Contributions (Lines 53B–53G)

Whether you have an overpayment or a balance due, you may make a donation to any of the following funds:

- Endangered Wildlife Fund
- Children's Trust Fund
- Vietnam Veterans' Memorial Fund
- Breast Cancer Research Fund
- U.S.S. New Jersey Educational Museum Fund

You may also make a donation to one of the following funds on Line 53G.

- Drug Abuse Education Fund (01), or
- Korean Veterans' Memorial Fund (02), or
- Organ and Tissue Donor Awareness Education Fund (03), or
- NJ-AIDS Services Fund (04), or
- Literacy Volunteers of America New Jersey Fund (05), or
- New Jersey Prostate Cancer Research Fund (06), or
- World Trade Center Scholarship Fund (07), or
- New Jersey Veterans Haven Support Fund (08); or
- Community Food Pantry Fund (09); or
- Cat and Dog Spay/Neuter Fund (10); or



• New Jersey Lung Cancer Research Fund (11).

For more information on the funds, see page 1.

Contributions (Lines 53B–53G) - continued

Indicate the amount you want to contribute by checking the appropriate box(es) or entering any amount you wish to contribute.

If you are making a donation on Line 53G, also enter the code number (01, 02, 03, 04, 05, 06, 07, 08, 09, 10, or 11) for the fund of your choice.

The amount you donate will reduce your refund or increase your balance due. Be sure to enter an amount when making a contribution.

If you are making a donation on Line 53B, 53C, 53D, 53E, 53F, and/or 53G, and you have a balance due, increase the amount of your payment by the amount you wish to contribute. If you are paying your tax due by check and including a donation, your check or money order must be made out to "State of New Jersey – TGI," not to the charity or charities you selected. Your donation will be deposited in the appropriate fund(s) when your return is processed.

# Line 54 - Total Deductions From Overpayment

Add any amounts on Lines 53A, 53B, 53C, 53D, 53E, 53F, and 53G. Enter the result on Line 54.

# Line 55 - Refund

Subtract Line 54 from Line 52 (Overpayment). Enter the result on Line 55. This is the amount of your refund.

# Remember-

- Sign and date your return.
- If you owe tax and you are paying by check or money order, complete the Payment Voucher, Form NJ-1040NR-V, and mail it with your check or money order in the large envelope with your return.
- Do not send in the payment voucher if you pay your taxes by e-check or credit card.

# Part I - Disposition of Property (Lines 56–59)

Your portion of the gain or loss derived from the disposition of property owned by a sole proprietorship, partnership, an estate or trust or, in general, an S corporation is reportable as net profits from business on Line 17, distributive share of partnership income on Line 22, income from estates and trusts on Line 25, or net pro rata share of S corporation income on Line 23. For information regarding grantor trusts see the reporting instructions for Line 25 on page 25.

Use Part I to report all other capital gains and income from the sale or exchange of any property (both inside and outside New Jersey). In arriving at your gain, you may deduct expenses of the sale and your adjusted basis in the property. The basis to be used for computing gain or loss is the cost or adjusted basis determined for Federal income tax purposes.

**NOTE:** If you sold or transferred real property in New Jersey and were required to make estimated tax payments in connection with the sale or transfer, be sure to include such payments on Line 45.

New Jersey income tax law has uncoupled from certain changes in Federal depreciation and expense deduction limits. A New Jersey depreciation adjustment may be required for assets placed in service on or after January 1, 2004. Complete the Gross Income Tax Depreciation Adjustment Worksheet GIT-DEP to calculate the adjustment.

The New Jersey allowable IRC Section 199 deduction must be calculated on Form 501-GIT, Domestic Production Activities Deduction. The result should be taken into consideration in calculating the gain or loss on disposition of applicable property.



If you had an interest in a partnership, a sole proprietorship, or an

S corporation which sold or disposed of virtually all of its assets in conjunction with the *complete liquidation* of the entity, then your portion of the gain or loss from the entity's sale or disposition of its assets must be reported as net gains or income from the disposition of property.

If you sold an interest in a partnership, a sole proprietorship, or rental property, you may be required to use a New Jersey adjusted basis. If you sold shares in an S corporation, you **must** use your New Jersey adjusted basis. The gain or loss from your sale or liquidation of a sole proprietorship, a partnership interest, or shares of S corporation stock must be reported as net gains or income from disposition of property in Part I.

For information on calculating your New Jersey adjusted basis and your New Jersey reportable gain or loss, refer to rules N.J.A.C. 18:35-1(c)5 (trade or business property), 18:35-1.3(d)2 (partnerships), or 18:35-1.5(k) (S corporations) and Tax Topic Bulletin GIT-9P, *Income From Partnerships*, or GIT-9S, *Income From S Corporations*.

All gains derived from installment sales must be reported in the same year as reported for Federal income tax purposes. If the New Jersey basis differs from the Federal basis, a New Jersey installment sale calculation must be made and the New Jersey gain must be reported.

If the spaces provided are not sufficient, enclose a statement with the return listing any additional transactions.

**Sale of a Principal Residence.** If you sell your principal residence, you may qualify to exclude up to \$250,000 (\$500,000 for certain married/civil union couples filing a joint return) of any gain from your income. Capital gain is computed in the same manner as for Federal income tax purposes. Any amount that is taxable for Federal purposes is taxable for New Jersey purposes.

You can claim the exclusion if, during the 5-year period ending on the date of the sale, you have:

- 1. Owned the home for at least 2 years (the ownership test); **and**
- 2. Lived in the home as your principal residence for at least 2 years (the use test).

**NOTE:** If you owned and used the property as your principal residence for less than 2 years, and you qualify for a reduced exclusion for Federal purposes, you may claim a reduced exclusion for New Jersey purposes.

You can exclude up to \$250,000 (\$500,000 for certain married/civil union

Part I - Disposition of Property - continued

couples filing a joint return) of gain from the sale of your principal residence if **both 1 and 2** below apply.

- 1. Neither you nor your spouse/civil union partner if filing a joint return is excluding gain from the sale of another home.
- 2. You or your spouse/civil union partner if filing a joint return owned and lived in the home for periods adding up to at least 2 years within the 5-year period ending on the date of sale.

If you are a married/civil union couple, filing a joint return, **both** you and your spouse/civil union partner must meet the use test to qualify for the \$500,000 exclusion.

If only one spouse/civil union partner meets the ownership and use tests, the qualified spouse/civil union partner can exclude up to \$250,000 of the gain when filing either a joint return or a married/CU partner, filing separate return.

You cannot exclude the gain on the sale of your principal residence if, during the 2-year period ending on the date of the sale, you sold another home at a gain and excluded all or part of that gain. If you cannot exclude the gain, you must include it in your income and complete Part I. However, you can claim a reduced exclusion if you sold the home due to a change in health or place of employment and you qualify for a reduced exclusion for Federal purposes.

## Line 56 - List of Transactions

List at Line 56, Part I, any reportable transaction(s) from your Federal Schedule D, indicating the gain or loss for each transaction in Column f. In listing the gain or loss on disposition of rental property, the New Jersey adjustment from the Gross Income Tax Depreciation Adjustment Worksheet GIT-DEP, line 6 must be taken into consideration. Be sure to retain the completed worksheet for your records. The Gross Income Tax Act does not distinguish between active and passive losses, nor does it authorize carryback or carryforward of such losses. You may deduct Federal passive losses in full in the year incurred against any gain

within the **same category** of income, but only in the year that it occurred.

## Line 57 - Capital Gains Distributions

Enter on Line 57 the total amount of all capital gains distributions from your Form 1099-DIV(s) or similar statement(s). Do not include capital gains from a "New Jersey Qualified Investment Fund" which are attributable to qualified exempt obligations or gains from mutual funds to the extent attributable to Federal obligations. For information on "New Jersey Qualified Investment Funds" see page 19.

## Line 58 - Other Net Gains

Enter on Line 58 the total amount of net gains or income less net losses from disposition of property not included on Line 56 or 57 of Part I.

## Line 59 - Net Gains

Enter on Line 59 the total of the amounts listed on Line 56, Column f and Lines 57 and 58, netting gains with losses. If the netted amount is a loss, enter "0." Also enter this amount on Line 18, Column A. On Line 18, Column B, enter that portion of this amount which is derived from New Jersey sources.

# Part II - Rents, Royalties, Patents, and Copyrights

Your portion of net gains or loss derived from rents, royalties, patents, and copyrights from property owned by a sole proprietorship, partnership, an estate or trust or, in general, an S corporation is reportable as net profits from business on Line 17, distributive share of partnership income on Line 22, income from estates and trusts on Line 25, or net pro rata share of S corporation income on Line 23. For information regarding grantor trusts see the reporting instructions for Line 25 on page 25.

Use Part II to report all other net gains or income less net losses from rents, royalties, patents, and copyrights (from both inside and outside New Jersey).

New Jersey income tax law has uncoupled from certain changes in Federal

depreciation and expense deduction limits. A New Jersey depreciation adjustment may be required for assets placed in service on or after January 1, 2004. Complete the Gross Income Tax Depreciation Adjustment Worksheet GIT-DEP to calculate the adjustment.

The New Jersey allowable IRC Section 199 deduction must be calculated on Form 501-GIT, Domestic Production Activities Deduction. The result should be taken into consideration in calculating the net gain, income, or loss resulting from the rental of applicable property.

The Gross Income Tax Act does not distinguish between active and passive losses, nor does it authorize carryback or carryforward of such losses. Thus, you may deduct Federal passive losses in full in the year incurred against any gain within the **same category** of income. If the spaces provided are not sufficient, enclose a statement with the return listing any additional property and income.

# Line 60 - List of Property and Income

List at Line 60, Part II, the kind of property and the net income or loss from each property. For rentals, in listing the income or loss for each rental property as determined on your Federal Schedule E, the New Jersey adjustments from the Gross Income Tax Depreciation Adjustment Worksheet GIT-DEP, lines 4 and 5 must be taken into consideration. Be sure to retain the completed worksheet for your records.

In listing New Jersey income or loss the New Jersey allowable IRC Section 199 deduction must be taken into consideration if applicable.

## Line 61 - Totals

Add the amounts in each column and enter the totals on Line 61.

## Line 62 - Net Income

Add the amounts listed on Line 61 in columns b, c, d, and e. Enter the total on Line 62, netting gains with losses. If the netted amount is a loss, enter "0." Also enter this amount on Line 19, Column A. On Line 19, Column B, enter that portion

Part II - Rents, Royalties, Patents, and Copyrights - continued

of this amount which is derived from New Jersey sources.

# Part III - Allocation of Wage and Salary Income

Part III must be completed by nonresidents who have wage/salary income earned partly inside and partly outside New Jersey who cannot readily determine the amount of wage/salary income from New Jersey.

**Do not** use Part III if your wage/salary income is based on volume (the amount of sales or amount of business transacted). Instead, see the instructions for Line 14, Column B, on page 19.

# Line 63 - Amount to be Allocated

Enter on Line 63 the amount reported at Line 14, Column A, which was earned partly inside and partly outside New Jersey.

# Line 64 - Total Days

Full-year nonresidents, enter 365 (366 for leap years) on Line 64. Part-year nonresidents, see page 7.

# Line 65 - Nonworking Days

Enter on Line 65 the total number of nonworking days (Saturdays, Sundays, holidays, sick leave, vacation, etc.) during the taxable year covered by this return.

# Line 66 - Total Days Worked

Subtract Line 65 from Line 64 and enter the result on Line 66. This is the total number of days worked during the taxable year covered by this return.

# Line 67 - Days Worked Outside New Jersey

Enter on Line 67 the number of days worked outside of New Jersey during the taxable year covered by this return.

## Line 68 - Days Worked in New Jersey

Subtract Line 67 from Line 66 and enter the result on Line 68. This is the number

## Assembling Your Return

Be sure to check the following before mailing your completed return:

- Check your math.
- Sign and date your return. Both spouses/civil union partners must sign a joint return.
- Enclose all supporting documents and schedules with the return including:
   W-2(s)
  - 1099-R(s) and 1099-MISC(s) that indicate NJ withholdings
  - If applicable, New Jersey Form(s): NJ-630, NJ-1040-SC, NJ-2210, NJ-2440, NJ-2450, GIT-317, NJ-NR-A, Schedule NJK-1 (or copy of Federal Schedule K-1, Form 1065), Schedule NJ-K-1 (or copy of Federal Schedule K-1, Form 1120S), Schedule NJK-1, Form NJ-1041 (or copy of Federal Schedule K-1, Form 1041)
  - Statement of residency (Pennsylvania residents)
  - Statement explaining how your wages are exempt under the Military Spouses Residency Relief Act along with a copy of your spousal military identification card (certain nonmilitary spouses of military personnel).
  - Proof of age and/or disability the first time you claim the exemption(s) on your return
  - Copy of your New Jersey Certificate of Domestic Partnership the first time you claim the exemption on your return
  - If applicable, copy of Federal Form(s):
    - Schedule B for interest over \$1,500 Schedule C, C-EZ, or F for business income
      - Form 2106 for employee business expenses
      - Form 3903 for moving expenses
      - Form 4868 for filing under a Federal extension
      - Form 8283 for Qualified Conservation Contributions
      - Form 8853 for Archer MSA contributions
- **Balance due.** Complete the Payment Voucher, Form NJ-1040NR-V, and return it with your payment if paying by check or money order. Write your social security number on your check or money order. If paying by e-check or credit card, do not include payment voucher.
- Use the large envelope to mail Form NJ-1040NR with related enclosures, payment voucher, and check or money order. Send only one return per envelope.
- Changes or mistakes to your original return may be corrected by filing an amended return. See page 12.
- Keep a copy of your return and all supporting documents or schedules.

of days you worked in New Jersey during the taxable year covered by this return.

# Line 69 - Allocation Factor

Divide Line 68 by Line 66. The result will be a decimal. Multiply Line 63 by the decimal and include this amount on Line 14, Column B.

# Part IV - Allocation of Business Income to New Jersey

Part IV must be used by nonresident taxpayers who are required to complete and enclose a Gross Income Tax Business Allocation Schedule (Form NJ-NR-A). This schedule is completed by nonresident individuals, partnerships, estates, and trusts carrying on business both inside and outside New Jersey.

34 –

# 2011 New Jersey Tax Table

Use this table if your New Jersey taxable income on Line 36 is less than \$100,000. If your taxable income is \$100,000 or more, you must use the Tax Rate Schedules on page 44 of this booklet.

**Example:** Mr. and Mrs. Evans are filing a joint return. They checked filing status "2," married/ CU couple, filing joint return. Their taxable income on Line 36 of Form NJ-1040NR is \$39,875. First they find the \$39,850–\$39,900 income line. Next, they find the column for filing status "2" and read down the column. The amount shown where the income line meets the filing status column is \$628. This is the tax amount to be entered on Line 37 of Form NJ-1040NR.

If Line 36 (ta	xable income) Is—	And Your Filing Status* Is						
At least	But Less Than	1 or 3	2, 4, or 5					
		Your	Fax is—					
39,800	39,850	711	627					
39,850	39,900	713	628					
39,900	39,950	715	629					
39,950	40,000	717	630					

## **\*Filing Status:**

- 1—Single
- 2—Married/CU couple, filing joint return
- 3-Married/CU partner, filing separate return
- 4-Head of household
- 5—Qualifying widow(er)/surviving CU partner

#### 2011 NEW JERSEY TAX TABLE (NJ-1040NR)

	(New Jersey Taxable Income) Is —		And You Checked Filing Status Line —		If Line 36 (New Jersey Taxable Income) Is —		And You Checked Filing Status Line —		If Line 36 (New Jersey Taxable Income) Is —		And You Checked Filing Status Line —		If Line 36 (New Jersey Taxable Income) Is —		And You Checked Filing Status Line —	
At Least	But Less Than	1 or 3	2, 4, or 5	At Least	But Less Than	1 or 3	2, 4, or 5	At Least	But Less Than	1 or 3	2, 4, or 5	At Least	But Less Than	1 or 3	2, 4, or 5	
		Your Ta	ax is—		1,000	Your Ta	x is—		2,000	Your Ta	ax is—		3,000	Your Ta	ax is—	
	50		0	4 000	-	44	44	0.000		00	00	0.000		40	40	
0 50	50 100	0	0	1,000 1.050	1,050 1.100	14 15	14 15	2,000 2.050	2,050 2,100	28 29	28 29	3,000 3,050	3,050 3,100	42 43	42 43	
100	150	2	2	1,050	1,150	16	16	2,050	2,100	30	30	3,050	3,100	43	43	
150	200	2	2	1,150	1,200	16	16	2,150	2,200	30	30	3,150	3,200	44	44	
						47	47	· ·		24	24	l í	-	45		
200 250	250 300	3	3 4	1,200 1,250	1,250 1,300	17 18	17 18	2,200 2,250	2,250 2,300	31 32	31 32	3,200 3,250	3,250 3,300	45 46	45 46	
250	300	4 5	4 5	1,250	1,300	10	10	2,250	2,300	32	32	3,250	3,300	40	40	
350	400	5	5	1,350	1,400	19	19	2,350	2,330	33	33	3,350	3,350	47	47	
								· ·				l í	,			
400	450	6	6	1,400	1,450	20 21	20 21	2,400	2,450	34 35	34 35	3,400	3,450	48	48	
450 500	500 550		7	1,450 1,500	1,500 1,550	21	21	2,450 2,500	2,500 2,550	35	35	3,450 3,500	3,500 3,550	49 49	49 49	
550	600	8	8	1,550	1,600	22	22	2,550	2,600	36	36	3,550	3,600	50	50	
600	650	9	9	1,600	1,650	23	23	2.600	2,650	37	37	3,600	3,650	51	51	
650	700	9	9	1,650	1,850	23	23	2,600	2,850	37	37	3,650	3,850	51	51	
700	750	10	10	1,000	1,750	24	24	2,700	2,750	38	38	3,700	3,750	52	52	
750	800	11	11	1,750	1,800	25	25	2,750	2,800	39	39	3,750	3,800	53	53	
800	850	12	12	1.800	1.850	26	26	2,800	2,850	40	40	3,800	3,850	54	54	
850	900	12	12	1,850	1,900	26	26	2,850	2,900	40	40	3,850	3,900	54	54	
900	950	13	13	1,900	1,950	27	27	2,900	2,950	41	41	3,900	3,950	55	55	
950	1,000	14	14	1,950	2,000	28	28	2,950	3,000	42	42	3,950	4,000	56	56	

	W JERSE	1		·	(NR) - CC	1									
If Line 36	av Tarrak !!	And You		If Line 36	Touch	And You		If Line 36	Touck	And You		If Line 36	Taurb	And You	
(New Jerse Income) Is		Checke Status I		(New Jerse Income) Is		Checker Status L		(New Jerse Income) Is		Checke Status I	•	(New Jerse Income) Is -		Checke Status L	
At	But	1 or 3	2, 4,	At	But	1 or 3	2, 4,	At	But	1 or 3	2, 4,	At	But	1 or 3	2, 4,
Least	Less		or 5	Least	Less		or 5	Least	Less		or 5	Least	Less		or 5
	Than	Your Ta	l v le—		Than	Your Ta	l vle—		Than	Your Ta	l v le		Than	Vour Ta	l v le
	4,000		17 13-		7,000		<u> </u>		10,000		17 13-	13,000		Your Tax Is—	
4,000	4,050	56	56	7,000	7,050	98	98	10,000	10,000	140	140	13,000	13,050	182	182
4,050	4,100	57	57	7,050	7,100	99	99	10,050	10,100	141	141	13,050	13,100	183	183
4,100 4,150	4,150 4,200	58 58	58 58	7,100 7,150	7,150 7,200	100 100	100 100	10,100 10,150	10,150 10,200	142 142	142 142	13,100 13,150	13,150 13,200	184 184	184 184
4,200 4,250	4,250 4,300	59 60	59 60	7,200 7,250	7,250 7,300	101 102	101 102	10,200 10,250	10,250 10,300	143 144	143 144	13,200 13,250	13,250 13,300	185 186	185 186
4,300	4,350	61	61	7,300	7,350	103	103	10,300	10,350	145	145	13,300	13,350	187	187
4,350	4,400	61	61	7,350	7,400	103	103	10,350	10,400	145	145	13,350	13,400	187	187
4,400 4,450	4,450 4,500	62 63	62 63	7,400 7,450	7,450 7,500	104 105	104 105	10,400 10,450	10,450 10,500	146 147	146 147	13,400 13,450	13,450 13,500	188 189	188 189
4,450	4,550	63	63	7,500	7,550	105	105	10,450	10,550	147	147	13,450	13,550	189	189
4,550	4,600	64	64	7,550	7,600	106	106	10,550	10,600	148	148	13,550	13,600	190	190
4,600	4,650	65	65	7,600	7,650	107	107	10,600	10,650	149	149	13,600	13,650	191	191
4,650 4,700	4,700 4,750	65 66	65 66	7,650 7,700	7,700 7,750	107 108	107 108	10,650 10,700	10,700 10,750	149 150	149 150	13,650 13,700	13,700 13,750	191 192	191 192
4,750	4,800	67	67	7,750	7,800	100	100	10,750	10,800	150	150	13,750	13,800	193	192
4,800	4,850	68	68	7,800	7,850	110	110	10,800	10,850	152	152	13,800	13,850	194	194
4,850	4,900	68	68 60	7,850	7,900	110	110	10,850	10,900	152	152	13,850	13,900	194	194
4,900 4,950	4,950 5,000	69 70	69 70	7,900 7,950	7,950 8,000	111 112	111 112	10,900 10,950	10,950 11,000	153 154	153 154	13,900 13,950	13,950 14,000	195 196	195 196
	5,000	1			8,000				11,000				14,000		·
5,000	5,050	70	70	8,000	8,050	112	112	11,000	11,050	154	154	14,000	14,050	196	196
5,050 5,100	5,100 5,150	71 72	71 72	8,050 8,100	8,100 8,150	113 114	113 114	11,050 11,100	11,100 11,150	155 156	155 156	14,050 14,100	14,100 14,150	197 198	197 198
5,150	5,200	72	72	8,150	8,200	114	114	11,150	11,200	156	156	14,150	14,200	198	198
5,200	5,250	73	73	8,200	8,250	115	115	11,200	11,250	157	157	14,200	14,250	199	199
5,250	5,300	74	74	8,250	8,300	116	116	11,250	11,300	158	158	14,250	14,300	200	200
5,300 5,350	5,350 5,400	75 75	75 75	8,300 8,350	8,350 8,400	117 117	117 117	11,300 11,350	11,350 11,400	159 159	159 159	14,300 14,350	14,350 14,400	201 201	201 201
5,400	5,450	76	76	8,400	8,450	118	118	11,400	11,450	160	160	14,400	14,450	202	202
5,450	5,500	77	77	8,450	8,500	119	119	11,450	11,500	161	161	14,450	14,500	203	203
5,500 5,550	5,550 5,600	77 78	77 78	8,500 8,550	8,550 8,600	119 120	119 120	11,500 11,550	11,550 11,600	161 162	161 162	14,500 14,550	14,550 14,600	203 204	203 204
5,600	5,650	79	79	8,600	8,650	121	121	11,600	11,650	163	163	14,600	14,650	205	205
5,650	5,700	79	79	8,650	8,700	121	121	11,650	11,700	163	163	14,650	14,000	205	205
5,700	5,750	80	80	8,700	8,750	122	122	11,700	11,750	164	164	14,700	14,750	206	206
5,750	5,800	81	81	8,750	8,800	123	123	11,750	11,800	165	165	14,750	14,800	207	207
5,800 5,850	5,850 5,900	82 82	82 82	8,800 8,850	8,850 8,900	124 124	124 124	11,800 11,850	11,850 11,900	166 166	166 166	14,800 14,850	14,850 14,900	208 208	208 208
5,900	5,950	83	83	8,900	8,950	125	125	11,900	11,950	167	167	14,900	14,950	209	209
5,950	6,000	84	84	8,950	9,000	126	126	11,950	12,000	168	168	14,950	15,000	210	210
6,000	6,000 6,050	84	84	9,000	9,000 9,050	126	126	12,000	12,000 12,050	168	168	15,000	15,000 15,050	210	210
6,050	6,100	85	85	9,050	9,100	127	127	12,050	12,100	169	169	15,050	15,100	211	211
6,100 6,150	6,150 6,200	86 86	86 86	9,100 9,150	9,150 9,200	128 128	128 128	12,100 12,150	12,150 12,200	170 170	170 170	15,100 15,150	15,150 15,200	212 212	212 212
6,200	6,200	87	87	9,130 9,200	9,200 9,250	120	120	12,150	12,200	170	170	15,150	15,200	212	212
6,250	6,300	88	88	9,200 9,250	9,250 9,300	130	129	12,200	12,250	172	172	15,200	15,250	213	213
6,300	6,350	89	89	9,300	9,350	131	131	12,300	12,350	173	173	15,300	15,350	215	215
6,350	6,400	89	89	9,350	9,400	131	131	12,350	12,400	173	173	15,350	15,400	215	215
6,400 6,450	6,450 6,500	90 91	90 91	9,400 9,450	9,450 9,500	132 133	132 133	12,400 12,450	12,450 12,500	174 175	174 175	15,400 15,450	15,450 15,500	216 217	216 217
6,500	6,550	91	91	9,500	9,550	133	133	12,450	12,550	175	175	15,500	15,550	217	217
6,550	6,600	92	92	9,550	9,600	134	134	12,550	12,600	176	176	15,550	15,600	218	218
6,600	6,650	93	93	9,600	9,650	135	135	12,600	12,650	177	177	15,600	15,650	219	219
6,650 6,700	6,700 6,750	93 94	93 94	9,650 9,700	9,700 9,750	135 136	135 136	12,650 12,700	12,700 12,750	177 178	177 178	15,650 15,700	15,700 15,750	219 220	219 220
6,750	6,800	95	95	9,750	9,800	137	137	12,750	12,800	179	179	15,750	15,800	221	221
6,800	6,850	96	96	9,800	9,850	138	138	12,800	12,850	180	180	15,800	15,850	222	222
6,850	6,900 6,950	96 97	96 97	9,850	9,900	138	138	12,850	12,900	180	180	15,850	15,900	222	222
6,900 6,950	6,950 7,000	97 98	97 98	9,900 9,950	9,950 10,000	139 140	139 140	12,900 12,950	12,950 13,000	181 182	181 182	15,900 15,950	15,950 16,000	223 224	223 224
		· · ·										,	,		. <u> </u>

		A		10111 00		A	b	1011 00						A . 137	
If Line 36 (New Jersey Income) Is -		And You Checked Status L	d Filing	If Line 36 (New Jerse Income) Is		And You Checked Status L	d Filing	If Line 36 (New Jerse Income) Is		And You Checker Status L	d Filing	If Line 36 (New Jersey Income) Is -		And You Checke Status I	d Filing
At	But	1 or 3	2, 4, or 5	At	But	1 or 3	2, 4,	At	But	1 or 3	2, 4,	At	But	1 or 3	2, 4, or 5
Least	Less Than		l	Least	Less Than		or 5	Least	Less Than		or 5	Least	Less Than		1
	16,000	Your Ta	x ls—		19,000	Your Ta	x Is—		22.000	Your Ta	ix Is—		25,000	Your Ta	ax Is—
16,000	16,000	224	224	19,000 19,050		266 266		22,000 22,000 22,050		315 315		25,000 25,050		368	368
16,050	16,100	225	225	19,050	19,100	267	267	22,050	22,100	316	316	25,050	25,100	369	369
16,100 16,150	16,150 16,200	226 226	226 226	19,100 19,150	19,150 19,200	268 268	268 268	22,100 22,150	22,150 22,200	317 318	317 318	25,100 25,150	25,150 25,200	370 371	370 371
16,200	16,250	227	227	19,200	19,250	269	269	22,200	22,250	319	319	25,200	25,250	371	371
16,250 16,300	16,300 16,350	228 229	228 229	19,250 19,300	19,300 19,350	270 271	270 271	22,250 22,300	22,300 22,350	320 321	320 321	25,250 25,300	25,300 25,350	372 373	372 373
16,350	16,400	229	229	19,350	19,400	271	271	22,350	22,400	322	322	25,350	25,400	374	374
16,400 16,450	16,450 16,500	230 231	230 231	19,400 19,450	19,450 19,500	272 273	272 273	22,400 22,450	22,450 22,500	322 323	322 323	25,400 25,450	25,450 25,500	375 376	375 376
16,500	16,550	231	231	19,500	19,550	273	273	22,500	22,550	324	324	25,500	25,550	377	377
16,550 16,600	16,600 16,650	232 233	232 233	19,550 19,600	19,600 19,650	274 275	274 275	22,550 22,600	22,600 22,650	325 326	325 326	25,550 25,600	25,600 25,650	378 378	378 378
16,650	16,700	233	233	19,650	19,700	275	275	22,650	22,700	327	327	25,650	25,700	379	379
16,700 16,750	16,750 16,800	234 235	234 235	19,700 19,750	19,750 19,800	276 277	276 277	22,700 22,750	22,750 22,800	328 329	328 329	25,700 25,750	25,750 25,800	380 381	380 381
16,800	16,850	236	236	19,800	19,850	278	278	22,800	22,850	329	329	25,800	25,850	382	382
16,850 16,900	16,900 16,950	236 237	236 237	19,850 19,900	19,900 19,950	278 279	278 279	22,850 22,900	22,900 22,950	330 331	330 331	25,850 25,900	25,900 25,950	383 384	383 384
16,950	17,000	238	238	19,950	20,000	280	280	22,950	23,000	332	332	25,950	26,000	385	385
17,000	17,000 17,050	238	238	20,000	20,000 20,050	280	280	23,000	23,000 23,050	333	333	26,000	26,000 26,050	385	385
17,050	17,100	239	239	20,050	20,100	281	281	23,050	23,100	334	334	26,050	26,100	386	386
17,100 17,150	17,150 17,200	240 240	240 240	20,100 20,150	20,150 20,200	282 283	282 283	23,100 23,150	23,150 23,200	335 336	335 336	26,100 26,150	26,150 26,200	387 388	387 388
17,200	17,250	241	241	20,200	20,250	284	284	23,200	23,250	336	336	26,200	26,250	389	389
17,250 17,300	17,300 17,350	242 243	242 243	20,250 20,300	20,300 20,350	285 286	285 286	23,250 23,300	23,300 23,350	337 338	337 338	26,250 26,300	26,300 26,350	390 391	390 391
17,350	17,400	243	243	20,350	20,400	287	287	23,350	23,400	339	339	26,350	26,400	392	392
17,400 17,450	17,450 17,500	244 245	244 245	20,400 20,450	20,450 20,500	287 288	287 288	23,400 23,450	23,450 23,500	340 341	340 341	26,400 26,450	26,450 26,500	392 393	392 393
17,500	17,550 17,600	245 246	245 246	20,500	20,550	289 290	289 290	23,500	23,550	342 343	342 343	26,500	26,550	394 395	394 395
17,550 17,600	17,650	240	240	20,550 20,600	20,600 20,650	290	290	23,550 23,600	23,600 23,650	343	343	26,550 26,600	26,600 26,650	396	396
17,650	17,700	247	247	20,650	20,700	292	292	23,650	23,700	344	344	26,650	26,700	397	397
17,700 17,750	17,750 17,800	248 249	248 249	20,700 20,750	20,750 20,800	293 294	293 294	23,700 23,750	23,750 23,800	345 346	345 346	26,700 26,750	26,750 26,800	398 399	398 399
17,800	17,850	250	250	20,800	20,850	294	294	23,800	23,850	347	347	26,800	26,850	399	399
17,850 17,900	17,900 17,950	250 251	250 251	20,850 20,900	20,900 20,950	295 296	295 296	23,850 23,900	23,900 23,950	348 349	348 349	26,850 26,900	26,900 26,950	400 401	400 401
17,950	18,000	252	252	20,950	21,000	297	297	23,950	24,000	350	350	26,950	27,000	402	402
18,000	18,000 18,050	252	252	21,000	21,000 21,050	298	298	24,000	24,000 24,050	350	350	27,000	27,000	403	403
18,050 18,100	18,100 18,150	253 254	253 254	21,050	21,100 21,150	299 300	299 300	24,050	24,100 24,150	351 352	351 352	27,050 27,100	27,100 27,150	404 405	404 405
18,150	18,200	254 254	254 254	21,100 21,150	21,150 21,200	300	300	24,100 24,150	24,150 24,200	352	352	27,100 27,150	27,150	405	405
18,200	18,250	255	255	21,200	21,250	301	301	24,200	24,250	354	354	27,200	27,250	406	406
18,250 18,300	18,300 18,350	256 257	256 257	21,250 21,300	21,300 21,350	302 303	302 303	24,250 24,300	24,300 24,350	355 356	355 356	27,250 27,300	27,300 27,350	407 408	407 408
18,350	18,400	257	257	21,350	21,400	304	304	24,350	24,400	357	357	27,350	27,400	409	409
18,400 18,450	18,450 18,500	258 259	258 259	21,400 21,450	21,450 21,500	305 306	305 306	24,400 24,450	24,450 24,500	357 358	357 358	27,400 27,450	27,450 27,500	410 411	410 411
18,500 18,550	18,550 18,600	259 260	259 260	21,500 21,550	21,550 21,600	307 308	307 308	24,500 24,550	24,550 24,600	359 360	359 360	27,500 27,550	27,550 27,600	412 413	412 413
18,600	18,650	260	261	21,550	21,650	308	308	24,550	24,600	361	361	27,550	27,650	413	413
18,650	18,700	261	261	21,650	21,700	309	309	24,650	24,700	362	362	27,650	27,700	414	414
18,700 18,750	18,750 18,800	262 263	262 263	21,700 21,750	21,750 21,800	310 311	310 311	24,700 24,750	24,750 24,800	363 364	363 364	27,700 27,750	27,750 27,800	415 416	415 416
18,800	18,850	264	264	21,800	21,850	312	312	24,800	24,850	364	364	27,800	27,850	417	417
18,850 18,900	18,900 18,950	264 265	264 265	21,850 21,900	21,900 21,950	313 314	313 314	24,850 24,900	24,900 24,950	365 366	365 366	27,850 27,900	27,900 27,950	418 419	418 419
18,950	19,000	266	266	21,950	22,000	315	315	24,950	25,000	367	367	27,950	28,000	420	420

\_

	W JERSE	-			(NR) - CC	-									
If Line 36	Touch	And You		If Line 36	Touch	And You		If Line 36	Touch	And You		If Line 36	Taurah	And You	
(New Jerse Income) Is		Checke Status L	0	(New Jerse Income) Is		Checked Status L		(New Jerse Income) Is		Checke Status L	0	(New Jerse Income) Is -		Checke Status I	•
At	But	1 or 3	2, 4,	At	 But	1 or 3	2, 4,	At	But	1 or 3	2, 4,	At	But	1 or 3	2, 4,
Least	Less		2, 4, or 5	Least	Less		or 5	Least	Less		2, 4, or 5	Least	Less		or 5
	Than		I		Than		I		Than				Than		I
		Your Ta	x Is—			Your Ta	x Is—			Your Ta	ix Is—			Your Ta	ix Is—
	28,000	-			31,000				34,000			37,000			
28,000	28,050	420	420	31,000	31,050	473	473	34,000	34,050	525	525	37,000	37,050	613	578
28,050 28,100	28,100 28,150	421 422	421 422	31,050 31,100	31,100 31,150	474 475	474 475	34,050 34,100	34,100 34,150	526 527	526 527	37,050 37,100	37,100 37,150	615 617	579 580
28,150	28,200	423	423	31,150	31,200	476	476	34,150	34,200	528	528	37,150	37,200	619	581
28,200	28,250	424	424	31,200	31,250	476	476	34,200	34,250	529	529	37,200	37,250	620	581
28,250	28,300	425	425	31,250	31,300	477	477	34,250	34,300	530	530	37,250	37,300	622	582
28,300	28,350	426	426	31,300	31,350	478	478	34,300	34,350	531	531	37,300	37,350	624	583
28,350	28,400	427	427	31,350	31,400	479	479	34,350	34,400	532	532	37,350	37,400	626	584
28,400	28,450	427	427	31,400	31,450	480	480	34,400	34,450	532	532	37,400	37,450	627	585
28,450	28,500	428	428	31,450	31,500	481	481	34,450	34,500	533	533	37,450	37,500	629	586
28,500 28,550	28,550 28,600	429 430	429 430	31,500 31,550	31,550 31,600	482 483	482 483	34,500 34,550	34,550 34,600	534 535	534 535	37,500 37,550	37,550 37,600	631 633	587 588
						1									1
28,600 28,650	28,650 28,700	431 432	431 432	31,600 31,650	31,650 31,700	483 484	483 484	34,600 34,650	34,650 34,700	536 537	536 537	37,600 37,650	37,650 37,700	634 636	588 589
28,700	28,750	432	432	31,850	31,750	485	485	34,850	34,700	538	538	37,050	37,750	638	590
28,750	28,800	434	434	31,750	31,800	486	486	34,750	34,800	539	539	37,750	37,800	640	591
28,800	28,850	434	434	31,800	31,850	487	487	34,800	34,850	539	539	37,800	37,850	641	592
28,850	28,900	435	435	31,850	31,900	488	488	34,850	34,900	540	540	37,850	37,900	643	593
28,900	28,950	436	436	31,900	31,950	489	489	34,900	34,950	541	541	37,900	37,950	645	594
28,950	29,000	437	437	31,950	32,000	490	490	34,950	35,000	542	542	37,950	38,000	647	595
20.000	29,000	420	420	22.000	32,000	400	400	25.000	35,000	E 4 2	E40	38.000	38,000 38,050	649	505
29,000 29,050	29,050 29,100	438 439	438 439	32,000 32,050	32,050 32,100	490 491	490 491	35,000 35,050	35,050 35,100	543 545	543 544	38,000	38,050 38,100	648 650	595 596
29,100	29,150	440	440	32,100	32,150	492	492	35,100	35,150	547	545	38,100	38,150	652	597
29,150	29,200	441	441	32,150	32,200	493	493	35,150	35,200	549	546	38,150	38,200	654	598
29,200	29,250	441	441	32,200	32,250	494	494	35,200	35,250	550	546	38,200	38,250	655	599
29,250	29,300	442	442	32,250	32,300	495	495	35,250	35,300	552	547	38,250	38,300	657	600
29,300	29,350	443	443	32,300	32,350	496 497	496 497	35,300	35,350	554	548	38,300	38,350	659	601
29,350	29,400	444	444	32,350	32,400	1		35,350	35,400	556	549	38,350	38,400	661	602
29,400	29,450 29,500	445 446	445 446	32,400 32,450	32,450 32,500	497	497 498	35,400 35,450	35,450	557 559	550	38,400	38,450 38,500	662	602 603
29,450 29,500	29,500	440	440	32,450	32,550	498 499	498	35,450	35,500 35,550	561	551 552	38,450 38,500	38,500	664 666	604
29,550	29,600	448	448	32,550	32,600	500	500	35,550	35,600	563	553	38,550	38,600	668	605
29,600	29,650	448	448	32,600	32,650	501	501	35,600	35,650	564	553	38,600	38,650	669	606
29,650	29,700	449	449	32,650	32,700	502	502	35,650	35,700	566	554	38,650	38,700	671	607
29,700	29,750	450	450	32,700	32,750	503	503	35,700	35,750	568	555	38,700	38,750	673	608
29,750	29,800	451	451	32,750	32,800	504	504	35,750	35,800	570	556	38,750	38,800	675	609
29,800	29,850	452	452	32,800	32,850	504	504	35,800	35,850	571	557	38,800	38,850	676	609
29,850 29,900	29,900 29,950	453 454	453 454	32,850 32,900	32,900 32,950	505 506	505 506	35,850 35,900	35,900 35,950	573 575	558 559	38,850 38,900	38,900 38,950	678 680	610 611
29,900 29,950	29,950 30,000	454 455	454 455	32,900	32,950 33,000	506	506	35,900	35,950 36,000	575	559 560	38,900	38,950 39,000	680	611
	30,000				33,000				36,000			,	39,000		
30,000	30,050	455	455	33,000	33,050	508	508	36,000	36,050	578	560	39,000	39,050	683	613
30,050	30,100	456	456	33,050	33,100	509	509	36,050	36,100	580	561	39,050	39,100	685	614
30,100	30,150	457	457	33,100	33,150	510	510	36,100	36,150	582	562	39,100	39,150	687	615
30,150	30,200	458	458	33,150	33,200	511	511	36,150	36,200	584	563	39,150	39,200	689	616
30,200	30,250	459	459	33,200	33,250	511	511	36,200	36,250	585	564	39,200	39,250	690	616
30,250 30,300	30,300 30,350	460 461	460 461	33,250 33,300	33,300 33,350	512 513	512 513	36,250 36,300	36,300 36,350	587 589	565 566	39,250 39,300	39,300 39,350	692 694	617 618
30,350	30,350	461	461	33,350	33,400	513	513	36,350	36,350	509	567	39,350	39,350	696	619
30,400	30,450	462	462	33,400	33,450	515	515	36,400	36,450	592	567	39,400	39,450	697	620
30,400	30,500	463	463	33,400	33,500	516	516	36,400	36,500	592	568	39,400	39,500	699	621
30,500	30,550	464	464	33,500	33,550	517	517	36,500	36,550	596	569	39,500	39,550	701	622
30,550	30,600	465	465	33,550	33,600	518	518	36,550	36,600	598	570	39,550	39,600	703	623
30,600	30,650	466	466	33,600	33,650	518	518	36,600	36,650	599	571	39,600	39,650	704	623
30,650	30,700	467	467	33,650	33,700	519	519	36,650	36,700	601	572	39,650	39,700	706	624
30,700 30,750	30,750 30,800	468 469	468 469	33,700 33,750	33,750 33,800	520 521	520 521	36,700 36,750	36,750 36,800	603 605	573 574	39,700 39,750	39,750 39,800	708 710	625 626
						1									1
30,800 30,850	30,850 30,900	469 470	469 470	33,800 33,850	33,850 33,900	522 523	522 523	36,800 36,850	36,850 36,900	606 608	574 575	39,800 39,850	39,850 39,900	711 713	627 628
30,850	30,900	470	470	33,900	33,950	523	523	36,900	36,950	610	576	39,850	39,900 39,950	715	629
30,950	31,000	472	472	33,950	34,000	525	525	36,950	37,000	612	577	39,950	40,000	717	630
		•				•		<u>.</u>		•		=			•

-	W JERSE	1		·	$(\mathbf{D}\mathbf{R}) - \mathbf{C}\mathbf{C}$			If Line 26		And Va		If Line 26		And Va	
If Line 36 (New Jerse	ey Taxable	And You Checke		If Line 36 (New Jerse	ey Taxable	And You Checked		If Line 36 (New Jerse	ey Taxable	And You Checke		If Line 36 (New Jersey	y Taxable	And You Checke	
Income) Is	<u> </u>	Status L		Income) Is		Status L	ine —	Income) Is		Status L	ine —	Income) Is -	_	Status L	ine —
At	But	1 or 3	2, 4, or 5	At Least	But	1 or 3	2, 4, or 5	At	But	1 or 3	2, 4, or 5	At	But	1 or 3	2, 4, or 5
Least	Less Than		or 5	Least	Less Than		or 5	Least	Less Than		or 5	Least	Less Than		or 5
	-	Your Ta	ix Is—			Your Ta	x Is—		-	Your Ta	x Is—		-	Your Ta	x Is—
	40,000							46,000		-		49,000			
40,000	40,050	719	630	43,000	43,050	885	683	46,000	46,050	1,050	735	49,000	49,050	1,216	788
40,050 40,100	40,100 40,150	722 724	631 632	43,050 43,100	43,100 43,150	887 890	684 685	46,050 46,100	46,100 46,150	1,053 1,056	736 737	49,050 49,100	49,100 49,150	1,219 1,222	789 790
40,150	40,200	727	633	43,150	43,200	893	686	46,150	46,200	1,059	738	49,150	49,200	1,224	791
40,200	40,250	730	634	43,200	43,250	896	686	46,200	46,250	1,061	739	49,200	49,250	1,227	791
40,250	40,300	733	635	43,250	43,300	898	687	46,250	46,300	1,064	740	49,250	49,300	1,230	792
40,300	40,350	735	636	43,300	43,350	901	688	46,300	46,350	1,067	741	49,300	49,350	1,233	793
40,350	40,400	738	637	43,350	43,400	904	689	46,350	46,400	1,070	742	49,350	49,400	1,235	794
40,400 40,450	40,450 40,500	741 744	637 638	43,400 43,450	43,450 43,500	907 909	690 691	46,400 46,450	46,450 46,500	1,072 1,075	742 743	49,400 49,450	49,450 49,500	1,238 1,241	795 796
40,500	40,550	747	639	43,500	43,550	912	692	46,500	46,550	1,078	744	49,500	49,550	1,244	797
40,550	40,600	749	640	43,550	43,600	915	693	46,550	46,600	1,081	745	49,550	49,600	1,247	798
40,600	40,650	752	641	43,600	43,650	918	693	46,600	46,650	1,084	746	49,600	49,650	1,249	798
40,650	40,700	755	642	43,650	43,700	921	694 605	46,650	46,700	1,086	747	49,650	49,700	1,252	799
40,700 40,750	40,750 40,800	758 760	643 644	43,700 43,750	43,750 43,800	923 926	695 696	46,700 46,750	46,750 46,800	1,089 1,092	748 749	49,700 49,750	49,750 49,800	1,255 1,258	800 801
40,800	40,850	763	644	43,800	43,850	929	697	46,800	46,850	1,095	749	49,800	49,850	1,260	802
40,850	40,850	766	645	43,800	43,850	929	698	46,850	46,850	1,095	749	49,800	49,850	1,260	803
40,900	40,950	769	646	43,900	43,950	934	699	46,900	46,950	1,100	751	49,900	49,950	1,266	804
40,950	41,000	771	647	43,950	44,000	937	700	46,950	47,000	1,103	752	49,950	50,000	1,269	805
41,000	41,000 41,050	774	648	44,000	44,000 44,050	940	700	47,000	47,000 47,050	1,106	753	50,000	50,000 50,050	1,271	806
41,000	41,050	777	640	44,000 44,050	44,050 44,100	940	700	47,000	47,050 47,100	1,108	753	50,000	50,050 50,100	1,271	800
41,100	41,150	780	650	44,100	44,150	945	702	47,100	47,150	1,111	755	50,100	50,150	1,277	808
41,150	41,200	782	651	44,150	44,200	948	703	47,150	47,200	1,114	756	50,150	50,200	1,280	809
41,200	41,250	785	651	44,200	44,250	951	704	47,200	47,250	1,117	756	50,200	50,250	1,282	811
41,250 41,300	41,300 41,350	788 791	652 653	44,250 44,300	44,300 44,350	954 956	705 706	47,250 47,300	47,300 47,350	1,119	757 758	50,250 50,300	50,300 50,350	1,285 1,288	812 813
41,350	41,400	793	654	44,350	44,400	959	707	47,350	47,400	1,125	759	50,350	50,400	1,291	814
41,400	41,450	796	655	44,400	44,450	962	707	47,400	47,450	1,128	760	50,400	50,450	1,293	815
41,450	41,500	799	656	44,450	44,500	965	708	47,450	47,500	1,130	761	50,450	50,500	1,296	817
41,500 41,550	41,550 41,600	802 805	657 658	44,500 44,550	44,550 44,600	968 970	709 710	47,500 47,550	47,550 47,600	1,133	762 763	50,500 50,550	50,550 50,600	1,299 1,302	818 819
		807	658			973	711				763			1,305	
41,600 41,650	41,650 41,700	810	659	44,600 44,650	44,650 44,700	973	712	47,600 47,650	47,650 47,700	1,139	763	50,600 50,650	50,650 50,700	1,305	820 822
41,700	41,750	813	660	44,700	44,750	979	713	47,700	47,750	1,144	765	50,700	50,750	1,310	823
41,750	41,800	816	661	44,750	44,800	981	714	47,750	47,800	1,147	766	50,750	50,800	1,313	824
41,800	41,850	818	662	44,800	44,850	984	714	47,800	47,850	1,150	767	50,800	50,850	1,316	825
41,850 41,900	41,900 41,950	821 824	663 664	44,850 44,900	44,900 44,950	987 990	715 716	47,850 47,900	47,900 47,950	1,153	768 769	50,850 50,900	50,900 50,950	1,318	826 828
41,950	42,000	827	665	44,950	45,000	992	717	47,950	48,000	1,158	770	50,950	51,000	1,324	829
	42,000	_			45,000				48,000				51,000	_	
42,000	42,050	829	665	45,000	45,050	995	718	48,000	48,050	1,161	770	51,000	51,050	1,327	830
42,050 42,100	42,100 42,150	832 835	666 667	45,050 45,100	45,100 45,150	998 1,001	719 720	48,050 48,100	48,100 48,150	1,164	771 772	51,050 51,100	51,100 51,150	1,329 1,332	831 833
42,150	42,200	838	668	45,150	45,200	1,003	721	48,150	48,200	1,169	773	51,150	51,200	1,335	834
42,200	42,250	840	669	45,200	45,250	1,006	721	48,200	48,250	1,172	774	51,200	51,250	1,338	835
42,250	42,300	843	670	45,250	45,300	1,009	722	48,250	48,300	1,175	775	51,250	51,300	1,340	836
42,300 42,350	42,350 42,400	846 849	671 672	45,300 45,350	45,350 45,400	1,012 1,014	723 724	48,300 48,350	48,350 48,400	1,177	776 777	51,300 51,350	51,350 51,400	1,343 1,346	837 839
42,400 42,450	42,450 42,500	851 854	672 673	45,400 45,450	45,450 45,500	1,017 1,020	725 726	48,400 48,450	48,450 48,500	1,183 1,186	777 778	51,400 51,450	51,450 51,500	1,349 1,351	840 841
42,500	42,550	857	674	45,500	45,550	1,023	727	48,500	48,550	1,189	779	51,500	51,550	1,354	842
42,550	42,600	860	675	45,550	45,600	1,026	728	48,550	48,600	1,191	780	51,550	51,600	1,357	844
42,600	42,650	863	676	45,600	45,650	1,028	728	48,600	48,650	1,194	781	51,600	51,650	1,360	845
42,650 42,700	42,700 42,750	865 868	677 678	45,650 45,700	45,700 45,750	1,031 1,034	729 730	48,650 48,700	48,700 48,750	1,197 1,200	782 783	51,650 51,700	51,700 51,750	1,363 1,365	846 847
42,700	42,750	871	679	45,700	45,750	1,034	730	48,750	48,750	1,200	784	51,750	51,750	1,368	848
42,800	42,850	874	679	45,800	45,850	1,039	732	48,800	48,850	1,205	784	51,800	51,850	1,371	850
42,850	42,900	876	680	45,850	45,900	1,042	733	48,850	48,900	1,208	785	51,850	51,900	1,374	851
42,900	42,950	879	681	45,900	45,950	1,045	734	48,900	48,950	1,211	786	51,900	51,950	1,376	852
42,950	43,000	882	682	45,950	46,000	1,048	735	48,950	49,000	1,213	787	51,950	52,000	1,379	853

\_

		-			(NR) - Cc	-				1					
If Line 36 (New Jerse	ey Taxable	And You Checker		If Line 36 (New Jerse	ey Taxable	And You Checked		If Line 36 (New Jerse	ey Taxable	And You Checke		If Line 36 (New Jerse	y Taxable	And You Checke	
Income) Is	_	Status L		Income) Is		Status L	-	Income) Is		Status L		Income) Is -		Status L	
At Least	But Less	1 or 3	2, 4, or 5	At Least	But Less	1 or 3	2, 4, or 5	At Least	But Less	1 or 3	2, 4, or 5	At Least	But Less	1 or 3	2, 4, or 5
20000	Than		I		Than		I	20001	Than		I	20001	Than		I
	50.000	Your Ta	x Is—		== 000	Your Ta	x Is—		50.000	Your Ta	x Is—		04.000	Your Ta	x Is—
52,000	52,000 52,050	1,382	855	55,000	55,000 55,050	1,548	928	58,000	58,000 58,050	1,713	1,002	61,000	61,000 61,050	1,879	1,075
52,050	52,100	1,385	856	55,050	55,100	1,550	929	58,050	58,100	1,716	1,002	61,050	61,100	1,882	1,076
52,100 52,150	52,150 52,200	1,387 1,390	857 858	55,100 55,150	55,150 55,200	1,553 1,556	931 932	58,100 58,150	58,150 58,200	1,719 1,722	1,004 1,005	61,100 61,150	61,150 61,200	1,885 1,887	1,078 1,079
52,150	52,200	1,393	860	55,200	55,200	1,559	932	58,200	58,200	1,724	1,003	61,200	61,250	1,890	1,079
52,200 52,250	52,250 52,300	1,395	861	55,200	55,250 55,300	1,559	933	58,200	58,250 58,300	1,724	1,007	61,250	61,300	1,890	1,080
52,300	52,350	1,398	862	55,300	55,350	1,564	935	58,300	58,350	1,730	1,009	61,300	61,350	1,896	1,082
52,350	52,400	1,401	863	55,350	55,400	1,567	937	58,350	58,400	1,733	1,010	61,350	61,400	1,898	1,084
52,400 52,450	52,450 52,500	1,404 1,407	864 866	55,400 55,450	55,450 55,500	1,570 1,572	938 939	58,400 58,450	58,450 58,500	1,735 1,738	1,011 1,013	61,400 61,450	61,450 61,500	1,901 1,904	1,085 1,086
52,500	52,550	1,410	867	55,500	55,550	1,575	940	58,500	58,550	1,741	1,014	61,500	61,550	1,907	1,087
52,550	52,600	1,412	868	55,550	55,600	1,578	942	58,550	58,600	1,744	1,015	61,550	61,600	1,910	1,089
52,600 52,650	52,650 52,700	1,415 1,418	869 871	55,600 55,650	55,650 55,700	1,581 1,584	943 944	58,600 58,650	58,650 58,700	1,747 1,749	1,016 1,018	61,600 61,650	61,650 61,700	1,912 1,915	1,090 1,091
52,700	52,750	1,421	872	55,700	55,750	1,586	945	58,700	58,750	1,752	1,019	61,700	61,750	1,918	1,092
52,750	52,800	1,423	873	55,750	55,800	1,589	946	58,750	58,800	1,755	1,020	61,750	61,800	1,921	1,093
52,800 52,850	52,850 52,900	1,426 1,429	874 875	55,800 55,850	55,850 55,900	1,592 1,595	948 949	58,800 58,850	58,850 58,900	1,758 1,760	1,021 1,022	61,800 61,850	61,850 61,900	1,923 1,926	1,095 1,096
52,900	52,950	1,432	877	55,900	55,950	1,597	950	58,900	58,950	1,763	1,024	61,900	61,950	1,929	1,097
52,950	53,000 53,000	1,434	878	55,950	56,000 56,000	1,600	951	58,950	59,000 <b>59,000</b>	1,766	1,025	61,950	62,000 62,000	1,932	1,098
53,000	53,000	1,437	879	56,000	56,050	1,603	953	59,000	59,000	1,769	1,026	62,000	62,000	1,934	1,100
53,050	53,100	1,440	880	56,050	56,100	1,606	954	59,050	59,100	1,771	1,027	62,050	62,100	1,937	1,101
53,100 53,150	53,150 53,200	1,443 1,445	882 883	56,100 56,150	56,150 56,200	1,608 1,611	955 956	59,100 59,150	59,150 59,200	1,774	1,029 1,030	62,100 62,150	62,150 62,200	1,940 1,943	1,102 1,103
53,200	53,250	1,448	884	56,200	56,250	1,614	958	59,200	59,250	1,780	1,031	62,200	62,250	1,945	1,105
53,250	53,300	1,451	885	56,250	56,300	1,617	959	59,250	59,300	1,782	1,032	62,250	62,300	1,948	1,106
53,300 53,350	53,350 53,400	1,454 1,456	886 888	56,300 56,350	56,350 56,400	1,619 1,622	960 961	59,300 59,350	59,350 59,400	1,785	1,033 1,035	62,300 62,350	62,350 62,400	1,951 1,954	1,107 1,108
53,400	53,450	1,459	889	56,400	56,450	1,625	962	59,400	59,450	1,791	1,036	62,400	62,450	1,956	1,109
53,450	53,500	1,462	890	56,450	56,500	1,628	964 965	59,450	59,500	1,793	1,037	62,450	62,500	1,959	1,111
53,500 53,550	53,550 53,600	1,465 1,468	891 893	56,500 56,550	56,550 56,600	1,631 1,633	965	59,500 59,550	59,550 59,600	1,796 1,799	1,038 1,040	62,500 62,550	62,550 62,600	1,962 1,965	1,112 1,113
53,600	53,650	1,470	894	56,600	56,650	1,636	967	59,600	59,650	1,802	1,041	62,600	62,650	1,968	1,114
53,650 53,700	53,700 53,750	1,473 1,476	895 896	56,650 56,700	56,700 56,750	1,639 1,642	969 970	59,650 59,700	59,700 59,750	1,805 1,807	1,042 1,043	62,650 62,700	62,700 62,750	1,970 1,973	1,116
53,700 53,750	53,800	1,470	897	56,750	56,800	1,644	970	59,700 59,750	59,750 59,800	1,810	1,043	62,750	62,800	1,975	1,117
53,800	53,850	1,481	899	56,800	56,850	1,647	972	59,800	59,850	1,813	1,046	62,800	62,850	1,979	1,119
53,850 53,900	53,900 53,950	1,484 1,487	900 901	56,850 56,900	56,900 56,950	1,650 1,653	973 975	59,850 59,900	59,900 59,950	1,816	1,047 1,048	62,850 62,900	62,900 62,950	1,981 1,984	1,120 1,122
53,950	54,000	1,490	902	56,950	57,000	1,655	976	59,950	60,000	1,821	1,040	62,950	63,000	1,987	1,122
	54,000				57,000	1			60,000	1			63,000		
54,000 54,050	54,050 54,100	1,492 1,495	904 905	57,000 57,050	57,050 57,100	1,658 1,661	977 978	60,000 60,050	60,050 60,100	1,824	1,051 1,052	63,000 63,050	63,050 63,100	1,990 1,992	1,124 1,125
54,100	54,150	1,498	906	57,100	57,150	1,664	980	60,100	60,150	1,829	1,053	63,100	63,150	1,995	1,127
54,150	54,200	1,501	907	57,150	57,200	1,666	981	60,150	60,200	1,832	1,054	63,150	63,200	1,998	1,128
54,200 54,250	54,250 54,300	1,503 1,506	909 910	57,200 57,250	57,250 57,300	1,669 1,672	982 983	60,200 60,250	60,250 60,300	1,835 1,838	1,056 1,057	63,200 63,250	63,250 63,300	2,001 2,003	1,129 1,130
54,300	54,350	1,509	911	57,300	57,350	1,675	984	60,300	60,350	1,840	1,058	63,300	63,350	2,006	1,131
54,350	54,400	1,512	912	57,350	57,400	1,677	986	60,350	60,400	1,843	1,059	63,350	63,400	2,009	1,133
54,400 54,450	54,450 54,500	1,514 1,517	913 915	57,400 57,450	57,450 57,500	1,680 1,683	987 988	60,400 60,450	60,450 60,500	1,846 1,849	1,060 1,062	63,400 63,450	63,450 63,500	2,012 2,014	1,134 1,135
54,500	54,550	1,520	916	57,500	57,550	1,686	989	60,500	60,550	1,852	1,063	63,500	63,550	2,017	1,136
54,550	54,600	1,523	917	57,550	57,600	1,689	991	60,550	60,600	1,854	1,064	63,550	63,600	2,020	1,138
54,600 54,650	54,650 54,700	1,526 1,528	918 920	57,600 57,650	57,650 57,700	1,691 1,694	992 993	60,600 60,650	60,650 60,700	1,857 1,860	1,065 1,067	63,600 63,650	63,650 63,700	2,023 2,026	1,139 1,140
54,700	54,700 54,750	1,531	921	57,700	57,750	1,697	994	60,700	60,750	1,863	1,068	63,700	63,750	2,028	1,141
54,750	54,800	1,534	922	57,750	57,800	1,700	995	60,750	60,800	1,865	1,069	63,750	63,800	2,031	1,142
54,800 54,850	54,850 54,900	1,537 1,539	923 924	57,800 57,850	57,850 57,900	1,702 1,705	997 998	60,800 60,850	60,850 60,900	1,868 1,871	1,070 1,071	63,800 63,850	63,850 63,900	2,034 2,037	1,144 1,145
54,900	54,950	1,542	926	57,900	57,950	1,708	999	60,900	60,950	1,874	1,073	63,900	63,950	2,039	1,146
54,950	55,000	1,545	927	57,950	58,000	1,711	1,000	60,950	61,000	1,876	1,074	63,950	64,000	2,042	1,147

	W JERSE			·	)NR) – Co										
If Line 36 (New Jerse Income) Is		And You Checke Status L	d Filing	If Line 36 (New Jerse Income) Is		And You Checked Status L	d Filing	If Line 36 (New Jerse Income) Is		And You Checked Status L	d Filing	If Line 36 (New Jersey Income) Is -		And You Checke Status I	d Filing
At Least	But Less Then	1 or 3	2, 4, or 5	At Least	But Less Than	1 or 3	2, 4, or 5	At Least	But Less Thon	1 or 3	2, 4, or 5	At Least	But Less Thon	1 or 3	2, 4, or 5
	Than	Your Ta	ıx Is—		man	Your Ta	x ls—		Than	Your Ta	x Is—		Than	Your Ta	ix Is—
	64,000				67,000				70,000				73,000		
64,000	64,050	2,045	1,149	67,000	67,050	2,211	1,222	70,000	70,050	2,376	1,296	73,000	73,050	2,542	1,401
64,050	64,100	2,048	1,150	67,050	67,100	2,213	1,223	70,050	70,100	2,379	1,298	73,050	73,100	2,545	1,403
64,100	64,150	2,050	1,151	67,100	67,150	2,216	1,225	70,100	70,150	2,382	1,299	73,100	73,150	2,548	1,404
64,150	64,200	2,053	1,152	67,150	67,200	2,219	1,226	70,150	70,200	2,385	1,301	73,150	73,200	2,550	1,406
64,200	64,250	2,056	1,154	67,200	67,250	2,222	1,227	70,200	70,250	2,387	1,303	73,200	73,250	2,553	1,408
64,250	64,300	2,059	1,155	67,250	67,300	2,224	1,228	70,250	70,300	2,390	1,305	73,250	73,300	2,556	1,410
64,300	64,350	2,061	1,156	67,300	67,350	2,227	1,229	70,300	70,350	2,393	1,306	73,300	73,350	2,559	1,411
64,350	64,400	2,064	1,157	67,350	67,400	2,230	1,231	70,350	70,400	2,396	1,308	73,350	73,400	2,561	1,413
64,400	64,450	2,067	1,158	67,400	67,450	2,233	1,232	70,400	70,450	2,398	1,310	73,400	73,450	2,564	1,415
64,450	64,500	2,070	1,160	67,450	67,500	2,235	1,233	70,450	70,500	2,401	1,312	73,450	73,500	2,567	1,417
64,500	64,550	2,073	1,161	67,500	67,550	2,238	1,234	70,500	70,550	2,404	1,313	73,500	73,550	2,570	1,418
64,550	64,600	2,075	1,162	67,550	67,600	2,241	1,236	70,550	70,600	2,407	1,315	73,550	73,600	2,573	1,420
64,600	64,650	2,078	1,163	67,600	67,650	2,244	1,237	70,600	70,650	2,410	1,317	73,600	73,650	2,575	1,422
64,650	64,700	2,081	1,165	67,650	67,700	2,247	1,238	70,650	70,700	2,412	1,319	73,650	73,700	2,578	1,424
64,700	64,750	2,084	1,166	67,700	67,750	2,249	1,239	70,700	70,750	2,415	1,320	73,700	73,750	2,581	1,425
64,750	64,800	2,086	1,167	67,750	67,800	2,252	1,240	70,750	70,800	2,418	1,322	73,750	73,800	2,584	1,427
64,800	64,850	2,089	1,168	67,800	67,850	2,255	1,242	70,800	70,850	2,421	1,324	73,800	73,850	2,586	1,429
64,850	64,900	2,092	1,169	67,850	67,900	2,258	1,243	70,850	70,900	2,423	1,326	73,850	73,900	2,589	1,431
64,900	64,950	2,095	1,171	67,900	67,950	2,260	1,244	70,900	70,950	2,426	1,327	73,900	73,950	2,592	1,432
64,950	65,000	2,097	1,172	67,950	68,000	2,263	1,245	70,950	71,000	2,429	1,329	73,950	74,000	2,595	1,434
	65,000				68,000		·		71,000	·			74,000		·
65,000	65,050	2,100	1,173	68,000	68,050	2,266	1,247	71,000	71,050	2,432	1,331	74,000	74,050	2,597	1,436
65,050	65,100	2,103	1,174	68,050	68,100	2,269	1,248	71,050	71,100	2,434	1,333	74,050	74,100	2,600	1,438
65,100	65,150	2,106	1,176	68,100	68,150	2,271	1,249	71,100	71,150	2,437	1,334	74,100	74,150	2,603	1,439
65,150	65,200	2,108	1,177	68,150	68,200	2,274	1,250	71,150	71,200	2,440	1,336	74,150	74,200	2,606	1,441
65,200	65,250	2,111	1,178	68,200	68,250	2,277	1,252	71,200	71,250	2,443	1,338	74,200	74,250	2,608	1,443
65,250	65,300	2,114	1,179	68,250	68,300	2,280	1,253	71,250	71,300	2,445	1,340	74,250	74,300	2,611	1,445
65,300	65,350	2,117	1,180	68,300	68,350	2,282	1,254	71,300	71,350	2,448	1,341	74,300	74,350	2,614	1,446
65,350	65,400	2,119	1,182	68,350	68,400	2,285	1,255	71,350	71,400	2,451	1,343	74,350	74,400	2,617	1,448
65,400	65,450	2,122	1,183	68,400	68,450	2,288	1,256	71,400	71,450	2,454	1,345	74,400	74,450	2,619	1,450
65,450	65,500	2,125	1,184	68,450	68,500	2,291	1,258	71,450	71,500	2,456	1,347	74,450	74,500	2,622	1,452
65,500	65,550	2,128	1,185	68,500	68,550	2,294	1,259	71,500	71,550	2,459	1,348	74,500	74,550	2,625	1,453
65,550	65,600	2,131	1,187	68,550	68,600	2,296	1,260	71,550	71,600	2,462	1,350	74,550	74,600	2,628	1,455
65,600	65,650	2,133	1,188	68,600	68,650	2,299	1,261	71,600	71,650	2,465	1,352	74,600	74,650	2,631	1,457
65,650	65,700	2,136	1,189	68,650	68,700	2,302	1,263	71,650	71,700	2,468	1,354	74,650	74,700	2,633	1,459
65,700	65,750	2,139	1,190	68,700	68,750	2,305	1,264	71,700	71,750	2,470	1,355	74,700	74,750	2,636	1,460
65,750	65,800	2,142	1,191	68,750	68,800	2,307	1,265	71,750	71,800	2,473	1,357	74,750	74,800	2,639	1,462
65,800	65,850	2,144	1,193	68,800	68,850	2,310	1,266	71,800	71,850	2,476	1,359	74,800	74,850	2,642	1,464
65,850	65,900	2,147	1,194	68,850	68,900	2,313	1,267	71,850	71,900	2,479	1,361	74,850	74,900	2,644	1,466
65,900	65,950	2,150	1,195	68,900	68,950	2,316	1,269	71,900	71,950	2,481	1,362	74,900	74,950	2,647	1,467
65,950	66,000	2,153	1,196	68,950	69,000	2,318	1,270	71,950	72,000	2,484	1,364	74,950	75,000	2,650	1,469
	66,000				69,000				72,000	1			75,000		1
66,000	66,050	2,155	1,198	69,000	69,050	2,321	1,271	72,000	72,050	2,487	1,366	75,000	75,050	2,653	1,471
66,050	66,100	2,158	1,199	69,050	69,100	2,324	1,272	72,050	72,100	2,490	1,368	75,050	75,100	2,656	1,473
66,100	66,150	2,161	1,200	69,100	69,150	2,327	1,274	72,100	72,150	2,492	1,369	75,100	75,150	2,659	1,474
66,150	66,200	2,164	1,201	69,150	69,200	2,329	1,275	72,150	72,200	2,495	1,371	75,150	75,200	2,662	1,476
66,200	66,250	2,166	1,203	69,200	69,250	2,332	1,276	72,200	72,250	2,498	1,373	75,200	75,250	2,666	1,478
66,250	66,300	2,169	1,204	69,250	69,300	2,335	1,277	72,250	72,300	2,501	1,375	75,250	75,300	2,669	1,480
66,300	66,350	2,172	1,205	69,300	69,350	2,338	1,278	72,300	72,350	2,503	1,376	75,300	75,350	2,672	1,481
66,350	66,400	2,175	1,206	69,350	69,400	2,340	1,280	72,350	72,400	2,506	1,378	75,350	75,400	2,675	1,483
66,400	66,450	2,177	1,207	69,400	69,450	2,343	1,281	72,400	72,450	2,509	1,380	75,400	75,450	2,678	1,485
66,450	66,500	2,180	1,209	69,450	69,500	2,346	1,282	72,450	72,500	2,512	1,382	75,450	75,500	2,682	1,487
66,500	66,550	2,183	1,210	69,500	69,550	2,349	1,283	72,500	72,550	2,515	1,383	75,500	75,550	2,685	1,488
66,550	66,600	2,186	1,211	69,550	69,600	2,352	1,285	72,550	72,600	2,517	1,385	75,550	75,600	2,688	1,490
66,600	66,650	2,189	1,212	69,600	69,650	2,354	1,286	72,600	72,650	2,520	1,387	75,600	75,650	2,691	1,492
66,650	66,700	2,191	1,214	69,650	69,700	2,357	1,287	72,650	72,700	2,523	1,389	75,650	75,700	2,694	1,494
66,700	66,750	2,194	1,215	69,700	69,750	2,360	1,288	72,700	72,750	2,526	1,390	75,700	75,750	2,697	1,495
66,750	66,800	2,197	1,216	69,750	69,800	2,363	1,289	72,750	72,800	2,528	1,392	75,750	75,800	2,701	1,497
66,800	66,850	2,200	1,217	69,800	69,850	2,365	1,291	72,800	72,850	2,531	1,394	75,800	75,850	2,704	1,499
66,850	66,900	2,202	1,218	69,850	69,900	2,368	1,292	72,850	72,900	2,534	1,396	75,850	75,900	2,707	1,501
66,900	66,950	2,205	1,220	69,900	69,950	2,371	1,293	72,900	72,950	2,537	1,397	75,900	75,950	2,710	1,502
66,950	67,000	2,208	1,221	69,950	70,000	2,374	1,294	72,950	73,000	2,539	1,399	75,950	76,000	2,713	1,504

\_

2011 NE	W JERSE	-		-	JNR) - CC	-		1011		1		1011			
If Line 36 (New Jerse		And You Checker Status L	d Filing	If Line 36 (New Jerse Income) Is		And You Checked Status L	d Filing	If Line 36 (New Jerse Income) Is		And You Checke Status L	d Filing	If Line 36 (New Jerse) Income) Is -		And You Checke	d Filing
Income) Is - At	— But	1 or 3	2, 4,	At	— But	1 or 3	2, 4,	At	— But	1 or 3	2, 4,	At	— But	1 or 3	2, 4,
Least	Less		or 5	Least	Less		or 5	Least	Less		or 5	Least	Less		or 5
	Than	Your Ta	x Is—		Than	Your Ta	x Is—		Than	Your Ta	x Is—		Than	Your Ta	ix Is—
	76,000				79,000	1			82,000	1			85,000	1	
76,000	76,050	2,717	1,506	79,000	79,050	2,908	1,611	82,000	82,050	3,099	1,757	85,000	85,050	3,290	1,923
76,050 76,100	76,100 76,150	2,720 2,723	1,508 1,509	79,050 79,100	79,100 79,150	2,911 2,914	1,613 1,614	82,050 82,100	82,100 82,150	3,102 3,105	1,760 1,762	85,050 85,100	85,100 85,150	3,293 3,296	1,925 1,928
76,150	76,200	2,726	1,511	79,150	79,200	2,917	1,616	82,150	82,200	3,108	1,765	85,150	85,200	3,299	1,931
76,200	76,250	2,729	1,513	79,200	79,250	2,920	1,618	82,200	82,250	3,111	1,768	85,200	85,250	3,303	1,934
76,250 76,300	76,300 76,350	2,732 2,736	1,515 1,516	79,250 79,300	79,300 79,350	2,924 2,927	1,620 1,621	82,250 82,300	82,300 82,350	3,115 3,118	1,771 1,773	85,250 85,300	85,300 85,350	3,306 3,309	1,936 1,939
76,350	76,400	2,739	1,518	79,350	79,400	2,930	1,623	82,350	82,400	3,121	1,776	85,350	85,400	3,312	1,942
76,400	76,450	2,742	1,520	79,400	79,450	2,933	1,625	82,400	82,450	3,124	1,779	85,400	85,450	3,315	1,945
76,450 76,500	76,500 76,550	2,745 2,748	1,522 1,523	79,450 79,500	79,500 79,550	2,936 2,939	1,627 1,628	82,450 82,500	82,500 82,550	3,127 3,131	1,782 1,785	85,450 85,500	85,500 85,550	3,319 3,322	1,947 1,950
76,550	76,600	2,752	1,525	79,550	79,600	2,943	1,630	82,550	82,600	3,134	1,787	85,550	85,600	3,325	1,953
76,600 76,650	76,650 76,700	2,755 2,758	1,527 1,529	79,600 79,650	79,650 79,700	2,946 2,949	1,632 1,634	82,600 82,650	82,650 82,700	3,137 3,140	1,790 1,793	85,600 85,650	85,650 85,700	3,328 3,331	1,956 1,959
76,700	76,750	2,750	1,529	79,850	79,750	2,949	1,635	82,850	82,750	3,140	1,795	85,700	85,750	3,334	1,959
76,750	76,800	2,764	1,532	79,750	79,800	2,955	1,637	82,750	82,800	3,147	1,798	85,750	85,800	3,338	1,964
76,800 76,850	76,850 76,900	2,768 2,771	1,534 1,536	79,800 79,850	79,850 79,900	2,959 2,962	1,639 1,641	82,800 82,850	82,850 82,900	3,150 3,153	1,801 1,804	85,800 85,850	85,850 85,900	3,341 3,344	1,967 1,970
76,900	76,950	2,774	1,537	79,900	79,950	2,965	1,642	82,900	82,950	3,156	1,804	85,900	85,950	3,347	1,972
76,950	77,000	2,777	1,539	79,950	80,000	2,968	1,644	82,950	83,000	3,159	1,809	85,950	86,000	3,350	1,975
77,000	77,000	2,780	1,541	80,000	80,000 80,050	2,971	1,646	83,000	83,000 83,050	3,162	1,812	86,000	86,000 86,050	3,354	1,978
77,050	77,100	2,783	1,543	80,050	80,100	2,975	1,649	83,050	83,100	3,166	1,815	86,050	86,100	3,357	1,981
77,100 77,150	77,150 77,200	2,787 2,790	1,544 1,546	80,100 80,150	80,150 80,200	2,978 2,981	1,652 1,655	83,100 83,150	83,150 83,200	3,169 3,172	1,818 1,820	86,100 86,150	86,150 86,200	3,360 3,363	1,983 1,986
77,200	77,250	2,793	1,548	80,200	80,250	2,984	1,657	83,200	83,250	3,175	1,823	86,200	86,250	3,366	1,989
77,250	77,300	2,796	1,550	80,250	80,300	2,987	1,660	83,250	83,300	3,178	1,826	86,250	86,300	3,369	1,992
77,300 77,350	77,350 77,400	2,799 2,803	1,551 1,553	80,300 80,350	80,350 80,400	2,990 2,994	1,663 1,666	83,300 83,350	83,350 83,400	3,182 3,185	1,829 1,831	86,300 86,350	86,350 86,400	3,373 3,376	1,994 1,997
77,400	77,450	2,806	1,555	80,400	80,450	2,997	1,668	83,400	83,450	3,188	1,834	86,400	86,450	3,379	2,000
77,450 77,500	77,500 77,550	2,809 2,812	1,557 1,558	80,450 80,500	80,500 80,550	3,000 3,003	1,671 1,674	83,450 83,500	83,500 83,550	3,191 3,194	1,837 1,840	86,450 86,500	86,500 86,550	3,382 3,385	2,003 2,006
77,550	77,600	2,812	1,560	80,550	80,600	3,005	1,677	83,550	83,600	3,194	1,843	86,550	86,600	3,389	2,000
77,600	77,650	2,818	1,562	80,600	80,650	3,010	1,680	83,600	83,650	3,201	1,845	86,600	86,650	3,392	2,011
77,650 77,700	77,700 77,750	2,822 2,825	1,564 1,565	80,650 80,700	80,700 80,750	3,013 3,016	1,682 1,685	83,650 83,700	83,700 83,750	3,204 3,207	1,848 1,851	86,650 86,700	86,700 86,750	3,395 3,398	2,014 2,017
77,750	77,800	2,828	1,567	80,750	80,800	3,019	1,688	83,750	83,800	3,210	1,854	86,750	86,800	3,401	2,019
77,800	77,850	2,831	1,569	80,800	80,850	3,022	1,691	83,800	83,850	3,213	1,856	86,800	86,850	3,405	2,022
77,850 77,900	77,900 77,950	2,834 2,838	1,571 1,572	80,850 80,900	80,900 80,950	3,025 3,029	1,693 1,696	83,850 83,900	83,900 83,950	3,217 3,220	1,859 1,862	86,850 86,900	86,900 86,950	3,408 3,411	2,025 2,028
77,950	78,000	2,841	1,574	80,950	81,000	3,032	1,699	83,950	84,000	3,223	1,865	86,950	87,000	3,414	2,030
79 000	78,000 78,050	2 0 4 4	1 570	94.000	81,000	3 0.25	1 700	84,000	84,000 84,050	3 226	1 067	97.000	87,000 87,050	2 1 1 7	2.022
78,000 78,050	78,100	2,844 2,847	1,576 1,578	81,000 81,050	81,050 81,100	3,035 3,038	1,702 1,704	84,050	84,050 84,100	3,226 3,229	1,867 1,870	87,000 87,050	87,100	3,417 3,420	2,033 2,036
78,100 78,150	78,150 78,200	2,850 2,853	1,579 1,581	81,100 81,150	81,150 81,200	3,041 3,045	1,707 1,710	84,100 84,150	84,150 84,200	3,233 3,236	1,873 1,876	87,100 87,150	87,150 87,200	3,424 3,427	2,039 2,041
78,200	78,250	2,857	1,583	81,200	81,250	3,048	1,713	84,200	84,250	3,239	1,878	87,200	87,250	3,430	2,041
78,250	78,300	2,860	1,585	81,250	81,300	3,051	1,715	84,250	84,300	3,242	1,881	87,250	87,300	3,433	2,047
78,300 78,350	78,350 78,400	2,863 2,866	1,586 1,588	81,300 81,350	81,350 81,400	3,054 3,057	1,718 1,721	84,300 84,350	84,350 84,400	3,245 3,248	1,884 1,887	87,300 87,350	87,350 87,400	3,436 3,440	2,050 2,052
78,400	78,450	2,869	1,590	81,400	81,450	3,061	1,724	84,400	84,450	3,252	1,889	87,400	87,450	3,443	2,055
78,450	78,500	2,873	1,592	81,450	81,500	3,064	1,726	84,450	84,500	3,255	1,892	87,450	87,500	3,446	2,058
78,500 78,550	78,550 78,600	2,876 2,879	1,593 1,595	81,500 81,550	81,550 81,600	3,067 3,070	1,729 1,732	84,500 84,550	84,550 84,600	3,258 3,261	1,895 1,898	87,500 87,550	87,550 87,600	3,449 3,452	2,061 2,064
78,600	78,650	2,882	1,597	81,600	81,650	3,073	1,735	84,600	84,650	3,264	1,901	87,600	87,650	3,455	2,066
78,650	78,700	2,885	1,599	81,650	81,700	3,076	1,738	84,650	84,700	3,268	1,903	87,650	87,700	3,459	2,069
78,700 78,750	78,750 78,800	2,889 2,892	1,600 1,602	81,700 81,750	81,750 81,800	3,080 3,083	1,740 1,743	84,700 84,750	84,750 84,800	3,271 3,274	1,906 1,909	87,700 87,750	87,750 87,800	3,462 3,465	2,072 2,075
78,800	78,850	2,895	1,604	81,800	81,850	3,086	1,746	84,800	84,850	3,277	1,912	87,800	87,850	3,468	2,077
78,850 78,900	78,900 78,950	2,898 2,901	1,606 1,607	81,850 81,900	81,900 81,950	3,089 3,092	1,749 1,751	84,850 84,900	84,900 84 950	3,280 3,283	1,914 1,917	87,850 87,900	87,900 87,950	3,471 3,475	2,080 2,083
78,900	78,950 79,000	2,901 2,904	1,607	81,900	82,000	3,092	1,751	84,900 84,950	84,950 85,000	3,283	1,917	87,900	88,000	3,475	2,085
						•				•		-		•	•

42 —

2011 NE	W JERSE			·	(NR) - Co										
If Line 36 (New Jerse Income) Is -		And You Checker Status L	d Filing	If Line 36 (New Jerse Income) Is		And You Checked Status L	d Filing	If Line 36 (New Jerse Income) Is		And You Checke Status L	d Filing	If Line 36 (New Jersey Income) Is -	•	And You Checke Status L	d Filing
At	But	1 or 3	2, 4,	At	But	1 or 3	2, 4,	At	But	1 or 3	2, 4,	At	But	1 or 3	2, 4,
Least	Less		or 5	Least	Less		or 5	Least	Less		or 5	Least	Less		or 5
	Than	Your Ta	l v le—		Than	Your Ta	l v ls—		Than	Your Ta	  x  e		Than	Your Ta	l v ls—
	88,000	four la	x is—		91,000	Tour la	x is—		94,000	Tour la	x is—		97,000	four la	ix is—
88,000	88,050	3,481	2,088	91,000	91,000	3,672	2,254	94,000	94,000	3,863	2,420	97,000	97,000	4,054	2,586
88,050	88,100	3,484	2,000	91,050	91,100	3,675	2,257	94,050	94,100	3,866	2,423	97,050	97,100	4,057	2,588
88,100	88,150	3,487	2,094	91,100	91,150	3,678	2,260	94,100	94,150	3,870	2,425	97,100	97,150	4,061	2,591
88,150	88,200	3,490	2,097	91,150	91,200	3,682	2,262	94,150	94,200	3,873	2,428	97,150	97,200	4,064	2,594
88,200 88,250	88,250 88,300	3,494 3,497	2,099 2,102	91,200 91,250	91,250 91,300	3,685 3,688	2,265 2,268	94,200 94,250	94,250 94,300	3,876 3,879	2,431 2,434	97,200 97,250	97,250 97,300	4,067 4,070	2,597 2,599
88,300	88,350	3,500	2,102	91,300	91,350	3,691	2,200	94,300	94,350	3,882	2,434	97,300	97,350	4,073	2,602
88,350	88,400	3,503	2,108	91,350	91,400	3,694	2,273	94,350	94,400	3,885	2,439	97,350	97,400	4,077	2,605
88,400	88,450	3,506	2,110	91,400	91,450	3,698	2,276	94,400	94,450	3,889	2,442	97,400	97,450	4,080	2,608
88,450 88,500	88,500	3,510	2,113	91,450 91,500	91,500	3,701 3,704	2,279 2,282	94,450 94,500	94,500	3,892 3,895	2,445 2,448	97,450 97,500	97,500 97,550	4,083 4,086	2,610 2,613
88,550 88,550	88,550 88,600	3,513 3,516	2,116 2,119	91,550	91,550 91,600	3,704	2,282	94,500 94,550	94,550 94,600	3,895	2,448	97,550	97,550 97,600	4,080	2,615
88,600	88,650	3,519	2,122	91,600	91,650	3,710	2,287	94,600	94,650	3,901	2,453	97,600	97,650	4,092	2,619
88,650	88,700	3,522	2,124	91,650	91,700	3,713	2,290	94,650	94,700	3,905	2,456	97,650	97,700	4,096	2,622
88,700 88,750	88,750 88,800	3,526 3,529	2,127 2,130	91,700 91,750	91,750 91,800	3,717 3,720	2,293 2,296	94,700 94,750	94,750 94,800	3,908 3,911	2,459 2,461	97,700 97,750	97,750 97,800	4,099 4,102	2,624 2,627
88,800	88,800 88,850	3,529	2,130	91,750	91,800 91,850	3,720	2,290	94,750 94,800	94,800 94,850	3,911	2,461	97,750	97,800 97,850	4,102	2,630
88,850	88,900	3,532	2,135	91,850	91,850	3,725	2,298	94,800	94,850 94,900	3,914	2,404	97,850	97,850 97,900	4,105	2,630
88,900	88,950	3,538	2,138	91,900	91,950	3,729	2,304	94,900	94,950	3,920	2,470	97,900	97,950	4,112	2,635
88,950	89,000	3,541	2,141	91,950	92,000	3,733	2,307	94,950	95,000	3,924	2,472	97,950	98,000	4,115	2,638
89,000	89,000 89,050	3,545	2,144	92,000	92,000 92,050	3,736	2,309	95,000	95,000 95,050	3,927	2,475	98,000	98,000 98,050	4,118	2,641
89,050	89,100	3,548	2,144	92,050	92,100	3,739	2,303	95,050	95,100	3,930	2,478	98,050	98,100	4,121	2,644
89,100	89,150	3,551	2,149	92,100	92,150	3,742	2,315	95,100	95,150	3,933	2,481	98,100	98,150	4,124	2,646
89,150	89,200	3,554	2,152	92,150	92,200	3,745	2,318	95,150	95,200	3,936	2,483	98,150	98,200	4,127	2,649
89,200 89,250	89,250 89,300	3,557 3,561	2,155 2,157	92,200 92,250	92,250 92,300	3,748 3,752	2,320 2,323	95,200 95,250	95,250 95,300	3,940 3,943	2,486 2,489	98,200 98,250	98,250 98,300	4,131 4,134	2,652 2,655
89,300	89,350	3,564	2,160	92,300	92,350	3,755	2,326	95,300	95,350	3,946	2,492	98,300	98,350	4,137	2,657
89,350	89,400	3,567	2,163	92,350	92,400	3,758	2,329	95,350	95,400	3,949	2,494	98,350	98,400	4,140	2,660
89,400	89,450	3,570	2,166	92,400	92,450	3,761	2,331	95,400	95,450	3,952	2,497	98,400	98,450	4,143	2,663
89,450 89,500	89,500 89,550	3,573 3,576	2,168	92,450 92,500	92,500 92,550	3,764 3,768	2,334 2,337	95,450 95,500	95,500 95,550	3,956 3,959	2,500 2,503	98,450 98,500	98,500 98,550	4,147 4,150	2,666 2,669
89,550	89,600	3,580	2,174	92,550	92,600	3,771	2,340	95,550	95,600	3,962	2,506	98,550	98,600	4,153	2,671
89,600	89,650	3,583	2,177	92,600	92,650	3,774	2,343	95,600	95,650	3,965	2,508	98,600	98,650	4,156	2,674
89,650	89,700	3,586	2,180	92,650	92,700	3,777	2,345 2,348	95,650	95,700 95 750	3,968	2,511	98,650	98,700	4,159	2,677
89,700 89,750	89,750 89,800	3,589 3,592	2,182 2,185	92,700 92,750	92,750 92,800	3,780 3,784	2,340	95,700 95,750	95,750 95,800	3,971 3,975	2,514 2,517	98,700 98,750	98,750 98,800	4,163 4,166	2,680 2,682
89,800	89,850	3,596	2,188	92,800	92,850	3,787	2,354	95,800	95.850	3,978	2,519	98,800	98,850	4,169	2,685
89,850	89,900	3,599	2,191	92,850	92,900	3,790	2,356	95,850	95,900	3,981	2,522	98,850	98,900	4,172	2,688
89,900 89,950	89,950 90,000	3,602 3,605	2,193 2,196	92,900 92,950	92,950 93,000	3,793 3,796	2,359 2,362	95,900 95,950	95,950 96,000	3,984 3,987	2,525 2,528	98,900 98,950	98,950 99,000	4,175 4,178	2,691 2,693
	90,000	3,000		,	93.000	1 3,100			96,000	1 0,007			99,000	1 ,,,,,,	,000
90,000	90,050	3,608	2,199	93,000	93,050	3,799	2,365	96,000	96,050	3,991	2,530	99,000	99,050	4,182	2,696
90,050	90,100	3,612	2,202	93,050	93,100	3,803	2,367	96,050	96,100	3,994	2,533	99,050	99,100	4,185	2,699
90,100 90,150	90,150 90,200	3,615 3,618	2,204 2,207	93,100 93,150	93,150 93,200	3,806 3,809	2,370 2,373	96,100 96,150	96,150 96,200	3,997 4,000	2,536 2,539	99,100 99,150	99,150 99,200	4,188 4,191	2,702 2,704
90,200	90,250	3,621	2,210	93,200	93,250	3,812	2,376	96,200	96,250	4,003	2,541	99,200	99,250	4,194	2,707
90,250	90,300	3,624	2,213	93,250	93,300	3,815	2,378	96,250	96,300	4,006	2,544	99,250	99,300	4,198	2,710
90,300 90,350	90,350 90,400	3,627	2,215	93,300 93,350	93,350 93,400	3,819	2,381	96,300 96,350	96,350 96,400	4,010	2,547	99,300 99.350	99,350 99.400	4,201	2,713
90,350	90,400	3,631	2,218	93,350	93,400	3,822	2,384	96,350	96,400	4,013	2,550	99,350	99,400	4,204	2,715
90,400 90,450	90,450 90,500	3,634 3,637	2,221 2,224	93,400 93,450	93,450 93,500	3,825 3,828	2,387 2,389	96,400 96,450	96,450 96,500	4,016 4,019	2,552 2,555	99,400 99,450	99,450 99,500	4,207 4,210	2,718 2,721
90,500	90,550	3,640	2,227	93,500	93,550	3,831	2,392	96,500	96,550	4,022	2,558	99,500	99,550	4,213	2,724
90,550	90,600	3,643	2,229	93,550	93,600	3,834	2,395	96,550	96,600	4,026	2,561	99,550	99,600	4,217	2,727
90,600	90,650	3,647	2,232	93,600	93,650	3,838	2,398	96,600	96,650	4,029	2,564	99,600	99,650	4,220	2,729
90,650 90,700	90,700 90,750	3,650 3,653	2,235 2,238	93,650 93,700	93,700 93,750	3,841 3,844	2,401 2,403	96,650 96,700	96,700 96,750	4,032 4,035	2,566 2,569	99,650 99,700	99,700 99,750	4,223 4,226	2,732 2,735
90,750	90,800	3,656	2,240	93,750	93,800	3,847	2,400	96,750	96,800	4,038	2,572	99,750	99,800	4,229	2,738
90,800	90,850	3,659	2,243	93,800	93,850	3,850	2,409	96,800	96,850	4,042	2,575	99,800	99,850	4,233	2,740
90,850	90,900	3,662	2,246	93,850	93,900	3,854	2,412	96,850	96,900	4,045	2,577	99,850	99,900	4,236	2,743
90,900 90,950	90,950 91,000	3,666 3,669	2,249 2,251	93,900 93,950	93,950 94,000	3,857 3,860	2,414 2,417	96,900 96,950	96,950 97,000	4,048 4,051	2,580 2,583	99,900 99,950	99,950 100,000	4,239 4,242	2,746 2,749
	01,000	3,003	2,201		0-7,000	0,000	<u> </u>	00,000	01,000	1,001	2,000	33,330	,	1,272	

FILI	NG STATU	US:	Single Married/CU	partner, fili	ng separate return		Table	A
				STEP 1	STEP 2		STEP 3	
lf Ta	xable Inco	me (	Line 36) is:	Enter Line 36	Multiply Line 36 by:		Subtract	Your Tax
	Over		But not over					
\$	0	\$	20,000		× .014 =	_	\$ 0 =	
\$	20,000	\$	35,000		× .0175 =		\$ 70.00 =	
\$	35,000	\$	40,000		× .035 =		\$ 682.50 =	
\$	40,000	\$	75,000		× .05525 =		\$ 1,492.50 =	
\$	75,000	\$	500,000		× .0637 =		\$ 2,126.25 =	
ሰ	500 000	ar	d over		× .0897 =		\$15,126.25 =	
\$ FILI	500,000 NG STATI		Married/CU Head of hou	isehold	ng joint return		Table	B
	,		Married/CU Head of hou	usehold widow(er)/su	ng joint return arviving CU partner		Table	В
	,		Married/CU Head of hou	usehold widow(er)/su STEP 1	ng joint return arviving CU partner STEP 2			B
FILI	NG STATI	US:	Married/CU Head of hou	usehold widow(er)/su	ng joint return arviving CU partner		Table	B Your Tax
FILI	NG STATI	US: me (	Married/CU Head of hou Qualifying v	usehold widow(er)/su STEP 1 Enter	ng joint return arviving CU partner STEP 2 Multiply		Table STEP 3	
FILI	NG STATI	US: me (	Married/CU Head of hou Qualifying v Line 36) is:	usehold widow(er)/su STEP 1 Enter	ng joint return arviving CU partner STEP 2 Multiply		Table STEP 3	Your Tax
FILI If Ta	NG STATI xable Inco Over	US: me (	Married/CU Head of hou Qualifying v Line 36) is: But not over	usehold widow(er)/su STEP 1 Enter	ng joint return arviving CU partner STEP 2 Multiply Line 36 by:		TableSTEP 3Subtract	Your Tax
FILI If Ta \$	NG STATI xable Inco Over 0	US: me ( 1 \$	Married/CU Head of hou Qualifying v Line 36) is: But not over 20,000	usehold widow(er)/su STEP 1 Enter	ng joint return arviving CU partner STEP 2 Multiply Line 36 by: × .014 =		TableSTEP 3Subtract\$ 0 =	Your Tax
FILI If Ta \$ \$	NG STATI xable Inco Over 0 20,000	US: me ( 1 \$ \$	Married/CU Head of hou Qualifying v Line 36) is: But not over 20,000 50,000	usehold widow(er)/su STEP 1 Enter	ng joint return arviving CU partner <b>STEP 2</b> <b>Multiply</b> <b>Line 36 by:</b> $\times .014 =$ $\times .0175 =$ $\times .0245 =$		Table         STEP 3         Subtract         \$ 0 =         \$ 70.00 =	Your Tax
FILI If Ta \$ \$ \$	<b>xable Inco</b> <b>Over</b> 0 20,000 50,000	US: me ( 1 \$ \$ \$	Married/CU Head of hou Qualifying v Line 36) is: But not over 20,000 50,000 70,000	sehold widow(er)/su STEP 1 Enter Line 36	ng joint return arviving CU partner <b>STEP 2</b> <b>Multiply</b> <b>Line 36 by:</b> $\times .014 =$ $\times .0175 =$ $\times .0245 =$		STEP 3         Subtract         \$ 0 =         \$ 70.00 =         \$ 420.00 =	Your Tax
FILI If Ta \$ \$ \$ \$	NG STATU xable Inco Over 0 20,000 50,000 70,000	US: me ( 1 \$ \$ \$ \$	Married/CU Head of hou Qualifying v Line 36) is: But not over 20,000 50,000 70,000 80,000	sehold widow(er)/su STEP 1 Enter Line 36	ng joint return arviving CU partner <b>STEP 2</b> <b>Multiply</b> Line 36 by: $\times .014 =$ $\times .0175 =$ $\times .0245 =$ $\times .035 =$		STEP 3         Subtract         \$ 0 =         \$ 70.00 =         \$ 420.00 =         \$ 1,154.50 =	Your Tax

# 2011 New Jersey Tax Rate Schedules



### 2011 Form NJ-1040NR Index

#### Α

Accounting Method 13 Address Label 14 Age, Exemption for 15 Alimony 16, 25, 29 Allocation-Business Income **34** Salary/Wages 34 Amended Returns 12 Amount You Owe 31 Annuities 21 Archer MSAs 17, 28 Assembling Your Return 34 Awards, Prizes 16, 25 в Basis 32 Beneficiaries 12, 25 Blindness. Exemption for 15 Breast Cancer Research Fund 1, 31 Business Income 16, 20 С Cafeteria Plans 17 Capital Gains and Losses 21, 32 Capital Gains Distributions 20, 33 Cat and Dog Spay/Neuter Fund 4, 31 Child Support 17, 25, 29 Children's Trust Fund 1, 31 Civil Unions 14 Collection Fees 13 Common Mistakes 7 Community Food Pantry Fund 4, 31 Commuter Transportation Benefits 17 Credit From 2010 Return 30 D Deceased Taxpayers 12, 25 Dependents 15 Disability-Exemption for 15 Income 17, 21 Disability Insurance Contributions, Excess Withheld 30 Dividends 16, 20 Domestic Partnership 15 Domicile 6 Drug Abuse Education Fund 2, 31 Е Early Retirement Benefits 21 Employee Business Expenses 18 Enclosures With NJ-1040NR 34 Endangered Wildlife Fund 1, 31 Estates and Trusts 12, 25 Estimated Tax 12, 30 Exemptions 15 Extension of Time to File 9 F Family Leave Insurance Benefits 17 Family Leave Insurance Contributions, Excess Withheld 30 Federal/State Tax Agreement 14

Filing Requirements 5

Filing Status 6, 14

Fiscal Year 9

401(K) Plans 22 Fraudulent Return 14 G Gains and Losses 21. 32 Gambling Winnings 16, 21 General Rule Method 22 Gubernatorial Elections Fund Check-Off 16 н Health Enterprise Zone Deduction 29 Home, Sale of **32** How to Pay 10 Т Income— Defined 16 Exclusions 26, 32 Exempt 17 In Respect of Decedent 12, 25 New Jersey Source 16 Percentage 29 Installment Sales 32 Interest Income 16, 17, 19 Interest on Tax Due 13 IRA— Contributions 23, 28 Roth 24 Withdrawals 21, 22, 23 Κ Keogh Plan 21, 28 Korean Veterans' Memorial Fund 2, 31 L Literacy Volunteers of America - New Jersey Fund **3**, **31** Lottery Winnings 16, 17, 21 Lump-Sum Distributions 23 Lung Cancer Research Fund 4, 31 Μ Meals and Lodging 18 Medical Expenses 28 Military Personnel (and Spouses) 8 Pensions, Military 17, 21 Moving Expenses 18 Mutual Funds, Reporting Dividends From 20 Ν New Jersev Veterans Haven Support Fund 4, 31 NJ-AIDS Services Fund 3. 31 Nonresident, Defined 5 Ο Other Retirement Income Exclusion 26 Organ and Tissue Donor Awareness Education Fund 2, 31 Overpayment 11, 31 Ρ Part-Year Residents/Nonresidents 5, 7 Partners and Partnerships-Income 12 Pension Income (NJK-1) 21 Share of Income 24 Tax Paid on Your Behalf 30 Penalties-Early Withdrawal of Savings 19

On Tax Due 13

Underpayment of Estimated Tax 12, 29

Pennsylvania Residents 6 Pension Exclusion 26 Pensions 16, 17, 21 Postmark Date 9 Privacy Act Notification 13 Prizes, Awards 16, 25 Prostate Cancer Research Fund 3, 31 Q Qualified Conservation Contributions 29 **Oualified Investment Fund 19** R Record Keeping 13 Refunds 11. 32 Rental Income 16, 21, 33 Residence Furnished by Employer 18, 25 Residency Period 14 Resident, Defined 5 Rollovers 23, 24 Roth IRAs 24 Rounding Off to Whole Dollars 13 Royalties 16, 21, 33 S Corporations 24 Sale of Home 32 Scholarships and Fellowships 16, 25 Self-Employed Health Insurance Deduction 28 Sheltered Workshop Tax Credit 29 Sick Pay 17, 18 Signatures 13 Social Security Number 14, 30 Social Security Benefits-Exclusion for Persons Not Receiving 26 Taxability of 17 Statutory Employees 18 Students-Dependents Attending Colleges 15 Filing Requirements 5 т Tax— Preparers 13 Rate Schedules 44 Table 35 Withheld 30 Tax Assistance Outside Back Cover Taxpayers' Bill of Rights 6 Three-Year Rule Method 22 Trusts and Estates 12, 25 U UI/WF/SWF, Excess Withheld 30 **Unemployment Compensation 17** U.S.S. NJ Educational Museum Fund 2, 31 Vietnam Veterans' Memorial Fund 1, 31 Wage and Tax Statement (W-2) 18 Wages 17 When to File 9 Where to Send Your Return 11 Which Form to Use 5 Who Must File 5 World Trade Center Scholarship Fund 3, 31