Before You Begin...

Earned Income Tax Credit

For tax year 2008, the New Jersey Earned Income Credit has increased. Individuals eligible to receive a benefit under the Federal earned income tax credit program are eligible to receive the New Jersey earned income tax credit in the amount equal to 22.5% of the Federal benefit.

Homestead Rebate Program

The Homestead Rebate Program provides rebates for New Jersey homeowners and tenants who meet the eligibility requirements. How you apply for the rebate is determined by whether you were a homeowner or a tenant on October 1, 2008. Homeowners and tenants file different applications.

Tenants use the application in this booklet, Form TR-1040, to apply for the tenant rebate. Filing instructions, including the eligibility requirements, begin on page 46.

Homeowners do not use the application in this booklet. Applications for the homeowner rebate are expected to be mailed at the end of April, and homeowners will apply either online or by phone. For information about the homeowner rebate, visit the Division's Web site at www.state.nj.us/treasury/taxation/ or call 1-888-238-1233.

Information about the Homestead Rebate Program, as well as other New Jersey property tax relief programs, is subject to change.

New for 2008

Look for the "New for 2008" symbol throughout the instruction booklet. It highlights the changes for this tax year.

Consider Filing Electronically

If you normally compute your taxes the old fashioned pen-and-paper way, why not consider taking advantage of one of the State's electronic filing options this year? Taxpayers who file electronically receive their refunds quicker than those who file paper returns. Plus, you can request that your refund check be deposited directly into your bank account so you'll have access to your money that much faster! Owe us money? You can pay what you owe by electronic check (e-check) or by credit card. Electronic filing is fast. It's secure. It's easy. Best of all, it saves you time, money, and headaches! Check the chart on the next page to see if you qualify to use NJ FastFile and which filing option will work best for you.



It's Fast, Secure & PAPER-FREE!

In most cases, if you were a full-year New Jersey resident in 2008, there's an NJ FastFile option for you. If you were an eligible tenant, you can file your tenant homestead rebate application using NJ FastFile, too. You'll get your refund faster when you file electronically, and you can choose direct deposit for either your refund or tenant rebate check, or both.

Check the chart below to see which NJ FastFile option is best for you, then visit www.njfastfile.com or call 1-800-323-4400.

NJ WebFile NJ E-File

How To File	Visit www.njfastfile.com and link to our secure Web site to prepare your return. Nothing to buy and no filing fees.	Use tax software you purchase or have a tax preparer file your return. (You may file <i>both</i> Federal and State income tax returns.)
Filing Status	Any filing status	Any filing status
Personal Exemptions/ Dependents	Self Yes Spouse/civil union partner Yes Domestic Partner Yes Age 65 or Older Yes Blind or Disabled Yes Dependent Children Yes Other Dependents Yes Dependents Attending Colleges Yes	Self Yes Spouse/civil union partner Yes Domestic Partner Yes Age 65 or Older Yes Blind or Disabled Yes Dependent Children Yes Other Dependents Yes Dependents Attending Colleges Yes
Income Sources	Limited to: Wages; interest; dividends; net gains or income from disposition of property; capital gains distributions; pensions and annuities; IRA withdrawals; gambling winnings; rents, royalties, patents, and copyrights; other income Note: Number of transactions in each category also limited.	All sources of income
Income Amount	No limit on amount of income	No limit on amount of income
Deductions	All deductions you are eligible for	All deductions you are eligible for
Credits	All credits you are eligible to claim (including credit for taxes paid to other jurisdictions)	All credits you are eligible to claim (including credit for taxes paid to other jurisdictions)
Payments	All payment types including withholdings, estimated tax payments, credit from last year's return, payment made with extension application	All payment types including withholdings, estimated tax payments, credit from last year's return, payment made with extension application
Homestead Rebate	All eligible tenants	All eligible tenants

Line 57 - New Jersey — Endangered Wildlife Fund

Help keep NJ's wildlife in our future! Over 70 endangered and threatened species struggle for survival in NJ, the most densely populated state in the nation — and each day brings them closer to extinction. Your donation goes directly to conservation, research, restoration, and education — real dollars that help the Endangered & Nongame Species Program protect imperiled animals such as the bald eagle, bobcat, and bog turtle, plus over 400 other nongame species in NJ. Your contribution will also provide critical matching funds for federal grants, so this year please "Check Off for Wildlife." Thank you!



For more information about New Jersey's endangered and threatened wildlife, please visit **www.NJFishandWildlife.com/ensphome.htm** or join the mailing list for *Explorations*, the electronic newsletter of our partner organization, the Conserve Wildlife Foundation of NJ. Contact info@conservewildlifenj.org

Line 58 - New Jersey — Children's Trust Fund... "A Person Who Cares Can Prevent Child Abuse"

Every year thousands of children in New Jersey are neglected and abused. We rely on <u>your</u> support to ensure that community-based programs throughout New Jersey have the resources to prevent these tragedies and strengthen families. 100% of your contribution goes directly to support child abuse prevention programs such as:

- parenting education and support groups
- home visitation for parents of newborns
- respite care for children with special needs and their families

You can help children in New Jersey have a safe and healthy childhood.

For more information and/or a copy of the Children's Trust Fund's booklet of current programs please contact: NJ Children's Trust Fund, PO Box 717, Trenton, NJ 08625-0717 Phone: 609-633-3992 Web: www.njchildrenstrustfund.org



Line 59 - New Jersey — Vietnam Veterans' Memorial Fund

"To Remember, To Heal, To Honor"

Your support honors 1,562 New Jerseyans whose names are engraved on the Memorial and helps us teach future generations about this unique time in our nation's history at the Vietnam Era Educational Center.

For more information, write: New Jersey Vietnam Veterans' Memorial, PO Box 648, Holmdel, NJ 07733 or call: 732-335-0033. Visit us on the Web at www.njvvmf.org.



Line 60 - New Jersey — Breast Cancer Research Fund

YOUR STATE TAX REFUND TODAY HELPS OUR DAUGHTERS TOMORROW

Join the fight against breast cancer and help New Jersey based researchers find a cure now so our daughters won't have to fight this disease in the future. 100% of your donation supports research relating to the prevention, screening, treatment, and cure of breast cancer. For further information, visit: The New Jersey Commission on Cancer Research (www.njccr.com)



Line 61 - New Jersey — U.S.S. New Jersey Educational Museum Fund

Mission: Support the Battleship New Jersey

Help the continued restoration and preservation of our nation's most decorated battleship — the Battleship New Jersey Museum and Memorial along the Camden Waterfront. Your contribution goes directly to restoring this historic vessel and expanding her educational programs for all residents of our state to enjoy and learn.

For more information, visit www.battleshipnewjersey.org or call 1-866-877-6262.

Tours available daily or spend a night aboard the Battleship.



Contributions - continued

Line 62 - New Jersey — Other Designated Contribution

01 - Drug Abuse Education Fund - THE EPIDEMIC OF DRUG ABUSE NEEDS

YOUR HELP! Your contribution helps New Jersey children receive valuable education from highly trained uniformed law enforcement officers throughout the State in providing drug abuse education programs. Research has shown that the more resistance education children receive, the more likely they will be drug free. The monies raised will help maintain K-6 curricula and increase program activity to Middle School and High School students as well as parents.

For more information contact **D.A.R.E. New Jersey** at 292 Prospect Plains Rd., Cranbury, NJ 08512 or call 1-800 DARENJ1. Web address: www.darenj.com



Line 62 - New Jersey — Other Designated Contribution 02 - Korean Veterans' Memorial Fund

"To Honor, To Educate, To Recognize, To Commemorate"

Your support to the Korean War Memorial in Atlantic City honors all the New Jerseyans who served and especially the more than 889 soldiers who died during the *Forgotten War*. We need to inform future generations of the past so that no one ever forgets these men and women. Your contribution will be used to maintain this place of honor.



For more information, write: Korean War Memorial, c/o Dept. of Military and Veterans Affairs, PO Box 340, Eggert Crossing Road, Trenton, NJ 08625-0340. Phone: 609-530-7049. http://www.nj.gov/military/korea/

Line 62 - New Jersey — Other Designated Contribution 03 - Organ and Tissue Donor Awareness Education Fund

Today in New Jersey there are 4,400 people waiting for a life-saving organ transplant. Nearly 5,000 Americans die each year while waiting for a transplant, that's 18 people each day. By saying yes to organ and tissue donation when you apply for or renew your driver's license, you have the power to save lives. Help us raise awareness of the drastic need for organ and tissue donors. Begin today by checking off Line 62 to help fund organ and tissue donor education awareness in New Jersey.




For more information, call 1-800-SHARE-NJ or visit www.sharenj.org

Line 62 - New Jersey — Other Designated Contribution 04 - NJ-AIDS Services Fund

New Jersey currently ranks fifth in the country in total cases of HIV infection with an estimated 60,000 people living with HIV/AIDS. Your donation will be used for prevention, education, treatment and research.

For more information write to: New Jersey AIDS Services Fund, c/o Positive Connection, PO Box 1502, Bloomfield, New Jersey 07003, call: 973-485-6596, or visit us online: www.positiveconnection.info



Line 62 - New Jersey — Other Designated Contribution 05 - Literacy Volunteers of America – New Jersey Fund

"Literacy is the key to personal freedom."

Since 1979 Literacy Volunteers of New Jersey has been committed to increasing adult literacy in New Jersey. We are the state-level organization that provides training and technical support to a network of community-based literacy programs throughout New Jersey. These local programs focus



on recruiting, training, and matching volunteers with adults who need help learning to read and write or to understand and speak English. A corps of 2,500 volunteers provide free one-on-one instruction to more than 3,000 students each year. Your donation will enable LV-NJ to expand its services so that more adults can acquire the literacy skills needed to reach their full potential as individuals, parents, workers, and citizens. For more information call Literacy Volunteers of New Jersey at 1-800-848-0048 or visit our website at www.lvnj.org.

Contributions - continued

Line 62 - New Jersey — Other Designated Contribution 06 - New Jersey Prostate Cancer Research Fund DONATE FOR DAD

Over the past several years, New Jersey has had the dubious distinction of consistently ranking in the top ten states in the nation for prostate cancer incidence and mortality. So join our fight against prostate cancer and help New Jersey cancer researchers find a cure. 100% of your donation supports approved prostate cancer research relating to the prevention, screening, treatment, and cure of prostate cancer. For further information, visit: The New Jersey Commission on Cancer Research (www.njccr.com)



Line 62 - New Jersey — Other Designated Contribution 07 - World Trade Center Scholarship Fund

Contributions to The New Jersey World Trade Center Scholarship will aid the dependent children and surviving spouses of New Jersey residents who were killed in, or died as a result of, the terrorist attacks against the United States on September 11, 2001. Having lost the financial resources of a parent or spouse, survivors are deemed to have financial need. This scholarship is intended to defray a portion of their higher education expenses. To qualify, students must attend an eligible institution on a full-time basis.



For more information call 1-800-792-8670 or visit www.hesaa.org.

Line 62 - New Jersey — Other Designated Contribution 08 - New Jersey Veterans Haven Support Fund

New Jersey has among its homeless population an estimated 5,000 to 6,000 veterans of the United States Armed Forces. Our nation and our State, grateful for its hard-won freedom and democracy, owes a special debt to veterans. The military teaches us to retrieve our wounded and bring them home. Our program aims to meet this challenge on the streets, in the shelters and at the front line of human existence where our brothers and sisters find themselves in their time of greatest need. Veterans Haven is a drug and alcohol free program and residents must abide by this zero tolerance rule. We can house up to fifty-five veterans for a two-year period. During this time we provide them with various services that will assist them in returning to society as productive individuals once again. For more information visit www.state.nj.us/military/vetshaven/index.html.



2008 Form NJ-1040

AVOIDING COMMON MISTAKES

Check the following items to avoid delays in processing returns and refunds.

- ✓ Use the correct form. Form NJ-1040 should be used by part-year residents as well as full-year residents. Use only a 2008 return for the 2008 tax year.
- ✓ **Read the instruction booklet** before completing the return.
- ✓ Use only blue or black ink when completing forms.
- ✓ Enter all numbers within the boxes. Do not use dollar signs or dashes.
- ✓ You may not report a loss on Form NJ-1040. Make no entry on lines where the amount to be reported is zero or less, except for Line 44, Use Tax Due. If no use tax is owed, enter "0.00" on Line 44.
- ✓ Make no entry on unused lines.
- ✓ When rounding, enter zeros after the decimal point for cents.
- ✓ Check name, address, social security number, and county/municipality code for accuracy.
- ✓ Enter last name first when writing information on the tax return. This requirement differs from the Federal return.

- ✓ **Fill in only one oval** for your filing status.
- ✓ Use "State wages" figure(s) from your W-2(s), NOT Federal wages figure(s). If you received wages from sources outside New Jersey, this figure may need to be adjusted to reflect New Jersey tax law.
- ✓ **Locate the correct column** for your filing status in the Tax Table when calculating your New Jersey tax liability on Line 38.
- ✓ **Request a refund** by completing Line 64.
- ✓ Check your math.
- ✓ **Sign and date your return.** Both spouses/civil union partners must sign a joint return.
- Keep a copy of your return and all supporting documents or schedules.
- ✓ Changes or mistakes to your original return may be corrected by filing an amended return. See page 14.

FILING INFORMATION

- Your filing status and gross income determine whether you have to file a tax return.
- Age is not a factor in determining whether a person must file. Even minors (including students) and senior citizens must file if they meet the income filing requirements.
- *Gross income* means taxable income after exclusions but before personal exemptions are subtracted. It does not include nontaxable benefits. See page 19 to find out which types of income are not taxable.
- Members of the Armed Forces see page 10 for additional information.

Use the following chart to determine whether you must file a tax return. This chart is a guide only and may not cover every situation. If you need assistance, contact the Division's Customer Service Center (609-292-6400).

Who Must File [†] You must file a New Jersey income tax return if— Your residency status is:	your filing status is:	and your gross income from everywhere was more than:
Full-Year Resident — File Form NJ-1040 (Resident Return) as a full-year resident if: New Jersey was your domicile (permanent legal residence) for the entire year;	Single Married/CU partner, filing separate return	\$10,000 (from all sources)
• New Jersey was not your domicile, but you maintained a permanent* home in New Jersey for the entire year and you spent more than 183 days in New Jersey. (If you are a member of the Armed Forces stationed here and New Jersey is not your domicile, you are not a resident under this definition.)	Married/CU couple, filing joint return Head of household Qualifying widow(er)/ surviving CU partner	\$20,000 (from all sources)
Part-Year Resident — File Form NJ-1040 (Resident Return) as a part-year resident if: You met the definition of resident for only part of the year.	Single Married/CU partner, filing separate return	\$10,000 from all sources (for the entire year)
Note: Both part-year resident (Form NJ-1040) and part-year nonresident (Form NJ-1040NR) returns may have to be filed when a part-year resident receives income from New Jersey sources during the period of nonresidence.	Married/CU couple, filing joint return Head of household Qualifying widow(er)/ surviving CU partner	\$20,000 from all sources (for the entire year)
Nonresident — File Form NJ-1040NR (Nonresident Return) as a nonresident if: New Jersey was not your domicile, and you spent 183 days or less here; or	Single Married/CU partner, filing separate return	\$10,000 (from all sources)
New Jersey was not your domicile, you spent more than 183 days here, but you did not maintain a <i>permanent*</i> home here. You may also be considered a nonresident for New Jersey income tax purposes if you were domiciled in New Jersey and you met all three of the following conditions for the entire year:	Married/CU couple, filing joint return Head of household Qualifying widow(er)/ surviving CU partner	\$20,000 (from all sources)
 You did not maintain a <i>permanent</i> home in New Jersey; and You did maintain a <i>permanent</i> home outside of New Jersey; and You did not spend more than 30 days in New Jersey. 		

^{*} A home (whether inside or outside of New Jersey) is not permanent if it is maintained only during a temporary or limited period for the accomplishment of a particular purpose. Likewise, a home used only for vacations is not a permanent home.

†You Also Need to File a Return if:

- ♦ You had New Jersey income tax withheld and are due a refund.
- ◆ You paid New Jersey estimated taxes for 2008 and are due a refund.
- You are eligible for a New Jersey earned income tax credit or other credit and are due a refund.

Other Filing Information

Domicile. A domicile is any place you regard as your permanent home—the place to which you intend to return after a period of absence (as on vacation abroad, business assignment, educational leave, etc.). A person has only one domicile, although he or she may have more than one place to live. Once established, your domicile continues until you move to a new location with the intent to establish your permanent home there and to abandon your New Jersey domicile. Moving to a new location, even for a long time, does not change your domicile if you intend to return to New Jersey.

A place of abode, whether inside or outside of New Jersey, is not permanent if it is maintained only during a temporary stay for the accomplishment of a particular purpose (e.g., temporary job assignment). If New Jersey is your domicile, you will be considered a resident for New Jersey tax purposes *unless* you meet all three conditions for nonresident status (see "Who Must File" on page 8). Likewise, if New Jersey is not your domicile, you will only be considered a New Jersey resident if you maintain a permanent home and spend more than 183 days here.

Guidelines for Part-Year Residents

Filing Requirements. Any person who became a resident of this State or moved out of this State during the year is subject to New Jersey income tax for that portion of the income received while a resident of New Jersey. Part-year residents must file a resident return and prorate all exemptions, deductions, and credits, as well as the pension and other retirement income exclusions, to reflect the period covered by the return. A person who receives income from a New Jersey source while a nonresident must file a New Jersey nonresident return.

If you were a New Jersey resident for only part of the taxable year, you are subject to the tax if your income for the entire year exceeds \$20,000 (\$10,000 if filing status is single or married/CU partner, filing separate return), even

though the income reported for your period of residence was below these thresholds. If the income received during the entire year was \$20,000 or less (\$10,000 if filing status is single or married/CU partner, filing separate return), you must enclose a copy of your Federal income tax return or a statement to that effect if you did not file a Federal return.

Note: If you derived any income from New Jersey sources during your period of nonresidence, it may also be necessary to file a New Jersey nonresident return. Any withholdings should be allocated between the resident and nonresident returns. For more information, see Form NJ-1040NR, New Jersey nonresident return and instructions.

Line 14 - Wages. You must determine from each W-2 you receive the portion of your "State wages, tips, etc." that you earned while you were a New Jersey resident. If your W-2 indicates only wages earned while you were a New Jersey resident, use the amount from the "State wages, tips, etc." box. If your employer did not separate your resident and non-resident wages on the W-2, you must prorate the "State wages, tips, etc." amount for the period of time you lived in New Jersey. Add the amounts reportable for the period of New Jersey residency and place the total on Line 14.

Do not include any W-2(s) where the total W-2 income was derived from out-of-State sources during your period of nonresidence.

Other Income. For interest, dividends, pensions, and other income, include on your return only those amounts received while a resident of New Jersey. Part-year resident partners and, in general, S corporation shareholders must prorate the entity's income based on the number of days in the entity's fiscal year that you were a resident divided by 365 (366 for leap years). Partners and shareholders should request Tax Topic Bulletin GIT-9P, *Income From Partnerships*, or GIT-9S, Income From S Corporations, for instructions on reporting distributive share of partnership income and net pro rata share of S corporation income.

Line 27a - Pension Exclusion. If you were a New Jersey resident for only part of the taxable year and had total income for the *entire year* of \$100,000 or less before subtracting any pension exclusion, you may qualify for a pension exclusion if you meet the other eligibility requirements. If you qualify, prorate the exclusion by the number of months you were a New Jersey resident. For this calculation 15 days or more is a month.

Line 27b - Other Retirement Income Exclusion. If you (and/or your spouse/civil union partner if filing jointly) were 62 years of age or older on the last day of the tax year, you may qualify to exclude other income on Line 27b. There are two parts to the total exclusion: Part I, the unclaimed portion of your prorated pension exclusion, and Part II, a special exclusion for taxpayers who are unable to receive Social Security or Railroad Retirement benefits. **Do not complete Worksheet D** on page 28 to calculate the total exclusion amount you are eligible to claim. Instead, calculate your total exclusion as follows:

Part I. Total the earned income (wages, net profits from business, partnership income, and S corporation income) you received for the *entire year*. If your earned income for the entire year was \$3,000 or less and you did not use your entire *prorated* pension exclusion at Line 27a, you may be able to use the unclaimed pension exclusion at Line 27b provided total income for the entire year before subtracting any pension exclusion was \$100,000 or less

Part II. If you are unable to receive Social Security or Railroad Retirement benefits, but would have been eligible for benefits had you fully participated in either program, you may also be eligible for an additional exclusion, whether or not you used all of your *prorated* pension exclusion on Line 27a.

For more information request Tax Topic Bulletin GIT-6, *Part-Year Residents*.

Line 29 - Total Exemption Amount. Your total exemptions must be prorated based upon the number of months you

Part-Year Residents - continued

were a New Jersey resident. For this calculation 15 days or more is a month.

Total Exemptions
$$\times \frac{\text{Mos. NJ Resident}}{12}$$
 = Line 29

See the instructions for Line 29 on page 29 to calculate the "total exemption amount" to be prorated.

Lines 30, 31, 32, and 33 - Deductions.

You may deduct medical expenses, qualified Archer medical savings account (MSA) contributions, health insurance costs of the self-employed, alimony and separate maintenance payments, and qualified conservation contributions based on the actual amounts paid for the period of time you lived in New Jersey. Use Worksheet E on page 29 to determine the medical expense deduction. In addition, eligible taxpayers may qualify for a prorated Health Enterprise Zone (HEZ) deduction.

Line 36c - Property Tax Deduction. You may also be eligible to claim a deduction for property taxes you paid, or rent constituting property taxes (18% of rent due and paid) during your period of residency. When you do the calculation to determine whether the deduction or credit is better for you, prorate the minimum tax benefit of \$50 (\$25 if filing status is

married/CU partner, filing separate return and you maintain the same residence as your spouse/civil union partner) based on the number of months you occupied your New Jersey residence. For this calculation 15 days or more is a month. Use this prorated figure instead of the \$50 figure (\$25 if filing status is married/CU partner, filing separate return and you maintain the same residence as your spouse/civil union partner) at Line 8, Schedule 1 or Line 5, Worksheet F.

Line 48 - Property Tax Credit. You must prorate the amount of any property tax credit on Line 48 based on the number of months you occupied your qualified New Jersey residence. For this calculation 15 days or more is a month.

Line 50 - New Jersey Earned Income Tax Credit. If you are eligible and filed for a Federal earned income credit, you also qualify for a New Jersey earned income tax credit. The amount of your credit must be prorated based upon the number of months you were a New Jersey resident. For this calculation 15 days or more is a month.

For more information, request Tax Topic Bulletin GIT-6, *Part-Year Residents*.

Guidelines for Military Personnel

Residents. A member of the Armed Forces whose home of record (domicile) is New Jersey when entering the service remains a resident of New Jersey for income tax purposes, and must file a resident return even if assigned to duty in another state or country, unless he or she qualifies for nonresident status (see chart on page 8). If you are a New Jersey resident, you are subject to tax on all your income, including your military pay, regardless of where it is earned, unless the income is specifically exempt from tax under New Jersey law. Mustering-out payments, subsistence and housing allowances are exempt.

Military pensions are exempt from New Jersey gross income tax, regardless of your age or disability status. See instructions for Line 19 on page 23.

A member of the Armed Forces whose home of record is New Jersey and who is stationed outside the State (whether living in barracks, billets, apartment, or house) and does not intend to remain outside New Jersey, continues to be a resident and must file a resident return and report all taxable income. However, if a serviceperson pays for and maintains facilities such as an apartment or a home outside of New Jersey, either by out-of-pocket payments or forfeiture of quarters allowance, such facilities will constitute a permanent home outside of New Jersey. In this case, the serviceperson is not considered a New Jersey resident for tax purposes.

Nonresidents. A member of the Armed Forces whose home of record (domicile) is outside of New Jersey does not become a New Jersey resident when assigned to duty in this State. A nonresident service-person's military pay is not subject to New Jersey income tax and he or she is not required to file a New Jersey return unless he or she has received income from New Jersey sources other than military pay. Mustering-out payments, subsistence and housing allowances are also exempt. A nonresident serviceperson who has income from New Jersey sources

TAXPAYERS' BILL OF RIGHTS

The New Jersey Taxpayers' Bill of Rights simplifies tax administration and ensures that all taxpayers—individuals and businesses alike—are better informed and receive fair and equitable treatment during the tax collection process. Highlights of the Taxpayers' Bill of Rights include:

Service—

- Division must respond to taxpayers' questions within a reasonable time period.
- Notices of taxes and penalties due must clearly identify the purpose of the notice and must contain information about appeal procedures.

Appeals—

• Time to appeal to the Tax Court is generally 90 days.

Interest on Refunds—

- Interest is paid at the prime rate on refunds for all taxes when the Division takes more than six months to send you a refund.
- You may request that your overpayment of this year's tax be credited towards next year's tax liability, however, interest will not be paid on overpayments that are credited forward.

For more information on the rights and obligations of both taxpayers and the Division of Taxation under the Taxpayers' Bill of Rights, request our publication ANJ-1, *New Jersey Taxpayers' Bill of Rights*.

Guidelines for Military Personnel - continued

such as a civilian job in off-duty hours, income or gain from property located in New Jersey, or income from a business, trade, or profession carried on in this State must file a New Jersey nonresident return, Form NJ-1040NR.

If your permanent home (domicile) was New Jersey when you entered the military, but you have changed your state of domicile or you satisfy the conditions for nonresident status (see chart on page 8), then your military pay is not subject to New Jersey income tax. File Form DD-2058-1 or DD-2058-2 with your finance officer to stop future withholding of New Jersey income tax. If New Jersey income tax was erroneously withheld from your military pay, you must file a nonresident return (Form NJ-1040NR) to obtain a refund of the tax withheld. For more information, see the nonresident return instructions.

Spouses/Civil Union Partners of Military Personnel. Spouses/civil union partners (of military personnel) who were not domiciled in New Jersey when they married the military spouse or entered into the civil union are not considered residents of New Jersey if:

- The principal reason for moving to this State was the transfer of the military spouse/civil union partner; and
- It is their intention to leave New Jersey when the military spouse/civil union partner is transferred or leaves the service.

New Jersey law requires that a married couple's filing status for New Jersey gross income tax purposes be the same as for Federal income tax purposes unless they are a civil union couple. A married couple filing a joint Federal return must file a joint return in New Jersey. However, when one spouse/civil union partner is a New Jersey resident and the other is a nonresident for the entire year, the resident may file a separate return unless both agree to file jointly as residents. If a joint resident return is filed, their joint income will be taxed as if both were residents.

Extensions. Special rules apply to members of the Armed Forces of the United

States and civilians providing support to the Armed Forces. See "Military Extensions" below.

Death Related to Duty. When a member of the Armed Forces serving in a combat zone or qualified hazardous duty area dies as a result of wounds, disease, or injury received there, no income tax is due for the taxable year the death occurred, nor for any earlier years served in the zone or area.

For more information on military personnel, request Tax Topic Bulletin GIT-7, *Military Personnel*.

When to File

In general, your New Jersey income tax return is due when your Federal income tax return is due. For calendar year filers, the 2008 New Jersey income tax return is due by April 15, 2009. Fiscal year filers must file their New Jersey income tax return by the 15th day of the fourth month following the close of the fiscal year.

Postmark Date. All New Jersey income tax returns postmarked on or before the due date of the return are considered to be filed on time. Tax returns postmarked after the due date are considered to be filed late. When a return is postmarked after the due date, the filing date for that return is the date the return was received by the Division, not the postmark date of the return. Interest on unpaid liabilities is assessed from the due date of the return.

Extension of Time to File

An extension of time is granted only to file your New Jersey resident income tax return. There is no extension of time to pay tax due. **Penalties and interest are imposed whenever tax is paid after the original due date.**

Six-Month Extension

You may receive a sixmonth extension of time to file your New Jersey resident income tax return if at least 80% of the tax liability computed on your Form NJ-1040 when filed is paid in the form of

withholdings, estimated, or other payments by the original due date, and

- 1. Federal extension filed. A copy of your Federal Application for Automatic Extension is enclosed with your final return and the oval at the top of the NJ-1040 is filled in (if the extension application was filed by phone or online, your confirmation number is entered in the space provided at the top of Form NJ-1040); or
- 2. No Federal extension filed. You file a request for a six-month extension on Form NJ-630, Application for Extension of Time to File New Jersey Gross Income Tax Return, by the original due date of the return. Taxpayers who file Form NJ-630 will not receive an approved copy. We will notify you only if your request is denied, but not until after your return is actually filed.

Note: If a Federal extension is filed, Form NJ-630 must still be filed by the original due date if you are required to make a payment to satisfy the 80% requirement.

Civil Union Couples. Civil union partners filing a joint return must either provide copies of the Federal extension application (or confirmation number) for both partners, or they must file Form NJ-630.

If you fail to satisfy the requirements outlined for extension, or you fail to file your return by the extended due date, your extension will be denied and penalties and interest will be imposed from the original due date of the return. See "Penalties, Interest, and Collection Fees" on page 15.

Military Extensions

Special rules apply to members of the Armed Forces of the United States and civilians providing support to the Armed Forces.

A person on active duty with the Armed Forces of the United States who may not be able to file timely because of distance, injury, or hospitalization as a result of this service, will automatically receive a sixmonth extension by enclosing an explanation with the return when filed.

Extension of Time to File - continued

Combat Zone. New Jersey allows extensions of time to file income tax returns and pay any tax due for members of the Armed Forces and civilians providing support to the Armed Forces serving in an area which has been declared a "combat zone" by executive order of the President of the United States or a "qualified hazardous duty area" by Federal statute. Once you leave the combat zone or qualified hazardous duty area, you have 180 days to file your tax return. Enclose a statement with your return to explain the reason for the extension.

In addition, if you are hospitalized outside of the State of New Jersey as a result of injuries you received while serving in a combat zone or qualified hazardous duty area, you have 180 days from the time you leave the hospital or you leave the combat zone or hazardous duty area, whichever is later.

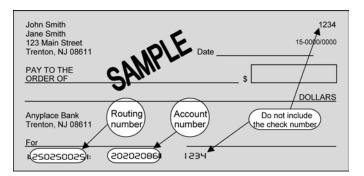
Qualifying military and support personnel, as defined above, are granted an extension of time for paying tax for the period of combat service or hospitalization, plus 180 days.

Enclose a statement of explanation with your return when you file. No interest or penalties will be assessed during a valid extension for service in a combat zone or qualified hazardous duty area. This extension is also granted to a taxpayer's spouse/civil union partner who files a joint return.

How to Pay

The balance of tax due must be paid in full by the original due date of the return. If you owe less than \$1, no payment is required. You may make your payment by check or money order, electronic check (e-check), or credit card.

Check or Money Order. You will find a payment voucher (Form NJ-1040-V) at the front of this booklet. If you owe tax and are sending the payment with your 2008 return, enter the amount of tax due in the boxes on the payment voucher. Do not make changes to any information preprinted on the payment voucher. Instead, make any necessary changes on Form



You will need your bank's 9-digit routing number and your account number to make a payment by e-check. Do not enter the check number as part of the account number. Note: The routing and account numbers may be in different places on your check.

NJ-1040 (and TR-1040). For information about mailing forms, see "Where to Send Your Return" on page 13.

Make check or money order payable to **State of New Jersey – TGI.** Write your social security number on the check or money order. Use social security numbers of both husband and wife/civil union partners for a joint return. Send your payment for the balance due with the payment voucher in the same envelope with your tax return.

If you are paying a balance due for the 2008 tax year and are making the first installment of estimated tax for 2009, please use separate checks or money orders for each payment. Send your 2009 estimated tax payment with an NJ-1040-ES voucher to the address on that payment voucher. **Do not include the estimated tax payment with your 2008 income tax return.**

Electronic Check (e-check). You may be able to pay your 2008 New Jersey income taxes or make a payment of estimated tax for 2009 by e-check. This option is available on the Division's Web site (www.state.nj.us/treasury/taxation/). Taxpayers who do not have Internet access can make a payment by e-check by contacting the Division's Customer Service Center at 609-292-6400. Do not send in the payment voucher if you pay your taxes by e-check.

When using e-check on the Web, you will need your social security number and date of birth to make a payment. Be sure the social security number you enter matches the first social security number shown on the form for which you are making your payment, and the date of birth you enter is the date of birth for that person.

Note:

- (1) If you do not enter your social security number and date of birth properly, you will not be able to pay by e-check.
- (2) If you are filing a New Jersey return for the first time, or your filing status is different than the filing status on your 2007 return, you may not be able to pay by e-check.

Credit Card Payment Sample Convenience Fees

Transaction	Convenience	Total
Amount	Fee	Amount
\$ 100.00	\$ 2.49	\$ 102.49
200.00	4.98	204.98
400.00	9.96	409.96
600.00	14.94	614.94
1,000.00	24.90	1,024.90
1,400.00	34.86	1,434.86
2,000.00	49.80	2,049.80
2,700.00	67.23	2,767.23
3,500.00	87.15	3,587.15
4,400.00	109.56	4,509.56
5,400.00	134.46	5,534.46
6,400.00	159.36	6,559.36
7,400.00	184.26	7,584.26
8,700.00	216.63	8,916.63
10,400.00	258.96	10,658.96
13,000.00	323.70	13,323.70
17,400.00	433.26	17,833.26
21,000.00	522.90	21,522.90
28,000.00	697.20	28,697.20
36,000.00	896.40	36,896.40
45,000.00	1,120.50	46,120.50
55,000.00	1,369.50	56,369.50
66,000.00	1,643.40	67,643.40
77,000.00	1,917.30	78,917.30
88,000.00	2,191.20	90,191.20

Note: Fees are subject to change. For payments above \$100,000, please contact Official Payments Corp. at 1-877-754-4420 How to Pay - continued

Credit Card. You may pay your 2008 New Jersey income taxes or make a payment of estimated tax for 2009 by credit card. Pay by phone (1-800-2PAYTAX, toll-free) or online (www.state.nj.us/treasury/taxation/) and use a Visa, American Express, Master-Card, or Discover credit card. You may be asked to enter a jurisdiction code to make your payment. The code for New Jersey personal income tax is 4000. Do not send in the payment voucher if you pay your taxes by credit card.

There is a convenience fee of 2.49% paid directly to Official Payments Corporation based on the amount of your tax payment. A \$1 convenience fee will be charged for all tax payments of \$40 or less.

Time Limit for Assessing Additional

Taxes. The Division of Taxation has three years from the date you filed your income tax return or the original due date of the return, whichever is later, to send you a bill for additional taxes you owe. There is no time limit if you did not file your tax return, or if you filed a false or fraudulent return with the intent to evade tax. The time limit may be extended if:

- You amended or the IRS adjusted your Federal taxable income or your Federal earned income credit;
- You amended your New Jersey taxable income;
- You entered into a written agreement with the Division extending the time to make an assessment;
- You omit more than 25% of your gross income on your New Jersey income tax return; or
- An erroneous refund is made as a result of fraud or misrepresentation by you.

Where to Send Your Return

Your packet contains a large envelope. Use the large envelope to mail your NJ-1040 and TR-1040 along with related enclosures, payment voucher, and check or money order for any tax due. On the flap of the large envelope you will find preprinted address labels with different addresses for different categories of

returns. To ensure your return is mailed properly:

- 1. Remove all labels along perforations from envelope flap; and
- 2. Choose the correct label for your return.

Mail Returns Requesting a Refund (or with No Tax Due) With or Without Tenant Homestead Rebate Applications to:

STATE OF NEW JERSEY
DIVISION OF TAXATION
REVENUE PROCESSING CENTER
PO Box 555
TRENTON NJ 08647-0555

Mail Returns Indicating Tax Due Together With Payment Voucher and Check or Money Order to:

STATE OF NEW JERSEY
DIVISION OF TAXATION
REVENUE PROCESSING CENTER
PO BOX 111
TRENTON NJ 08645-0111

Mail Tenant Homestead Rebate Applications Filed Without Income Tax Returns to:

STATE OF NEW JERSEY
DIVISION OF TAXATION
REVENUE PROCESSING CENTER
PO Box 197
TRENTON NJ 08646-0197

3. Moisten and affix only the correct label on the front of the large return envelope.

Do not staple, paper clip, or tape your check or money order to the voucher.

Refunds

A return must be filed to claim a refund for overpayment of tax. If the refund is \$1 or less, you must enclose a statement specifically requesting it.

Time Period for Refunds. You have three years from the date the return was filed or two years from the time tax was paid, whichever was later, to claim a refund. If you and the Division agree in writing to extend the period of assessment, the period for filing a refund claim will also be extended.

Interest Paid on Refunds. If the Division takes more than six months to send you your income tax refund, you have a right to receive interest on that refund. Interest at the prime rate, compounded annually, will be paid from the *later* of:

- the date the refund claim was filed;
- the date the tax was paid; or
- the due date of the return.

No interest will be paid when an overpayment is credited to the next year's tax liability or on an overpayment or portion of an overpayment which consists of a New Jersey earned income tax credit.

New Jersey law requires that any money owed to the State of New Jersey, any of its agencies, the Internal Revenue Service, or another claimant state or city that has a personal income tax set-off agreement with New Jersey be deducted from your refund or credit before it is issued. Homestead rebates may also be affected. These debts include, among other things, money owed for past due taxes, child support due under a court order, school loans, hospital bills, and IRS levies. If the Division applies your refund, credit, or rebate to any of these debts, you will be notified by mail.

Deceased Taxpayers

If a person received income in 2008 but died before filing a return, the New Jersey income tax return should be filed by the surviving spouse/civil union partner, executor, or administrator. Use the same filing status that was used on the final Federal income tax return, unless the decedent was a partner in a civil union. Print "Deceased" and the date of death above the decedent's name. Do not prorate exemptions or deductions unless the decedent was a part-year resident. The due date for filing is the same as for Federal purposes. In the area where you sign the return write "Filing as Surviving Spouse" or "Filing as Surviving Civil Union Partner" if appropriate. A personal representative filing the return must sign in his or her official capacity. Any refund check will be issued to the decedent's surviving spouse/civil union partner or estate. Deceased Taxpayers - continued

Income in Respect of a Decedent. If you had the right to receive income that the deceased person would have received had he or she lived, and the income was not included on the decedent's final return, you must report the income on your own return when you receive it. The income or gain is included on Line 25, as "Other" income.

Estates and Trusts

Filing Requirements for Estates and

Trusts. The fiduciary of an estate or trust may be required to file a New Jersey gross income tax return for that estate or trust. The return for an estate or trust must be filed on a New Jersey Fiduciary Return, Form NJ-1041. The fiduciary must also provide each beneficiary with a New Jersey Schedule NJK-1 which shows the beneficiary's share of the estate or trust income actually distributed or required to be distributed during the taxable year.

Revocable grantor trusts are required to file a New Jersey Fiduciary Return, Form NJ-1041, where there is sufficient nexus with this State and the statutory filing requirement is met. For further information, see the Fiduciary return, Form NJ-1041, instructions

Filing Requirements for Beneficiaries.

The net income earned by an estate or trust does not retain its character, i.e., interest, partnership income; rather it is a specified income category - "Net Gains or Income Derived Through Estates or Trusts." You must report as net income from estates or trusts the Total Distribution reported on your Schedule NJK-1, Form NJ-1041 and include it on Line 25, Other Income. If a Schedule NJK-1 was not received, the interest, dividends, capital gains, business or partnership income, etc. listed on your Federal K-1 must be adjusted to reflect New Jersey tax law and then netted together before inclusion on the "Other" income line. Enclose a copy of your NJK-1 or Federal K-1 with your return.

If the income from a grantor trust is reportable by or taxable to the grantor for Federal income tax purposes, it is also taxable to the grantor for New Jersey gross income tax purposes. See instructions for Line 25 on page 26 for reporting requirements.

Partnerships

A partnership is not subject to gross income tax. Individual partners are subject to tax on the income they earned from the partnership under the Federal Internal Revenue Code and the New Jersey Gross Income Tax Act. See page 26 for information on reporting income from a partnership. Every partnership having a New Jersey resident partner or income from New Jersey sources must file a New Jersey Partnership Return, Form NJ-1065, with the New Jersey Division of Taxation by the 15th day of the fourth month following the close of the partnership's taxable year. For more information on partnership filing, request Form NJ-1065 and instructions.

Estimated Tax

Estimated tax means the amount which you estimate to be your income tax for the taxable year after subtracting withholdings and other credits.

TAX TIP You are required to make estimated tax payments using Form NJ-1040-ES

when your estimated tax exceeds \$400. Instructions for computing the estimated tax and making the payments are included with the form. Review the amount of your New Jersey gross income tax on your expected gross income (after deductions and credits) to determine if you need to make estimated tax payments for 2009.

To avoid having to make estimated tax payments, you may ask your employer to withhold an additional amount from your wages by completing Form NJ-W4. Failure to file a Declaration of Estimated Tax or pay all or part of an underpayment will result in interest charges on the underpayment.

Underpayment of Estimated Tax. If you failed to make all of the required estimated tax payments as described above, you should request Form NJ-2210, Underpayment of Estimated Tax by Individuals, Estates or Trusts. Complete Form NJ-2210 to determine if interest is due and if so, calculate the amount. Enter on Line 45 the amount of interest due

from line 19, Form NJ-2210. Be sure to fill in the oval below Line 45 and enclose Form NJ-2210 with your return.

Amended Returns

If you received an additional tax statement (W-2 or 1099) after your return was filed, or you discovered that you made any error or omission on your return, file an amended New Jersey resident return, Form NJ-1040X.

Changes in Your Federal Income Tax or Federal Earned Income Credit. If

vou receive a notice from the Internal Revenue Service that they changed your reported income, and that change altered your New Jersey taxable income, or if you receive a notice that your Federal earned income credit has been changed, and that change alters your New Jersey earned income tax credit, you must notify the Division of the change in writing within 90 days. File an amended tax return and pay any additional tax due. If you file an amended Federal return which changes your New Jersey taxable income or your Federal earned income credit, you must file an amended New Jersey resident return, Form NJ-1040X, within 90 days.

Accounting Method

Use the same accounting method for New Jersey gross income tax that you used for Federal income tax purposes. Income must be recognized and reported in the same period as it is recognized and reported for Federal income tax purposes.

Rounding Off to Whole **Dollars**

When completing your return and the accompanying schedules, you may show the money items in whole dollars. If you have to add two or more items to figure the total to enter on a line, include cents when adding the items and round off only the total. When entering the rounded total on the line, eliminate any amount under 50 cents and increase any amount 50 cents or more to the next higher dollar. If you do round off, do so for all amounts. When rounding, enter zeros after the

decimal point for cents.

Penalties, Interest, and **Collection Fees**

Penalty and interest should be included with the payment of any tax due.

Late Filing Penalty

5% per month (or fraction of a month) up to a maximum of 25% of the outstanding tax liability when a return is filed after the due date or extended due date. A penalty of \$100 for each month the return is late may also be imposed.

Late Payment Penalty

5% of the outstanding tax balance may be imposed.

Interest

3% above the prime rate for every month or fraction of a month the tax is unpaid, compounded annually. At the end of each calendar year, any tax, penalties, and interest remaining due (unpaid) will become part of the balance on which interest is charged.

Collection Fees

In addition, if your tax bill is sent to our collection agency, a referral cost recovery fee of 10% of the tax due will be added to your liability. If a certificate of debt is issued for your outstanding liability, a fee for the cost of collection of the tax may also be imposed.

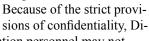
Signatures

Sign and date your return in blue or black ink. Both husband and wife/civil union partners must sign a joint return. If you are a tenant filing a homestead rebate application (Form TR-1040) with your tax return, it is not necessary to sign the rebate application. However, if you are filing only Form TR-1040, the application must be signed and dated in ink. The signature(s) on the form you file must be original; photocopied signatures are not acceptable. A return without the proper signatures cannot be processed and will be returned to you. This causes unnecessary processing delays and may result in penalties for late filing or a delay or denial of your rebate.

Don't Need Forms Mailed to You Next

Year? Taxpayers who pay someone else to prepare their returns probably do not use the income tax return booklets mailed to them each year. If you do not need a booklet mailed to you next year, fill in the oval below the signature line. Telling us that you do not need a booklet next year will help us reduce printing and mailing

TAX TIP Preparer Authorization.



vision of Taxation personnel may not discuss your return or enclosures with anyone other than you without your written authorization. If, for any reason, you want a Division of Taxation representative to discuss your tax return with the individual who signed your return as your "Paid Tax Preparer," we must have your permission to do so. To authorize the Division of Taxation to discuss your return and enclosures with your "Paid Tax Preparer," fill in the oval above the preparer's signature line.

Tax Preparers. Anyone who prepares a return for a fee must sign the return as a "Paid Preparer" and enter his or her social security number or Federal preparer tax identification number. Include the company or corporation name and Federal identification number, if applicable. A tax preparer who fails to sign the return or provide a tax identification number may incur a \$25 penalty for each omission. Someone who prepares your return but does not charge you should not sign your return.

Note: Any tax preparer who prepared 25 or more New Jersey gross income tax resident returns in 2007 must use electronic methods to file all 2008 New Jersey resident income tax returns. A tax preparer is liable for a penalty of \$50 for each return he or she fails to file electronically when required to do so.

Keeping Tax Records

Keep copies of your tax returns and the supporting documentation of income, age and/or disability, deductions, and credits

until the statute of limitations has expired for each return. Generally, this is three years after the filing date or two years from the date the tax was paid, whichever is later

Privacy Act Notification

The Federal Privacy Act of 1974 requires an agency requesting information from individuals to inform them why the request is being made and how the information is being used.

Your social security number is used primarily to account for and give credit for tax payments. The Division of Taxation also uses social security numbers in the administration and enforcement of all tax laws for which it is responsible. In addition, the Division of Taxation is required by law to forward an annual list to the Administrative Office of the Courts containing the names, addresses, and social security numbers of individuals who file a New Jersey resident tax return or tenant homestead rebate application. This list will be used to avoid duplication of names on jury lists. The Division of Taxation is also required to transmit to the Department of Human Services (DHS) annually information from New Jersey resident tax returns that will permit DHS to identify individuals who do not have health insurance and who may be eligible for Medicaid or the NJ FamilyCare Program.

Federal/State Tax Agreement

The New Jersey Division of Taxation and the Internal Revenue Service have entered into a Federal/State Agreement to exchange income tax information in order to verify the accuracy and consistency of information reported on Federal and New Jersey income tax returns.

Fraudulent Return

Any person who deliberately fails to file a return, files a fraudulent return, or attempts to evade the tax in any manner may be liable for a penalty up to \$7,500 or imprisonment for a term between three and five years or both.

Name and Address

Place the peel-off label at the front of this booklet in the name and address section at the top of the return. Do not use the label if any of the information is incorrect.

If your label contains inaccurate information or you do not have a label, print or type your name (last name first), complete address, and zip code in the spaces provided. Also include your spouse's/ civil union partner's name if filing jointly. Your refund and next year's form will be sent to the address you provide. If your legal residence and the address on the return differ, enclose a statement of explanation to avoid a delay in processing.

Social Security Number

Your social security number(s) is not printed on your name and address label. You must enter your social security number(s) in the space provided on the return, one digit in each box. If your filing status is married/CU couple, filing joint return, remember to report both filers' numbers in the order in which the names are listed on the return.

If you (or your spouse/civil union partner) do not have a social security number, file Form SS-5 with the Social Security Administration to apply for one. Taxpayers who are not eligible for a social security number must file Form W-7 with the Internal Revenue Service to obtain an individual taxpayer identification number (ITIN). Enter on Form NJ-1040 the same number (social security number or ITIN) that you entered on your Federal income tax return. If you (or your spouse/civil union partner) applied for but have not received an ITIN by the return due date, enclose a copy of your Federal Form W-7 application with your New Jersey income tax return.

Note: A copy of Form W-7 (or W-7A) cannot be used in place of a valid social security number, ITIN, or ATIN for a dependent when completing Line 13, Dependents' Information.

County/Municipality Code

Enter your four-digit county/municipality code, one digit in each box, from the table on page 51. This code identifies the county and municipality of your current residence. The county and municipality codes in these instructions are for Division of Taxation purposes only.

If the local name of the place where you live is not listed, enter the code for the municipality where the property taxes were paid on your dwelling. (Go to www.state.nj.us/infobank/locality.htm for a listing of local names in the State and the county and municipality in which they are located.)

NJ Residency Status

If you were a New Jersey resident for only part of the taxable year, list the month, day, and year your residency began and the month, day, and year it ended. All months should be listed as two-digit numbers with the digits 01 for January, 02 for February, 03 for March, etc. Place the correct number for the beginning and ending months directly in the boxes containing the letter "M," one digit in each box.

The days of the months should be listed as two-digit numbers beginning with the digits 01 for the first day of the month and ending with the digits 31 for the last day of the month. Place the correct number for the beginning and ending dates directly in the boxes containing the letter "D," one digit in each box.

For calendar year filers the year should be entered as 08 and the numbers placed directly in the boxes containing the letter "Y," one digit in each box. Fiscal year filers should enter the appropriate year in the "Y" boxes.

Filing Status (Lines 1 - 5)

In general, you must use the same filing status on your New Jersey return as you do for Federal income tax purposes. unless you are a partner in a civil union. Indicate the appropriate filing status. Fill in only one oval.

TAX TIP Partners in a civil union recognized under New Jersev law must file their New

Jersey income tax returns using the same filing statuses accorded spouses under New Jersey Gross Income Tax Law. Civil

union partners may not use the filing status single. Any reference in this booklet to a spouse also refers to a partner in a civil union (CU) recognized under New Jersey law. More information on civil unions, including legally sanctioned same-sex relationships established outside New Jersey, can be found on the Division's Web site (www.state.nj.us/treasury/taxation/).

Single. Your filing status is single if you are unmarried or not a partner in a civil union on the last day of the tax year, and you do not qualify for head of household or qualifying widow(er)/surviving CU partner status (see page 17).

Married/Civil Union Couples. If a married couple files a joint Federal income tax return, they must also file a joint New Jersey income tax return. If spouses file separate Federal returns, separate State returns must also be filed. However, if you are a civil union couple, your filing status for New Jersey will not match your Federal filing status for the year.

If during the entire taxable year one spouse/civil union partner was a resident and the other a nonresident, the resident may file a separate New Jersey return. The resident computes income and exemptions as if a Federal married, filing separate return had been filed. The spouses/civil union partners have the option of filing a joint return, in which case their joint income would be taxed as if both were residents.

If you are filing separately, be sure to enter the social security number of your spouse/civil union partner in the boxes provided at the top of the tax return.

Note: You may file jointly or separately only if you were married or a partner in a civil union on the last day of the tax year.

Head of Household. If you meet the requirements to file as head of household for Federal income tax purposes, you may file as head of household for New Jersey. Certain married individuals/civil union partners living apart may file as head of household for New Jersey if they meet the requirements to file as head of household for Federal purposes.

Filing Status (Lines 1-5) - continued

Qualifying Widow(er)/Surviving CU Partner. If your spouse/civil union partner died during the year, you may file a joint return for the two of you provided you did not remarry or enter into a new civil union before the end of the year. You may be eligible to use the filing status "qualifying widow(er)/surviving CU partner" for each of the two tax years after the year in which your spouse/civil union partner died if you pay more than onehalf of the cost of keeping up a home for yourself and at least one child, stepchild, adopted child, or foster child who qualifies as your dependent.

Domestic Partners. If you were a member of a domestic partnership registered in New Jersey, you are not considered to be married or in a civil union. Do not use either the joint or separate filing statuses at Lines 2 and 3.

For more information on filing status, request Tax Topic Bulletin GIT-4, Filing Status.

Exemptions - Personal Line 6 - Regular Exemptions

As a taxpayer you may claim a personal exemption for yourself, even if you are a minor who is claimed as a dependent on your parents' return. For your convenience, "Yourself" is already filled in. If vou are married or in a civil union and filing a joint return, fill in the spouse/CU partner oval as well.

If you were a member of a domestic partnership that was registered in New Jersey on the last day of the tax year, you may claim an exemption for your domestic partner only if he or she does not file a New Jersey income tax return. You must enclose a copy of your New Jersey Certificate of Domestic Partnership the first time you claim the exemption, and you may be asked to provide additional information at a later date. If you are claiming this exemption, fill in the domestic partner oval.

Add the number of ovals filled in and enter the result in the box on Line 6.

Line 7 - Age 65 or Older

If you were 65 years of age or older on the last day of the tax year, you are eligible for an additional exemption. If you are filing a joint return, an additional exemption is also available if your spouse/ civil union partner was 65 years of age or older on the last day of the tax year. This exemption is not available for a domestic partner or for your dependents. You must enclose proof of age such as a copy of a birth certificate, driver's license, or church records with your return the first time you claim the exemption(s). Fill in the appropriate oval(s). Add the number of ovals filled in and enter the result in the box on Line 7

Line 8 - Blind or Disabled

If you were blind or disabled on the last day of the tax year, you are eligible for an additional exemption. If you are filing a joint return, an additional exemption is also available if your spouse/civil union partner was blind or disabled on the last day of the tax year. This exemption is not available for a domestic partner or for your dependents. "Disabled" means total and permanent inability to engage in any substantial gainful activity because of any physical or mental impairment, including blindness. You must enclose a copy of the doctor's certificate or other medical records with your return the first time you claim the exemption(s). This information need not be submitted each year providing there is no change in your condition. Fill in the appropriate oval(s). Add the number of ovals filled in and enter the result in the box on Line 8.

Exemptions - Dependency Line 9 - Dependent Children

You may claim an exemption for each dependent child who qualifies as your dependent for Federal income tax purposes. Enter the number of your dependent children in the box on Line 9.

Line 10 - Other Dependents

You may claim an exemption for each other dependent who qualifies as your dependent for Federal income tax purposes.

Enter the number of your other dependents in the box on Line 10.

Line 11 - Dependents Attending Colleges

You may claim an additional exemption for each dependent claimed on Line 9 or 10 who is under age 22, a full-time student at an accredited college or postsecondary institution, and for whom you paid one-half or more of the tuition and maintenance costs. Financial aid received by the student is not calculated into your cost when totaling one-half of your dependent's tuition and maintenance. However, the money earned by students in College Work Study Programs is income and is taken into account. This exemption is not available to you or your spouse/civil union partner or your domestic partner.

Requirements

- Student must be under 22 years of age for the entire tax year.
- Student must attend full-time. "Fulltime" is determined by the institution.
- Student must spend at least some part of each of five calendar months of the tax year at school.
- The educational institution must maintain a regular faculty and curriculum and have a body of students in attendance.

Enter the number of exemptions for your qualified dependents attending colleges in the box on Line 11.

Line 12 - Totals

Add Lines 6, 7, 8, and 11 and enter the total in the box on Line 12a. Add Lines 9 and 10 and enter that total in the box on Line 12b

Line 13 - Dependents' Information

TAX TIP You must enter on Line 13

the full name, social security number, and year of

birth for each dependent child or other dependent claimed on Lines 9 and/or 10. You must also fill in the appropriate oval to indicate whether or not each dependent has health insurance coverage on the date you file the return. If you have more than

Line 13 - Dependents' Information - continued

four dependents, enter the required information for the first four dependents on Lines 13a - d and enclose a statement with the return listing the information for the additional dependents.

The dependents you list must be the same persons who qualify as your dependent children or other dependents for Federal income tax purposes. Enter the same social security number, individual taxpayer identification number (ITIN), or adoption taxpayer identification number (ATIN) for each dependent that you entered on your Federal return. If you do not provide a valid social security number, ITIN, or ATIN for a dependent claimed on Lines 9 and/or 10, the exemption will be disallowed.

To obtain an ATIN, file Form W-7A, Application for Taxpayer Identification Number for Pending U.S. Adoptions, with the Internal Revenue Service. See page 16 for information on obtaining a social security number or ITIN.

Note: If you qualify for the New Jersey earned income tax credit (see the instructions for Line 50) and you listed a "qualifying child" on your Federal Schedule EIC who is not claimed as your dependent for New Jersey purposes, you must enter on Line 13 the child's name, social security number, and birth year.

Gubernatorial Elections Fund

The Gubernatorial Elections Fund, financed by taxpayer designated \$1 contributions, provides partial public financing to qualified candidates for the office of Governor of New Jersey. With its contribution and expenditure limits, the Gubernatorial Public Financing Program has since 1977 assisted 63 candidates to conduct their campaigns free from the improper influence of excessive campaign contributions. Operation of the program has also permitted candidates of limited financial means to run for election to the State's highest office. As a condition of their receipt of public financing,

candidates must agree to participate in two debates which provide the public with an opportunity to hear the views of each candidate. For more information on the Gubernatorial Public Financing Program, contact the New Jersey Election Law Enforcement Commission at 1-888-313-ELEC (toll-free within New Jersey) or 609-292-8700 or write to:

NJ ELECTION LAW ENFORCEMENT COMMISSION PO Box 185 Trenton NJ 08625-0185

Lists of contributors to gubernatorial candidates and copies of reports filed by gubernatorial candidates may be viewed on the Election Law Enforcement Commission Web site at: www.elec.state.nj.us.

Participation in the \$1 income tax checkoff protects the continuity and integrity of the Gubernatorial Elections Fund by providing that funds will be reserved for future gubernatorial elections thereby deterring the use of needed funding for other purposes. If you want to designate \$1 to go to help candidates for governor pay campaign expenses, fill in the "Yes" oval in the Gubernatorial Elections Fund section of the return. If you are filing a joint return, your spouse/civil union partner may also designate \$1 to this fund. Filling in the "Yes" oval will not in any way increase your tax liability or reduce your refund.

Gross Income includes the following:

- Wages and other compensation
- Interest and dividends
- Earnings on nonqualified withdrawals from qualified state tuition program accounts, including the New Jersey Better Educational Savings Trust Program (NJBEST) accounts
- Net profits from business, trade, or profession
- Net gains or income from sale or disposition of property
- Pensions, annuities, and IRA withdrawals
- Net distributive share of partnership income
- Net pro rata share of S corporation income
- Net rental, royalty, and copyright income
- Net gambling winnings
- Alimony
- Estate and trust income
- Income in respect of a decedent
- Prizes and awards, including scholarships and fellowships (unless they satisfy the conditions on page 27)
- Value of residence provided by employer
- Fees for services rendered, including jury duty

New Jersey gross income also **includes** the following which are not subject to Federal income tax:

- Interest from obligations of states and their political subdivisions, other than New Jersey and its political subdivisions
- Income earned by a resident from foreign employment
- Certain contributions to pensions and tax-deferred annuities
- Employee contributions to Federal Thrift Savings Funds, 403(b), 457, SEP, or any other type of retirement plan other than 401(k) Plans

Income (Lines 14 - 25)

Gross income means all income you received in the form of money, goods, property, and services unless specifically exempt by law. As a New Jersey resident you must report all taxable income you receive, whether from New Jersey or not, on your return.

Important! A net loss in any category of income cannot be reported as such on Form NJ-1040. A loss within one category of income may be applied against other income within the same category. However, a net loss in one category of income cannot be applied

category of income cannot be applied against income or gains in another. In the case of a net loss in any category,

Income (Lines 14 - 25) - continued

make no entry on the corresponding line. No carryback or carryover of losses is allowed under New Jersey law.

If you have income that is taxed both by New Jersey and by another jurisdiction outside of New Jersey, you may be eligible for a credit against your New Jersey income tax. See instructions for Schedule A, Credit for Income or Wage Taxes Paid to Other Jurisdiction, on page 40.

Exempt Income

Do not include the following income when deciding if you must file a return. These items should **not** appear anywhere on your form except for tax-exempt interest, which is reported on Line 15b.

- Federal Social Security
- Railroad Retirement (Tier 1 and Tier 2)
- United States military pensions and survivor's benefit payments
- Life insurance proceeds received because of a person's death
- Employee's death benefits
- Permanent and total disability, including VA benefits
- Temporary disability received from the State of New Jersey or as third-party sick pay
- Workers' Compensation
- Gifts and inheritances
- · Qualifying scholarships or fellowship grants
- New Jersey Lottery winnings
- Unemployment Compensation
- Interest and capital gains from: (a) Obligations of the State of New Jersey or any
 of its political subdivisions; or (b) Direct Federal obligations exempt under law,
 such as U.S. Savings Bonds and Treasury Bills, Notes, and Bonds (see Line 15b)
- Distributions paid by mutual funds to the extent the distributions are attributable to interest earned on Federal obligations
- Certain distributions from "New Jersey Qualified Investment Funds" (see Line 15b)
- Earnings on qualified withdrawals from qualified state tuition program accounts, including the New Jersey Better Educational Savings Trust Program (NJBEST) accounts
- Employer and employee contributions to 401(k) Salary Reduction Plans (but **not** Federal Thrift Savings Funds)
- Some benefits received from certain employer-provided cafeteria plans (but not salary reduction or premium conversion plans). Request Division Technical Bulletin TB-39
- Contributions to and distributions from Archer MSAs if they are excluded for Federal income tax purposes
- Direct payments and benefits received under homeless persons assistance programs
- FAIR rebates
- Homestead rebates
- NJ SAVER rebates
- Property tax reimbursements (benefits received under Senior Freeze Program)
- Income tax refunds (New Jersey, Federal, and other jurisdictions)
- Federal economic stimulus payments to individuals under the Economic Stimulus Act of 2008
- New Jersey earned income tax credit payments
- Welfare
- Child support
- Amounts paid as reparations or restitution to Nazi Holocaust victims
- Assistance from a charitable organization, whether in the form of cash or property

Line 14 - Wages, Salaries, Tips, etc.

Enter the total amount you received during the taxable year from wages, salaries, tips, fees, commissions, bonuses, and other payments received for services performed as an employee. Include all payments you received whether in cash, benefits, or property.

Enter the total of State wages, salaries, tips, etc. from **all** employment both inside and outside New Jersey.



Be sure to take the figure(s) from the "State wages" box on your W-2(s). See sample W-2 on page 20.

Note: The "State wages" figure on W-2(s) you received from employment outside New Jersey may need to be adjusted to reflect New Jersey tax law.

All W-2(s) must be enclosed with your tax return. **Do not** staple W-2(s) to your return. If you have also paid taxes to another jurisdiction on the wages entered on this line, see page 40 for more information.

Pension and annuity income or early retirement benefits should not be included on this line but should be reported on Line 19.

Retirement Plans. Under New Jersey law, contributions to retirement plans (other than 401(k) Plans) are included in the State wages figure on the W-2 in the year the wages are earned. This may cause your State wages figure to be higher than your Federal wages figure.

Meals and/or Lodging. You may exclude from the amount reported on Line 14 meals and/or lodging reported as wages on your W-2 provided that:

- 1. The meals and/or lodging were furnished on the business premises of your employer; and
- 2. The meals and/or lodging were furnished for the convenience of your employer; and

2008 Form NJ-1040 Line-by-Line Instructions

Line 14 - Wages, Salaries, Tips, etc. - continued

For lodging only:

3. You were required to accept the lodging as a condition of your employment.

If you exclude the value of meals and/ or lodging from your wages, you **must** enclose a signed statement explaining how you have met these conditions. If the statement is not enclosed, your wages will be adjusted to represent the full amount shown on your W-2.

Food and maintenance payments made to New Jersey State Police officers as part of their union contract **cannot** be excluded from gross income. These payments do not meet the criteria above.

Employee Business Expenses. Employee business expenses are **not** deductible for New Jersey gross income tax purposes. However, you may exclude from the amount reported on Line 14 reimbursements for employee business expenses reported as wages on your W-2 provided that:

- 1. The expenses for which you are reimbursed are job-related expenses;
- You are required to and do account for these expenses to your employer; and
- 3. You are reimbursed by your employer in the exact amount of the allowable expenses.

If you receive excludable reimbursements for employee business expenses which are included in your wages on your W-2, enclose a statement explaining the amount you are excluding and your reasons for excluding this amount. Also enclose a copy of your Federal Form 2106.

Commuter Transportation Benefits.

Certain amounts you receive from your employer up to \$1,440 for using an alternative means of commuting (such as public transportation, carpools, vanpools, etc.) may be excluded from your New Jersey gross income. Commuter transportation benefits may not be excluded from gross income unless your employer

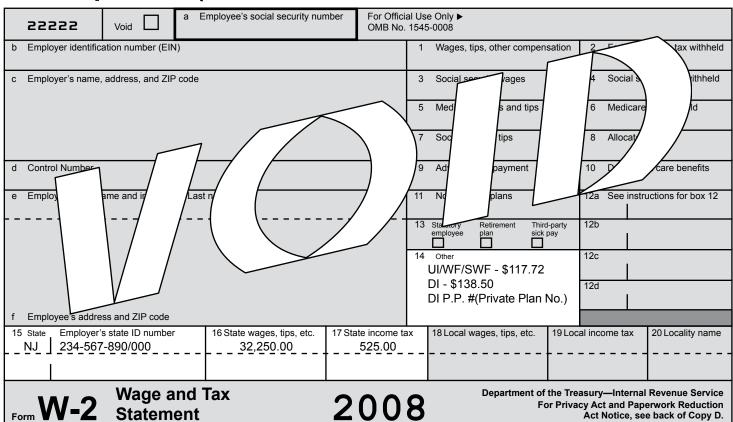
provides those benefits *in addition to* your regular compensation.

If the commuter transportation benefits you received exceed the maximum excludable amount, the excess amount is taxable and is included in your gross income. Your W-2 form will show both the taxable and nontaxable benefit amounts. The taxable benefits are included in the "State wages" figure on your W-2, while the nontaxable benefits are not.

An employee who receives money towards commuter transportation benefits must provide his/her employer with suitable proof (receipts, ticket stubs, etc.) to show that the employer-provided money was used for an alternative means of commuting.

Federal Statutory Employees. If you are considered a "statutory employee" for Federal income tax purposes, you may not deduct your business expenses unless you are self-employed or an independent contractor under New Jersey law. The

Sample W-2 (This form is for illustration only and is not reproducible.)



Line 14 - Wages, Salaries, Tips, etc. - continued

Federal label of "statutory employee" has no meaning for New Jersey gross income tax purposes. Business expenses may only be deducted from the business income of a self-employed individual. See the instructions for Line 17 (Net Profits From Business).

Moving Expenses. Moving expenses are not deductible for New Jersey gross income tax purposes. However, you may exclude from the amount reported on Line 14 reimbursements for the following moving expenses if the Federal requirements to claim moving expenses were met and the expenses were included in wages on your W-2.

- 1. The cost of moving your household goods and personal effects from the old home to the new home.
- The actual expenses incurred by you for traveling, meals, and lodging when moving you and your family from your old residence to your new residence.

Reimbursements for any other moving expense may not be excluded from income.

If you receive excludable reimbursements for moving expenses which are included in your wages on your W-2, enclose a statement explaining the amount you are excluding and your reasons for excluding this amount. Also enclose a copy of your Federal Form 3903.

Compensation for Injuries or Sickness.

Certain amounts received for personal injuries or sickness are not subject to tax. You may exclude from the amount reported on Line 14 such amounts included as wages on your W-2 provided that:

- The payments must be compensation for wage loss which results from absence due to injury or sickness of the employee; and
- 2. The payments must be due and payable under an enforceable contractual obligation under the plan; and
- 3. The payments must not relate to sick leave wage continuation, the taking of which is largely discretionary and the payments are made regardless of the reason for absence from work.

If such payments are included in the State wage figure on your W-2, you must file Form NJ-2440 with your New Jersey return to exclude them.

Line 15a - Taxable Interest Income

Report all of your taxable interest from sources both inside and outside of New Jersey on Line 15a. New Jersey taxable interest income includes interest from the following:

- Banks
- Savings and loan associations
- · Credit unions
- Savings accounts
- Earnings on nonqualified withdrawals from qualified state tuition program accounts, including the New Jersey Better Educational Savings Trust Program (NJBEST) accounts
- Distributions from Coverdell education savings accounts (ESAs), but only the earnings portion
- Checking accounts
- Bonds and notes
- Certificates of deposit
- Ginnie Maes
- Fannie Maes
- Freddie Macs
- Repurchase agreements
- Life insurance dividends
- Obligations of states and their political subdivisions, other than New Jersey
- Any other interest not specifically exempt

Interest received by your sole proprietorship is reportable as net profits from business on Line 17. Your portion of interest earned and received by a partnership, an estate or trust or, in general, an S corporation is reportable as distributive share of partnership income on Line 20, net income from estates or trusts on Line 25, or net pro rata share of S corporation income on Line 21. For detailed information regarding the reporting of partnership or S corporation income, request Tax Topic Bulletin GIT-9P, *Income From Partnerships*, or GIT-9S, *Income From S* Corporations. For information regarding grantor trusts, see the reporting instructions for Line 25 on page 26. Interest paid or deemed to have been paid to you by a partnership or an S corporation and reportable to you on Form 1099 must be included on Line 15a.

Forfeiture Penalty for Early Withdrawal. If you incur a penalty by withdrawing a time deposit early, you may subtract the amount of the penalty from your interest income.

If your taxable interest income on Line 15a is more than \$1,500, enclose a copy of Schedule B, Federal Form 1040, or Schedule 1, Federal Form 1040A.

Line 15b - Tax-Exempt Interest Income

Report all of your tax-exempt interest, as well as exempt interest dividends from a New Jersey Qualified Investment Fund, on Line 15b. If Line 15b is more than \$10,000, you must include an itemized schedule detailing the amount received from each source. New Jersey tax-exempt interest income includes interest from:

- Obligations of the State of New Jersey or any of its political subdivisions
- Direct Federal obligations such as U.S. Savings Bonds and Treasury Bills, Notes, and Bonds
- Earnings on qualified withdrawals from qualified state tuition program accounts, including the New Jersey Better Educational Savings Trust Program (NJBEST) accounts
- Sallie Maes
- CATS
- TIGRs
- Certain distributions from "New Jersey Qualified Investment Funds"
- Distributions paid by mutual funds to the extent the distributions are attributable to interest earned on Federal obligations

New Jersey Qualified Investment Funds. A New Jersey Qualified Investment Fund is a regulated investment company in Line 15b - Tax-Exempt Interest Income - continued

which at least 80% of the fund's investments (other than cash or receivables) are obligations issued either directly by the Federal government or the State of New Jersey or any of its political subdivisions. The Fund must complete and retain Form IF-1, Certification of Qualified Investment Fund, to document its status. This certification need not be filed with the Division of Taxation but must be made available upon request.

If you received a distribution from a qualified investment fund, you may exclude from your income only the portion of the distribution which comes from qualified exempt obligations. Although excluded from income, the tax-exempt portion is reported on Line 15b. The taxable portion of the distribution, if any, is reported as dividends on Line 16. By February 15, shareholders should be notified by the New Jersey qualified investment fund of the portion of their distribution that may be excluded from income. Contact your broker to determine whether your fund qualifies.

Do not report interest earned on your IRA(s) on Line 15b, Tax-Exempt Interest Income. If you made a withdrawal from your IRA during the year, see the instructions for Line 19.

When you total your interest income on Lines 15a and 15b, the amount should match the total of the taxable and tax-exempt interest you reported on your Federal income tax return (if you filed a Federal 1040). Enclose a statement with your NJ-1040 explaining the difference if the amounts do not match. For more information on tax-exempt interest income, request Tax Topic Bulletin GIT-5, *Exempt Obligations*.

Line 16 - Dividends

Enter on Line 16 the amount of dividends received during the year from investments (e.g., from stocks, mutual funds) or other income-producing activities which do not constitute a trade or business. The total amount of taxable dividends received, **regardless of where earned**, must be reported.

Dividends received by your sole proprietorship are reportable as net profits from business on Line 17. Your portion of dividends earned and received by a partnership, an estate or trust or, in general, an S corporation is reportable as distributive share of partnership income on Line 20, net income from estates or trusts on Line 25, or net pro rata share of S corporation income on Line 21. For detailed information regarding the reporting of partnership income or S corporation income and distributions, request Tax Topic Bulletin GIT-9P, Income From Partnerships, or GIT-9S, Income From S Corporations. For information regarding grantor trusts, see the reporting instructions for Line 25 on page 26.

Capital Gains Distributions. Capital gains distributions you receive from mutual funds or other regulated investment companies are reported on Line 2, Schedule B and are not to be included on Line 16 as dividends

Tax-Free Distributions. A distribution which is a return of your investment or capital and does not come from earnings or profits is a nontaxable capital or tax-free distribution. These distributions reduce the basis of the stock or investment and are not taxable until your investment is fully recovered.

Insurance Premiums. Dividends received from insurance companies are not taxable unless the dividends received exceed the premiums paid. Any interest from accumulated insurance dividends is taxable and must be reported on Line 15a.

Line 17 - Net Profits From Business

Report the net profits from your business, trade, or profession on Line 17. To determine your New Jersey profit (or loss), first complete a Federal Schedule C (or Schedule C-EZ or Schedule F). Use the same accounting method (cash or accrual) that you used for Federal income tax purposes. In the case of a loss, make no entry on Line 17. Enclose a copy of the Federal Schedule C (or Schedule C-EZ or Schedule F) with your return.

To comply with New Jersey income tax law you must make the following adjustments to your Federal Schedule C (or Schedule C-EZ or Schedule F):

- 1. Add any amount you deducted for taxes based on income.
- 2. Subtract interest you reported on Federal Schedule C (or Schedule C-EZ or Schedule F) which is exempt for New Jersey purposes but taxable for Federal purposes.
- 3. Add interest not reported on Federal Schedule C (or Schedule C-EZ or Schedule F) from states or political subdivisions outside of New Jersey which is exempt for Federal purposes.
- 4. Deduct the remaining 50% of meal and entertainment expenses (that were disallowed on the Federal return).
- 5. Deduct your qualified contributions to a self-employed 401(k) plan. Contributions to a plan in excess of the Federal limits, which are not an allowable deduction for Federal tax purposes, are also not deductible for New Jersey purposes.
- 6. Add interest and dividends derived in the conduct of a trade or business.
- Add or subtract income or losses derived in the conduct of a trade or business from rentals, royalties, patents, or copyrights.
- 8. Add or subtract gains or losses from the sale, exchange, or other disposition of the trade or business's property.
- 9. Add or subtract the net adjustment from the Gross Income Tax Depreciation Adjustment Worksheet GIT-DEP, Part 1, line 7. Be sure to retain the completed worksheet for your records. See page 63 for how to request Worksheet GIT-DEP and instructions.
- 10. Subtract the New Jersey allowable IRC Section 199 deduction, which must be calculated on Form 501-GIT, Domestic Production Activities Deduction. Form 501-GIT can be found on the Division's Web site (www.state.nj.us/treasury/taxation/).

Line 17 - Net Profits From Business - continued

Sole proprietors engaged in providing "primary care" medical and/or dental services at a qualified practice located in or within five miles of a designated Health Enterprise Zone (HEZ) may qualify for a deduction on Line 33. For information on eligibility requirements and how to calculate the HEZ deduction, see Technical Bulletin TB-56. Health Enterprise Zones. which is available on the Division's Web site (www.state.nj.us/treasury/taxation/).

Line 18 - Net Gains or Income From Disposition of Property

Enter on Line 18 the amount of net gains from New Jersey Schedule B, Line 4. Enclose Schedule B with your return. See page 43.

Line 19 - Pensions, Annuities, and IRA Withdrawals

Pensions, annuities, and certain IRA withdrawals are taxable on the New Jersey return and must be reported on Line 19, although the taxable amount may differ from the Federal amount. (See page 25 for information on Roth IRAs.)

TAX TIP If you (and/or your spouse/ civil union partner if filing jointly) were 62 years of

age or older or disabled and met the other requirements, you may be able to use the pension and other retirement income exclusions to reduce your gross income. See the instructions for Line 27a on page 27 and Line 27b on page 28.

All state and local government, teachers', and Federal pensions, and Keogh Plans are treated in the same manner as pensions from the private sector. Amounts received as "early retirement benefits" and amounts reported as pension on Schedule NJK-1, Partnership Return Form NJ-1065 are also taxable. Social Security and Railroad Retirement benefits are exempt from New Jersey income tax and should not be reported as pension income. Pension payments received by reason of total and permanent disability are also exempt. However, if you retired before age 65 on a total and permanent disability pension and continue to receive pension payments after age 65, your

Worksheet A Which Pension Method to Use

- 1. Amount of pension you will receive during the first three years (36 months) from the date of the first payment 1.
 - (a) If line 3 is "0" or more, and both you and your employer contributed to the plan, you may use the Three-Year Rule Method.
 - (b) If line 3 is less than "0," or your employer did not contribute to the plan, you must use the General Rule Method.

disability pension is then treated as an ordinary pension. (See definition of "disabled" on page 17.)

If you are receiving a United States military pension or survivor's benefit payments, the military pension or survivor's benefit is not taxable for New Jersey gross income tax purposes, regardless of your age or disability status. Do not include such payments on Line 19, Form NJ-1040.

Military pensions are those resulting from service in the Army, Navy, Air Force, Marine Corps, or Coast Guard. This exemption does not apply to civil service pensions or annuities, even if the pension or annuity is based on credit for military service. Most military pensions and survivor's benefit payments are received from the U.S. Defense Finance and Accounting Service while a civil service annuity is received through the U.S. Office of Personnel Management.

Retirement plans (pensions, annuities, IRAs) are either noncontributory or contributory. A noncontributory plan is one to which you have not made contributions. A contributory plan is one to which you have made contributions, usually through payroll deductions. The amount you report on Line 19 will depend on whether or not you made contributions to the plan.

Noncontributory Plans. Amounts you receive from noncontributory plans are fully taxable. Enter on Line 19 the total amount of the pension or annuity from vour 1099-R.

Contributory Plans (Other Than IRAs). The total value of your pension or annuity

consists of your contributions, your employer's contributions (if any), and earnings. In general, your contributions to a pension or annuity were taxed when they were made and are not taxed by New Jersey when withdrawn (except for 401(k) Plans). Therefore, you must determine the taxable part of any distribution you receive. Use Worksheet A above to determine whether you should use the Three-Year Rule Method or the General Rule Method for your pension or annuity.

Note:

- If you received a distribution from a 401(k) Plan, see the section on 401(k) Plans on page 24 before continuing.
- The taxable amount of an IRA withdrawal must be determined by completing Worksheet C, IRA Withdrawals, on page 25. Do not use Worksheet A or B for an IRA withdrawal.

Three-Year Rule Method. If you will recover your contributions within three years from the date you receive the first payment from the plan, and both you and your employer contributed to the plan, you may use the Three-Year Rule Method to determine your New Jersey taxable pension income. The Three-Year Rule allows you to exclude your pension and annuity payments from gross income until the payments you receive equal your contributions to the plan. Until that time, the amounts you receive, because they are considered your contributions, are not taxable and should not be reported on your return. Once you have received (recovered) an amount equal to the amount you contributed, the payments you receive are fully taxable. Since the Three-Year Rule has been repealed for Federal

Line 19 - Pensions, Annuities, and IRA Withdrawals - continued

income tax purposes, if you retired after July 1, 1986, the taxable amount of pension or annuity that you report on your New Jersey return when using this method will differ from the amount you report on your Federal return.

General Rule Method. If you will not recover your contributions within three years from the date you receive the first payment from the plan, or your employer did not contribute to the plan, you must use the General Rule Method to determine your New Jersey taxable pension income. From the first year you receive your pension and every year thereafter, part of your pension will be excludable (the amount that represents your contributions) and part will be taxable. Use Worksheet B below to determine the taxable amount.

Complete Worksheet B the year in which you receive your first pension payment. Once calculated, use the percentage on line 3 to determine the taxable amount year after year. You must recalculate the percentage only if your annual pension payments decrease.

Contributions to Plans Prior to Residence. Any contributions you made to a pension, annuity, or IRA prior to moving to New Jersey are treated in the same way as the contributions would have been treated had you resided in New Jersey

at the time. Contributions to plans other than 401(k) Plans are considered to have been previously taxed. Use the appropriate method to determine the taxable amount.

Lump-Sum Distributions and Rollovers. When a lump-sum distribution of the entire balance from a qualified employee pension, annuity, profit-sharing, or other plan is made, the amount received in excess of the contributions to the plan that have already been taxed must be included in your income in the year received. New Jersey has no provisions for income averaging of lump-sum distributions. Report the taxable amount of a lump-sum distribution on Line 19.

A lump-sum distribution from an IRA or a qualified employee pension or annuity plan which you roll over into an IRA or other eligible plan is excludable from New Jersey income if the rollover qualifies for deferral for Federal income tax purposes. The amount rolled over (minus previously taxed contributions) is taxable later when it is withdrawn. As under Federal law, the rollover must be made within the 60-day period after distribution.

401(k) Plans. Beginning on January 1, 1984, New Jersey's treatment of 401(k) Plan contributions changed. After that date employee contributions to 401(k) Plans were no longer included in taxable

wages when earned. If you made contributions to your 401(k) Plan prior to January 1, 1984, your distribution will be treated differently than if you made all of your contributions after this date.

- 1. All contributions made after January 1, 1984. If all of your contributions to the 401(k) Plan were made after January 1, 1984, then your distributions from the plan are fully taxable unless your contributions exceeded the Federal limit.
- 2. Contributions made before January 1, 1984. If you made contributions to the 401(k) Plan before January 1, 1984, or you made contributions beyond the Federal limit, calculate the taxable portion of your distributions from the plan using one of the methods described under contributory plans.

For more detailed information on reporting pension and annuity income on your New Jersey return, request Tax Topic Bulletin GIT-1, *Pensions and Annuities*.

IRAs. Your IRA consists of a nontaxable part (your contributions) and a taxable part (earnings plus certain amounts, if any, rolled over from pension plans). If your contributions have been previously taxed, only the portion of your distribution that represents earnings is taxable.

Earnings credited to an IRA are not subject to tax until withdrawn. The interest, dividends and other earnings, as well as amounts which were tax-free rollovers, will become taxable when withdrawn. If the total amount in the IRA is withdrawn, the entire amount of the interest or accumulated gains becomes taxable in the year the withdrawal is made.

If, however, the withdrawal from an IRA is made over a period of years, the portion of the annual distribution that represents interest income and accumulated gains in the IRA is subject to tax. A distribution from a rollover IRA which is fully taxable for Federal income tax purposes may be treated differently for New Jersey purposes if your contributions were subject to New Jersey income tax when the contributions were made.

	General Rule Method	
1.	Your previously taxed contributions to the plan 1.	
2.	Expected return on contract*	
3.	Percentage excludable (Divide line 1 by line 2) 3.	
4.	Amount received this year	

Worksheet R

5. Amount excludable (Multiply line 4 by line 3) 5.

*The expected return on the contract is the amount receivable. If life expectancy is a factor under your plan, Federal actuarial tables must be used to compute the expected return. The Federal actuarial tables are contained in the Internal Revenue Service's Publication 939, *General Rule for Pensions and Annuities*. Contact the IRS for this publication. If life expectancy is not a factor under your plan, the expected return is found by totaling the amounts to be received.

Line 19 - Pensions, Annuities, and IRA Withdrawals - continued

	Worksheet	t C - IRA V	Withdrawals	
		2008		
Par	t I		t II—Unrecovered Contributions	
1.	Value of IRA on 12/31/08.	(Fo	r Second and Later Years)	
	Include contributions made for the			
	tax year from 1/1/09–4/15/091.	(a)	Last year's unrecovered contributions	•
2.	Total distributions from IRA during the		From line 4 of last year's worksheet *	(a)
	tax year. Do not include tax-free rollovers 2.	(b)	Amount withdrawn last year.	
3.	Total value of IRA.		From line 2 of last year's	
	Add lines 1 and 2 3.		worksheet (b)	
Uni	recovered Contributions:	(c)	Taxable portion of last year's	
Coı	mplete either line 4a or 4b:		withdrawal. From line 7 of	
4a.	First year of withdrawal from IRA:		last year's worksheet (c)	
	Enter the total of IRA contributions	(d)	Contributions recovered last	
	that were previously taxed 4a.		year. Subtract line (c) from line (b)	
4b.	After first year of withdrawal	(e)	This year's unrecovered contributions	
	from IRA: Complete Part II. Enter		Subtract line (d) from line (a)	(e)
	amount of unrecovered contributions	(f)	Contributions to IRA during current	
	from Part II, line (g)*4b.		tax year. Do not include tax-free	
5.	Accumulated earnings in IRA on		rollovers	(f)
	12/31/08. Subtract either line 4a	(g)	Total unrecovered contributions.	
	or 4b from line 3 5.		Line (e) plus line (f). Enter here and on	
6.	Divide line 5 by line 3 and enter the		Part I, line 4b	(g)
	result as a decimal			
7.	Taxable portion of this year's withdrawal.			
	Multiply line 2 by decimal amount on line 6.			
	Enter here and on Line 19, Form NJ-10407.			
*If v	ou did not complete a worksheet in prior year(s), skip	Part II and cale	culate the amount of unrecovered contribu	itions as follows:
-	Determine the total amount of <i>withdrawal(s)</i> made fr			words we remember.
	Total the portion(s) of these previous year withdrawa			returns.
	Subtract the amount of previous year withdrawals rep		· •	
	This difference is the amount of contributions that ha			
D.	Subtract the amount of recovered contributions (C) fr			
	This is the amount of <i>unrecovered</i> contributions to en			
	(Keen a conv of	this workshee	t for your records.)	

Report the taxable amount of an IRA withdrawal on Line 19. Use Worksheet C above to determine the taxable portion of your IRA withdrawal. For multiple IRAs, the taxable amount may be determined by using a separate worksheet for each IRA, or all IRAs may be combined on one worksheet.

Roth IRAs. Contributions to a Roth IRA are subject to New Jersey tax in the year they are made. However, if the requirements are satisfied, "qualified distributions" from a Roth IRA are excludable and do not have to be included in New Jersey gross income in the year received.

A "qualified distribution" is one made after the five-taxable-year period beginning with the first taxable year in which a contribution was made to your IRA, **and** which is:

- 1. Made on or after the date on which an individual reaches age 59½; or
- 2. Made to a beneficiary (or the individual's estate) after the individual's death; or
- 3. Made because the individual becomes disabled; or
- 4. Made as a qualified first-time home buyer distribution as defined by the Internal Revenue Code.

A payment or distribution cannot be treated as a qualified distribution if it is made within the five-taxable-year period which begins with the year the first contribution was made. A payment or distribution of an allowable rollover contribution (or income earned on the amount rolled over) from an IRA other than a Roth IRA, is not a qualified distribution if it is made within the five-taxable-year period which begins with the year in which the rollover contribution was made.

If you received a nonqualified distribution from a Roth IRA, you must report the earnings as income on Line 19.

Line 19 - Pensions, Annuities, and IRA Withdrawals - continued

If you converted an existing IRA to a rollover Roth IRA during tax year 2008, any amount from the existing IRA that would be taxable if withdrawn must be included in your gross income on Line 19.

For more detailed information on IRA withdrawals, request Tax Topic Bulletin GIT-2, *IRA Withdrawals*, or Technical Bulletin TB-44.

Line 20 - Distributive Share of Partnership Income

Enter on Line 20 your share of income derived from partnership(s) as reported to you by the partnership(s) on Schedule NJK-1, Form NJ-1065. The appropriate amount to enter appears on the schedule in column A of the line labeled "Distributive Share of Partnership Income" and must be reported whether or not the income was actually distributed. If the net amount from all Schedule NJK-1s is zero or less, make no entry. Enclose a copy of each Schedule NJK-1 with your return. For detailed information regarding reporting partnership income, request Tax Topic Bulletin GIT-9P, Income From Partnerships.

If any adjustments to the amount reported on Line 20 are necessary, follow the detailed instructions in Tax Topic Bulletin GIT-9P, *Income From Partnerships*.

If you did not receive a Schedule NJK-1, you must enclose a copy of the Federal Schedule K-1 and complete Reconciliation Worksheet A contained in Tax Topic Bulletin GIT-9P, *Income From Partnerships*. Be sure to retain the completed worksheet for your records.

Line 21 - Net Pro Rata Share of S Corporation Income

Enter on Line 21 the amount of your net pro rata share of S corporation income, whether or not the income was actually distributed. For detailed information regarding the reporting of S corporation income, request Tax Topic Bulletin GIT-9S, *Income From S Corporations*.

Enclose a copy of each Schedule NJ-K-1, Form CBT-100S, which you received

from the S corporation(s). If you did not receive a Schedule NJ-K-1, you must enclose a copy of the Federal Schedule K-1 and complete Reconciliation Worksheet B contained in Tax Topic Bulletin GIT-9S, *Income From S Corporations*. Be sure to retain the completed worksheet for your records.

Line 22 - Net Gains or Income From Rents, Royalties, Patents, and Copyrights

Enter on Line 22 the amount of net income from New Jersey Schedule C, Line 3. Enclose Schedule C with your return. See page 45.

Line 23 - Net Gambling Winnings

Enter on Line 23 the amount of your net gambling winnings. You may deduct your gambling losses from your winnings that occurred during the same year. You may not use New Jersey Lottery losses to offset other gambling winnings. If your net gambling winnings are less than zero, make no entry.

You must be able to substantiate gambling losses used to offset winnings reported on your New Jersey income tax return. Evidence of losses may take several forms, including a daily log or journal of wins and losses, canceled checks, losing race track pari-mutuel tickets, etc. With respect to winnings or losses resulting from casino gambling, letters from casinos which purport to "rate" the gambling activity of an individual or "estimate" losses are acceptable as **part** of the evidential material required to prove losses.

Remember, do not include any winnings or losses from the New Jersey State Lottery.

Although no specific rider to the New Jersey income tax return is required to substantiate gambling losses, it is suggested that if you enter gambling winnings net of losses on Line 23 of the return, you should note the total winnings and total losses on a supporting schedule. This procedure may eliminate certain questions

in the event the return is selected for audit. Although not taxable, New Jersey Lottery winnings and losses should be listed on the supporting schedule.

Line 24 - Alimony and Separate Maintenance Payments Received

Enter on Line 24 the total amount of alimony and separate maintenance payments you received which were required under a decree of divorce/dissolution or separate maintenance. Do not include payments received for child support.

Line 25 - Other

Enter on Line 25:

Amounts Received as Prizes and

Awards. A prize won in a raffle, drawing, television or radio quiz show, contest, or any other event is taxable and must be included on Line 25. Any prizes or awards received in goods or services must be included as income at fair market value.

Income in Respect of a Decedent. If you had the right to receive income that the deceased person would have received had he or she lived, and the income was not included on the decedent's final return, you must report the income on your own return when you receive it. The income is reported on Line 25, "Other" income. Enclose a schedule of the items of income reported together and included on Line 25.

Income From Estates and Trusts. Beneficiaries receiving income from an estate or trust must include on Line 25 the Total Distribution reported on Schedule NJK-1, Form NJ-1041. If a Schedule NJK-1 was not received, include on Line 25 the net of the items listed on the Federal K-1 received. Interest, dividends, capital gains, business or partnership income, etc. as listed on the Federal K-1(s) must be adjusted to reflect New Jersey tax law and then netted together before inclusion on Line 25, "Other" income. Be sure to include income which is not subject to Federal income tax but is subject to New Jersey gross income tax, such as interest from and losses on the disposition of obligations of states and their political

Line 25 - Other - continued

subdivisions, other than New Jersey and its political subdivisions, and exclude income and losses not subject to New Jersey tax, such as gains on New Jersey tax-exempt securities.

For tax years beginning on or after January 1, 2004, New Jersey income tax law has uncoupled from certain changes in Federal depreciation and expense deduction limits. The Gross Income Tax Depreciation Adjustment Worksheet GIT-DEP instructions explain the New Jersey adjustments required to determine income reportable in the various net income categories. See page 63 for how to request Worksheet GIT-DEP and instructions.

For taxable years beginning on or after December 31, 2004, New Jersey income tax law has uncoupled from some provisions of the IRC Section 199 deduction. Information regarding the New Jersey limitations and calculations can be found on the Division's Web site (www.state.nj.us/treasury/taxation/).

Enclose a copy of the NJK-1(s) or Federal K-1(s).

If the income from a grantor trust is reportable by or taxable to the grantor for Federal income tax purposes, it is also taxable to the grantor for New Jersey gross income tax purposes. The grantor must report the interest, dividends, capital gains, business income, partnership income, net pro rata share of S corporation income, etc. in the categories of income as required for gross income tax purposes and not as income from Estates and Trusts. Enclose a copy of the New Jersey or Federal Grantor Trust Attachment.

Scholarships and Fellowships. Scholarships and fellowship grants are taxable and must be included on Line 25 unless they satisfy all of the following conditions:

- 1. The primary purpose of the grant is to further the recipient's education or training; and
- 2. The grant neither represents payments for past, present, or future services nor payments for services which are subject to the direction or supervision of

Maximum Pension Exclusion		
Amount:	For Filing Status:	
\$20,000	Married/CU couple, filing joint return	
\$15,000	Single Head of household Qualifying widow(er)/surviving CU partner	
\$10,000	Married/CU partner, filing separate return	

the grantor (e.g., a fellowship given in exchange for teaching); and

3. The grant is not for the benefit of the grantor.

Residential Rental Value or Allowance Paid by Employer. Enter on Line 25 either the rental value of a residence furnished by an employer or the rental allowance paid by an employer to provide a home. The rental value of the residence furnished is excludable and should not be reported provided that:

- 1. The lodging is provided on the business premises of the employer; and
- 2. The lodging is furnished for the convenience of the employer; and
- 3. The employee is required to accept such lodging as a condition of employment.

Other. Enter on Line 25 the amount of any taxable income for which a place has not been provided elsewhere on the return. Income from sources both legal and illegal is subject to tax.

Line 26 - Total Income

Enter on Line 26 the total of Lines 14, 15a, 16, 17, 18, 19, 20, 21, 22, 23, 24, and 25.

Line 27a - Pension Exclusion

You qualify for the New Jersey pension exclusion if:

- You (and/or your spouse/civil union partner if filing jointly) were 62 years of age or older or disabled as defined by Social Security guidelines on the last day of the tax year; and
- Total income from Line 26 for the entire year was \$100,000 or less.

Note: If the amount on Line 26 is more than \$100,000, you are not eligible for the pension exclusion. You may still be eligible for a special exclusion of up to \$6,000. See the instructions for Line 27b on page 28 to determine if you qualify for this special exclusion.

If you qualify for the pension exclusion, you may exclude all or a part of the income you received during the year from taxable pensions, annuities, and IRA withdrawals. You may exclude up to \$20,000 (filing status married/CU couple, filing joint return), \$15,000 (filing status single, head of household, or qualifying widow(er)/surviving CU partner), or \$10,000 (filing status married/CU partner, filing separate return).

Enter on Line 27a the lesser of the amount reported on Line 19 or the amount next to your filing status from the Maximum Pension Exclusion chart above. The amount on Line 27a should never be more than the amount on Line 19. Part-year residents, see page 9.

When you and your spouse/civil union partner file a joint return and only one of you is disabled or 62 years of age or older, you may still claim the maximum pension exclusion. However, only the pension, annuity, or IRA withdrawal of the spouse/civil union partner who is 62 years of age or older or disabled may be excluded.

TAX TIP If you and/or your spouse/civil union partner were 62 years of age or

older on the last day of the tax year and did not use the maximum pension exclusion amount for your filing status, or you did not use the pension exclusion because you did not report any income on Line 19, you may still qualify for other income

Line 27a - Pension Exclusion - continued

exclusions. See the instructions for Line 27b, "Other Retirement Income Exclusion."

Line 27b - Other Retirement Income Exclusion

If you (and/or your spouse/civil union partner if filing jointly) were 62 years of age or older on the last day of the tax year, you may qualify to exclude other income on Line 27b. There are two parts to the total exclusion: Part I, the unclaimed portion of your pension exclusion, and Part II, a special exclusion for taxpayers who are unable to receive Social Security or Railroad Retirement benefits. Each part has different eligibility requirements. Use Worksheet D to calculate the total exclusion amount you are eligible to claim. If you were a part-year resident, do not complete the worksheet. See page 9.

- I. Unclaimed Pension Exclusion. You are eligible to use the unclaimed portion of your pension exclusion on Line 27b if:
 - You (and/or your spouse/civil union partner if filing jointly) were 62 years of age or older on the last day of the tax year; and
 - Total income from Line 26 for the entire year was \$100,000 or less; and
 - Income from wages, net profits from business, distributive share of partnership income, and net pro rata share of S corporation income totaled \$3,000 or less; and
 - You did not use the maximum pension exclusion on Line 27a (your taxable pension, annuity, or IRA withdrawal was less than the exclusion amount for your filing status or you did not receive pension, annuity, or IRA withdrawal income).
- II. Special Exclusion for Taxpayers Unable to Receive Social Security or Railroad Retirement Benefits. This benefit is not related to the pension exclusion and, if you qualify, you may claim it whether or not you use the maximum pension exclusion. You

Worksheet D Other Retirement Income Exclusion

Age Requirement: 62 or older

	Part-year residents, do not complete tris	worksneet. See instructions on page 9.
Is	Yes. Do not complete Part I. Er No. Continue with line 1.	for the entire year MORE than \$100,000? Iter "0" on line 8 and continue with Part II.
		1
2.	Enter the amount from Line 17, NJ-1	040 2
3.	Enter the amount from Line 20, NJ-1	040 3
4.	Enter the amount from Line 21, NJ-1	1040 4
5.		5
	Is the amount on line 5 MORE that	n \$3,000?
	Yes. Enter "0" on line 8 and co	ontinue with Part II.
6.	Enter: if your filing status is: \$20,000 Married/CU couple, filing \$15,000 Single; Head of household surviving CU partner	j; Qualifying widow(er)/
		separate return 6
7.	Enter the amount from Line 27a, NJ-	-1040 7
8.	Unclaimed Pension Exclusion. Subtr If zero, enter "0." Continue with Par	ract line 7 from line 6. t II 8
Par	t II – Special Exclusion	
	Are you (and/or your spouse/civil un	nion partner if filing jointly) now receiv- civil union partner if filing jointly) ever or Railroad Retirement Benefits?
	□ No — Continue with item 9b □ Yes — Enter "0" on line 9 and	continue with line 10
9b.	Would you (and your spouse/civil ur or ever be eligible to receive Social S Benefits if you had participated in ei	· · · · · · · · · · · · · · · · · · ·
	□ No — Enter "0" on line 9 and □ Yes — Enter on line 9 the amo filing status shown below	
	Enter: if your filing status is: \$ 6,000 Married/CU couple, filing Qualifying widow(er)/sur-	joint return; Head of household; viving CU partner
	\$ 3,000 Single; Married/CU partner separate return	er, filing 9
10.	Your Other Retirement Income Ex Add lines 8 and 9. Enter here and on	Line 27b, NJ-1040.

Line 27b - Other Retirement Income Exclusion - continued

qualify for this additional exclusion on Line 27b if:

- You (and/or your spouse/civil union partner if filing jointly) were 62 years of age or older on the last day of the tax year; and
- You (and your spouse/civil union partner if filing jointly) are unable to receive Social Security or Railroad Retirement benefits, but would have been eligible for benefits had you fully participated in either program.

Note: When you and your spouse/civil union partner file a joint return and only one of you is 62 years of age or older, you may claim the full exclusion. However, only the income of the spouse/civil union partner who is age 62 or older may be excluded.

For more detailed information on using the income exclusions on Line 27b, request Tax Topic Bulletin GIT-1, Pensions and Annuities.

Line 27c - Total Exclusion Amount

Add Line 27a and Line 27b and enter the total on Line 27c.

Line 28 - New Jersey Gross Income

Subtract Line 27c from Line 26 and enter the result on Line 28. If less than zero, make no entry.

TAX TIP If you were a New Jersey resident for the entire year and your Gross In-

come on Line 28 is \$20,000 or less (\$10,000 if filing status is single or married/CU partner, filing separate return), you have no tax liability to New Jersey and no return must be filed. If you are filing a return only to obtain a refund of taxes withheld or estimated payments made, do not complete Lines 29 through 43. Continue completing the return with Line 44. See instructions on page 36.

Worksheet E **Deduction for Medical Expenses**

(Keep for your records)

1. Total nonreimbursed medical expenses 11
2. Enter Line 28, Form NJ-1040 × .02 = 2.
3. Medical Expenses Deduction. Subtract line 2 from line 1 and enter result here. If zero or less, enter zero 3
4. Enter the amount of your qualified Archer MSA contributions from Federal Form 8853 4
5. Enter the amount of your self-employed health insurance deduction
6. Total Deduction for Medical Expenses. Add lines 3, 4, and 5. Enter the result here and on Line 30, Form NJ-1040. If zero, enter zero here and make no entry on Line 30. Form NJ-1040
Line 30, Form NJ-1040

Note: If you qualify, you may receive a New Jersey earned income tax credit even if you have no tax liability to New Jersey and are not required to file a return. See the instructions for Line 50.

If you are eligible for a 2008 homestead rebate as a tenant (see page 46), you must also complete the rebate application, Form TR-1040.

You may claim an exemption from withholding if you expect to have no New Jersey income tax liability for the taxable year because your gross income will be less than the minimum income filing threshold. Complete Form NJ-W4 and submit it to your employer to claim the exemption.

If you were a New Jersey resident for only part of the year, see "Guidelines for Part-Year Residents" on page 9.

Exemptions and Deductions (Lines 29 - 34)

New Jersey allows deductions only for exemptions, certain medical expenses, qualified Archer medical savings account (MSA) contributions, health insurance costs of the self-employed, alimony and separate maintenance payments, qualified conservation contributions, and a health enterprise zone deduction for qualified taxpayers. No deduction is allowed for

adjustments taken on the Federal return such as employee business expenses, IRA contributions, and Keogh Plan contributions. However, be sure to keep records of all contributions to IRAs and Keogh Plans. You will need this information when you make withdrawals in future years. Part-year residents must follow the guidelines on page 9.

Line 29 - Total Exemption

Calculate your total exemption amount as follows:

From Line 12a × \$	S1,000 =
From Line 12b × \$	S1,500 =
Total Exemption Amount	

Enter the number of exemptions from Line 12a, Form NJ-1040. Multiply the number by \$1,000 and enter the result.

Enter the number of exemptions from Line 12b, Form NJ-1040. Multiply the number by \$1,500 and enter the result.

Add together the exemption amounts calculated above and enter the total on Line 29, Form NJ-1040.

Line 30 - Medical Expenses

You may deduct certain medical expenses that you paid during the year for Line 30 - Medical Expenses - continued

yourself, your spouse/civil union partner or domestic partner, and your dependents. However, you cannot deduct expenses for which you were reimbursed. Only expenses in excess of 2% of your income may be deducted. You may also deduct qualified Archer MSA contributions. Use Worksheet E to calculate your deduction for medical expenses/Archer MSA contributions

Allowable Medical Expenses. Medical expenses means nonreimbursed payments for physicians, dental and other medical fees, prescription eyeglasses and contact lenses, hospital care, nursing care, medicines and drugs, prosthetic devices, X-rays, and other diagnostic services conducted by or directed by a physician or dentist. In addition, medical expenses may also include amounts paid for transportation primarily for and essential to medical care and insurance (including amounts paid as premiums under Part B of Title XVIII of the Social Security Act, relating to supplementary medical insurance for the aged) covering medical care. As a general rule, medical expenses allowed for Federal income tax purposes will be allowed for New Jersey income tax purposes.

Note: Do not include on line 1, Worksheet E

- Contributions you made to an Archer MSA or any amounts paid or disbursed from an Archer MSA that have been excluded from gross income; or
- Any amounts taken as a deduction on line 5, Worksheet E, for the health insurance costs of the self-employed.

Archer MSA Contributions. Enter on line 4, Worksheet E the amount of your qualified Archer MSA contributions from Federal Form 8853. New Jersey follows the Federal rules for this deduction. Your contribution may not exceed 75% of the amount of your annual health plan deductible (65% if you have a self-only plan). Enclose Federal Form 8853 with your return. Excess contributions that you withdraw before the due date of your tax return are not taxable. However, you must report the earnings associated with

the excess contributions you withdraw as wages on Line 14.

Self-Employed Health Insurance Deduction. If you are considered a selfemployed individual for Federal income tax purposes, or you received wages in 2008 from an S corporation in which you were a more-than-2% shareholder, you may deduct the amount you paid during the year for health insurance for yourself, your spouse/civil union partner or domestic partner, and your dependents. The amount of the deduction may not exceed the amount of your earned income, as defined for Federal income tax purposes, derived from the business under which the insurance plan is established. You may not deduct any amounts paid for health insurance coverage for any month during the year in which you were eligible to participate in any subsidized health plan maintained by your (or your spouse's/civil union partner's or domestic partner's) employer.

Line 31 - Alimony and Separate Maintenance Payments

Enter on Line 31 the amount of alimony and separate maintenance paid which was required under a decree of divorce/dissolution or separate maintenance. Do not include payments for child support.

Line 32 - Qualified Conservation Contributions

Enter on Line 32 the amount of any contribution you made for conservation purposes of a qualified real property interest in property located in New Jersey. The amount of the deduction is the amount of the contribution allowed as a deduction in computing your taxable income for Federal income tax purposes. If you are required to file Federal Form 8283 with your Federal Form 1040, enclose a copy.

Line 33 - Health Enterprise Zone Deduction

Eligible taxpayers engaged in providing "primary care" medical and/or dental services at a qualified practice located in or

within five miles of a designated Health Enterprise Zone (HEZ) enter the amount of their HEZ deduction on Line 33. Partners and S corporation shareholders of a qualified practice enter the HEZ deduction amount listed on Schedule NJK-1, Form NJ-1065, or Schedule NJ-K-1, Form CBT-100S. Sole proprietors must calculate the amount of their HEZ deduction for Line 33. For information on eligibility requirements and how to calculate the HEZ deduction, see Technical Bulletin TB-56, Health Enterprise Zones, which is available on the Division's Web site (www.state.nj.us/treasury/taxation/).

Line 34 - Total Exemptions and Deductions

Enter on Line 34 the total of Lines 29, 30, 31, 32, and 33.

Line 35 - Taxable Income

Subtract Line 34 from Line 28 and enter the result on Line 35. If Line 35 is zero or less, make no entry.

Property Tax Deduction/ Credit (Lines 36 and 48)

Eligible homeowners and tenants who pay property taxes, either directly or through rent, qualify for either a deduction or a refundable credit.

The property tax **deduction** reduces your taxable income. Therefore, the tax benefit varies depending on the amount of your taxable income, the amount of your property taxes or rent, and your filing status. To determine the actual tax benefit you will receive (how much you will reduce your tax liability) when claiming a property tax deduction, you must calculate your tax liability both with a deduction and without a deduction. The property tax credit reduces your tax due. The credit increases the total payments and/or credits on Line 53. Form NJ-1040. These payments and/or credits are subtracted directly from your tax liability. Taxpayers who do not reduce their tax liability by \$50 or more (\$25 if filing status is married/CU partner, filing separate return and you maintain the same residence as your

Property Tax Deduction/Credit (Lines 36 and 48) - continued

spouse/civil union partner) when claiming the property tax deduction should claim the property tax credit instead.

Eligibility Requirements. To be eligible for a property tax deduction **or** property tax credit:

- You must have been domiciled and maintained a principal residence as a homeowner or tenant in New Jersey during 2008; and
- Your principal residence, whether owned or rented, must be subject to local property taxes, and property taxes must have been paid on that residence either as actual property taxes or through rent; and
- Your rented dwelling must have its own separate kitchen and bath facilities; and
- Your gross income on Line 28 is more than \$20,000 (\$10,000 if filing status is single or married/CU partner, filing separate return), or you (and/or your spouse/civil union partner if filing jointly) were 65 years of age or older or blind or disabled on the last day of the tax year.

Taxpayers who were not 65 years of age or older or blind or disabled on December 31, 2008, with gross income of \$20,000 or less (\$10,000 if filing status is single or married/CU partner, filing separate return), are not eligible for a property tax credit.

If you are not eligible for a property tax deduction or credit, make no entry on Lines 36a - c or Line 48 and continue completing the return with Line 37.

Principal Residence

A principal residence means a homestead, either owned or rented, actually and continually occupied as your permanent residence. No property tax deduction or credit is allowed for a vacation home, a "second home," or property which the owner rents to someone else.

Homeowners

You may claim a property tax deduction or credit for the home in New Jersey that you owned and lived in as your principal residence provided it was subject to local property taxes. Both single-family homes and certain multi-family homes qualify.

Multi-Unit Properties. As a homeowner, you may claim a property tax deduction or credit on your property only if it contains four units or less. Of these four units, only one may be used for commercial purposes.

Condominiums and Co-ops. A condominium unit or a unit in a cooperative housing complex or mutual housing corporation is considered a single-family dwelling for purposes of the property tax deduction or credit.

Continuing Care Communities. As a resident in a continuing care retirement community, you may qualify for a property tax deduction or credit as a homeowner if the continuing care contract requires you to bear the proportionate share of property taxes attributable to your unit.

Disabled Veterans. Totally and permanently disabled veterans who have a 100% exemption from local property taxes are **not** eligible for a property tax deduction or credit. If any portion of the dwelling is rented to a tenant and property taxes are paid by the disabled veteran owner on the rented portion, any tenant may be eligible for a property tax deduction or credit, but the property owner is not eligible.

P.I.L.O.T. Payments. Homeowners who made P.I.L.O.T. (Payments-in-Lieu-of-Tax) payments to their municipality are not eligible for a property tax deduction or credit. These payments are not considered property taxes for deduction or credit purposes.

Life Tenancy. You are also a homeowner if you have life tenancy rights or hold a lease for 99 years or more.

Tenants

You may claim a property tax deduction or credit for a home or apartment you rented in New Jersey and lived in as your principal residence, provided that the building is subject to local property taxes and your dwelling unit contains its own separate kitchen and bathroom. You do not qualify for a property tax deduction or credit if you share a kitchen or bathroom with others in the building.

Mobile Homes. If you own a mobile home which is located in a mobile home park, you qualify for a property tax deduction or credit as a tenant. For more information on mobile homes, contact the New Jersey Division of Taxation Customer Service Center.

Tax-Exempt, Subsidized, and Campus Housing. Tenants living in dwellings which are not subject to local property taxes are not eligible for a property tax deduction or credit. This includes: tenants living in tax-exempt housing or other dwellings owned by the State, County, Municipal, or Federal government; students living in oncampus apartments at State colleges and universities; tenants living in dwellings owned by religious, charitable, or other nonprofit organizations (including on-campus apartments at private nonprofit colleges and universities), if the property is exempt from local property taxes; and tenants who lived in a dwelling on which P.I.L.O.T. (Payments-in-Lieu-of-Tax) payments were made to the municipality.

Do not enter a figure on Lines 36a - 36c or Line 48 of the tax return if the dwelling you rent is not subject to local property taxes. If you are not sure whether the dwelling you rent is subject to local property taxes, contact your municipal tax assessor for information. The Division of Taxation audits returns to ensure that only qualified applicants receive the property tax deduction or the property tax credit.

Property Tax Deduction/Credit (Lines 36 and 48) - continued

Seniors or Blind/Disabled Persons

If either you or your spouse/civil union partner were 65 years of age or older or blind or disabled on the last day of the tax year, and your gross income on Line 28 is \$20,000 or less (\$10,000 if filing status is single or married/CU partner, filing separate return), and you satisfy the eligibility requirements, you qualify for a property tax credit in the amount of \$50 (\$25 if filing status is married/CU partner, filing separate return and you maintain the same residence as your spouse/civil union partner).

If you are eligible for a property tax credit, and you:

- Are eligible and file for a homestead rebate, your credit will automatically be sent to you with your rebate. If you are filing Form NJ-1040, do not complete Line 36c to claim a property tax deduction or Line 48 to claim a property tax credit. For information on how to apply for a homestead rebate, see page 46.
- Are not eligible for a homestead rebate because on October 1, 2008, you were neither a homeowner nor a tenant, you may complete Form NJ-1040 and claim the property tax credit on Line 48.

Line 36a - Total Property Taxes Paid

Enter on Line 36a the property taxes due and paid during 2008 on your qualified residence in New Jersey. For tenants, 18% of the rent paid during the year is considered property taxes paid.

Review the information below on determining the amount of property taxes to enter on Line 36a if:

- You had more than one New Jersey residence during 2008; or
- Your principal residence had multiple owners or multiple tenants, or consisted of multiple units; or
- Your filing status is married/CU partner, filing separate return and you and your spouse/civil union partner maintain the same principal residence; or
- You were a part-year resident.

Married/CU Partner, Filing Separate Return. If your filing status is married/CU partner, filing separate return and you and your spouse/civil union partner maintain the same principal residence, enter on Line 36a one-half of the property taxes (or one-half of 18% of rent) due and paid.

Multiple Residences, Owners, Units, or Tenants. Complete Schedule 1-A on page 35 before completing Line 36a if:

- You lived in more than one qualifying New Jersey residence during 2008; or
- You shared ownership of a principal residence during the year with anyone other than your spouse/civil union partner; or
- A principal residence you owned during the year consisted of multiple units; or
- Anyone other than your spouse/civil union partner occupied and shared rent with you for an apartment or other rental dwelling unit; or
- You were both a homeowner and a tenant during the year.

If you were a homeowner, enter the amount from Line 4, Schedule 1-A on Line 36a. If you were a tenant, enter 18% of the amount from Line 8, Schedule 1-A on Line 36a. If you were both a homeowner and a tenant during the year, add the amount from Line 4, Schedule 1-A and 18% of the amount from Line 8, Schedule 1-A and enter the total on Line 36a.

If you lived for part of the year in a residence that did not meet the eligibility qualifications on page 31, you are not eligible to receive a property tax deduction or a property tax credit for the period of time you lived in that residence. However, if you moved during the year and lived for part of the year in a residence that qualifies, complete Schedule 1-A for the qualified residence only. Do not list any information pertaining to the nonqualified residence.

Part-Year Residents. A part-year resident who meets the qualifications is eligible for a property tax benefit. Enter on Line 36a the total amount of property taxes (or 18% of rent) due and paid during your period of residence (see page 9).

Note: Part-year residents must complete Schedule 1-A **only** if one or more of the conditions listed under Multiple Residences, Owners, Units, or Tenants above apply.

Homeowner on October 1, 2008 (Line 36b)

If you owned and occupied a home in New Jersey that was your principal residence on October 1, 2008, and property taxes were paid on that dwelling, fill in the oval on this line. Do not fill in the oval if you were a tenant on October 1, 2008, or if you were not a homeowner on October 1, 2008.

Line 36c - Property Tax Deduction

If you satisfied the eligibility requirements on page 31, you may be able to deduct 100% of property taxes due and paid **or** \$10,000, whichever is less. For tenants, 18% of the rent paid during the year is considered property taxes paid.

Note: If you were an eligible homeowner or a tenant **during some part of 2008**, you qualify for a property tax deduction or credit even if you were not a homeowner or a tenant on October 1, 2008.

If you are eligible for a property tax benefit, and you:

- Are not claiming credit for taxes paid to other jurisdictions, complete Schedule 1 on page 33 to determine the amount of your property tax deduction and whether you should elect to take the property tax credit on Line 48 instead of the deduction on Line 36c.
- Are claiming credit for taxes paid to other jurisdictions, do not complete Schedule 1. Complete Schedule A and Worksheet F to determine whether you will receive a greater tax benefit by taking the property tax deduction or the property tax credit. See the instructions for Schedule A on page 40.

If you will receive a greater tax benefit by taking the property tax deduction, enter on Line 36c the amount of the property tax deduction from Schedule 1 or Schedule A, as appropriate.

Column B

6.

Column A

Schedule 1 – Property Tax Deduction/Credit

Complete both columns of this schedule to find out whether the Property Tax Deduction or the Property Tax Credit is better for you. Do not complete this schedule if you claim a credit for taxes paid to other jurisdictions. Complete Schedule A and Worksheet F.

- 1. **Property Tax.** Enter the property taxes you paid in 2008 from Line 36a of Form NJ-1040. Property tax reimbursement (Senior Freeze) applicants do not enter the amount from Line 36a. See instructions below.
- 2. **Property Tax Deduction.** Enter the amount from Line 1 of this schedule or \$10,000, whichever is less. Also enter this amount on Line 4, Column A below. See instructions below.
- 3. Taxable Income (Copy from Line 35 of Form NJ-1040) 3. 4 4. Property Tax Deduction (Copy from Line 2 of this schedule) -0-5. 5. Taxable Income After Property Tax Deduction (Subtract Line 4 from Line 3)
- 6. Tax you would pay on Line 5 amount (Go to Tax Table or Tax Rate Schedules and enter amount)
- 8. Is the Line 7 amount \$50 or more (\$25 if filing status is married/CU partner, filing separate return and you maintain the

7. Subtract Line 6, Column A from Line 6, Column B and enter the result here

same residence as your spouse/civil union partner)?

Yes. You receive a greater tax benefit by taking the Property Tax Deduction. Make the following entries on Form NJ-1040.

Form NJ-1040 Enter amount from: Line 36c Line 4. Column A Line 37 Line 5, Column A Line 6, Column A Lines 38 and 39 Line 48 Make no entry

No. You receive a greater tax benefit from the Property Tax Credit. (Part-year residents, see instructions on page 9 before answering "No.") Make the following entries on Form NJ-1040.

Form NJ-1040 Enter amount from: Line 36c Make no entry Line 37 Line 5. Column B Line 6, Column B Lines 38 and 39

Line 48 \$50 (\$25 if filing status is married/CU partner, filing separate return and you maintain the same residence as your spouse/civil union partner). Part-year residents, see

instructions on page 9.

Line 1 - Property Tax/Rent

Enter on Line 1 your property taxes (or 18% of rent) paid during 2008 on your qualified New Jersey residence from Line 36a, Form NJ-1040.

Property Tax Reimbursement (Senior Freeze) Applicants. If you are eligible for a property tax reimbursement for 2008, complete that application before continuing.

If you file your application on Form PTR-1, enter on Line 1 the amount of your **2007 property taxes** as reported on Line 14 of your 2008 Property Tax Reimbursement Application, Form PTR-1. (For mobile home owners this is 18% of 2007 site fees.)

If you file your application on Form PTR-2, enter on Line 1 the amount of your base year property taxes as reported on Line 11 of your 2008 Property Tax Reimbursement Application, Form PTR-2. (For mobile home owners this is 18% of base year site fees.)

Note: If you owned your home with someone other than your spouse/civil union partner or if your home consists of more than one unit, the amount of property taxes you report must reflect your percentage of ownership or the proportionate share of property taxes for the unit you occupy as your principal residence.

Line 2 - Property Tax Deduction

Enter the amount from Line 1 or \$10,000, whichever is less. Also enter this amount on Line 4, Column A.

Schedule 1 - continued

Note: If your filing status is married/CU partner, filing separate return and you and your spouse/civil union partner maintain the same principal residence, and Line 1 is \$5,000 or more, enter \$5,000 on Line 2. If Line 1 is less than \$5,000, enter the amount from Line 1.

Line 3 - Taxable Income

For each column, enter on Line 3, Schedule 1 the amount from Line 35, Form NJ-1040

Line 4 - Property Tax Deduction

Enter on Line 4, Column A the amount from Line 2, Schedule 1.

Line 5 - Taxable Income After Property Tax Deduction

For each column, subtract Line 4 from Line 3 and enter the result on Line 5.

Line 6 - Tax on Line 5

For each column, enter on Line 6 the amount of tax on the income shown on Line 5. Use the Tax Table on page 53 or the Tax Rate Schedules on page 62 to calculate the amount of tax.

Lines 7 and 8 - Deduction/ Credit Determination

To determine whether a property tax deduction or a property tax credit is more

beneficial to you, subtract Line 6, Column A from Line 6, Column B and enter the result on Line 7. Part-year residents see instructions on page 9 before continuing. If Line 7 is \$50 or more (\$25 if filing status is married/CU partner, filing separate return and you maintain the same residence as your spouse/civil union partner), you will receive a greater benefit by taking the property tax deduction. If Line 7 is less than \$50 (\$25 if filing status is married/CU partner, filing separate return and you maintain the same residence as your spouse/civil union partner), you will receive a greater benefit by taking the property tax credit. Follow the instructions on Schedule 1 for completing Lines 36c, 37, 38, and 48, Form NJ-1040.

Part I - Homeowners

Principal Residences Owned in New Jersey (Lines 1-3)

List the address of each New Jersey residence you owned and occupied as your principal residence during 2008. Complete Column 1 through Column 5 for each address.

If you were **both** an owner and a tenant at the same address, enter the required information in **both** Part I and Part II.

Column 1

Enter the number of days you owned and occupied this home as your principal residence in 2008. If this was your residence for all of 2008, enter 366. The total number of days in Part I and Part II may not exceed 366.

Column 2

Enter the share (percentage) of this residence you (and your spouse/civil union partner) own(ed). Enter this figure as a decimal (e.g., if the share is 50%, enter 0.50). If you (and your spouse/civil union partner) were the sole owner(s), enter 1.00.

Column 3

If this property consists of more than one unit, indicate the share (percentage) of the property used as your principal residence.

Completing Schedule 1-A

Enter this figure as a decimal (e.g., enter 25% as 0.25).

Column 4

Enter the total property taxes paid on this property during 2008 for the period indicated in Column 1.

Column 5

Multiply the decimal in Column 3 by the property tax amount in Column 4. If there is no figure in Column 3, use the decimal in Column 2. Enter the result in Column 5.

For example, total property taxes paid were \$2,000, Column 2 is 1.00, and Column 3 is 0.50. The calculation for Column 5 is $0.50 \times \$2,000 = \$1,000$.

Line 4 - Property Taxes

Add your share of property taxes paid in Column 5, Lines 1 through 3, and enter the total on Line 4.

Part II - Tenants

Principal Residences Rented in New Jersey (Lines 5-7)

List the address of each New Jersey residence you rented and occupied as your principal residence during 2008. Complete Column 1 through Column 4 for each address.

If you were **both** an owner and a tenant at the same address, enter the required information in **both** Part I and Part II.

Column 1

Enter the number of days you rented and occupied this home as your principal residence in 2008. If this was your residence for all of 2008, enter 366. The total number of days in Part I and Part II may not exceed 366.

Column 2

If you lived with someone (other than your spouse/civil union partner) and shared the rent with them, enter the total number of tenants who shared the rent (including yourself). For this purpose you and your spouse/civil union partner are considered one tenant.

Column 3

Enter the total amount of rent paid by all tenants (including yourself) during 2008 for the period indicated in Column 1.

Column 4

Divide the amount in Column 3 by the number in Column 2, and enter the result in Column 4.

Line 8 - Rent

Add your share of rent paid in Column 4, Lines 5 through 7, and enter the total on Line 8.

Schedule 1-A PART I: HOMEOWNERS Principal residences you owned in New Jersey during 2008 (3)(5) (4)Number of days in Share of property Share of property Total property taxes Your share of 2008 in this residence owned by you used as your paid on this property property taxes paid as an owner (and your spouse/ principal residence for this period on this property Address civil union partner) for this period 1 2. 3. 4. Your share of total property taxes paid in 2008 for your principal residences (total of Column 5) Use this amount to complete Line 36a. PART II: TENANTS Principal residences you rented in New Jersey during 2008 (2)(3)(4)Number of days in Total number of Total rent paid by all Total rent paid by you 2008 in this residence tenants who people living in this (and your spouse/civil union residence during this period partner) for this residence as a tenant shared the rent Address during this period 5. 6.

2008 Form NJ-1040 Line-by-Line Instructions

Line 37 - New Jersey Taxable Income

7.

Subtract Line 36c from Line 35. If zero or less, make no entry.

Line 38 - Tax on Amount on Line 37

Compute your tax by using one of the following methods.

Tax Table. If your New Jersey taxable income is less than \$100,000, you may use the New Jersey Tax Table on page 53 or the New Jersey Tax Rate Schedules on page 62 to find your tax. When using the tax table, be sure to use the correct column. After you have found your tax, enter the amount on Line 38.

Tax Rate Schedules. You must use the New Jersey Tax Rate Schedules

on page 62 if your New Jersey taxable income is \$100,000 or more. Use the correct schedule for your filing status. After you have calculated your tax, enter the amount on Line 38.

Line 39 - Tax

Use 18% of this amount to complete Line 36a.

8. Your share of total rent paid in 2008 for your principal residences (total of Column 4)

Enter on Line 39 the amount of tax from Line 38, page 2.

Line 40 - Credit for Income Taxes Paid to Other Jurisdictions

Enter on Line 40 the amount of credit allowed as calculated on Schedule A. If you are claiming credit for income or wage taxes paid to more than one jurisdiction, complete a Schedule A for each (see instructions on page 40) and enter on Line 40 the total amount of the credits allowed from each Schedule A. If you

are claiming a property tax deduction or credit, you must also complete Worksheet F to determine the amount of your benefit. If you are not eligible for a property tax benefit, enter on Line 40 the amount from Line 9, Column B, Schedule A(s).

The credit on Line 40 may not exceed your tax on Line 38. Enclose Schedule A(s) with your return. See the instructions for Schedule A on page 40.

TAX TIP Enter in the boxes at

Line 40 the code for the jurisdiction for which you are

claiming a credit. (See chart on page 36.) If you are claiming credit for taxes paid to more than one jurisdiction (e.g., New York State and New York City or Delaware and Maryland), use the code for "Multiple Jurisdictions." If the jurisdiction to which you paid taxes is not listed, use the code for "Other."

Line 40 - Credit for Income Taxes Paid to Other Jurisdictions - continued

Code Code Multiple Missouri 25 Jurisdictions 00 Montana 26 Alabama 01 Nebraska 27 Arizona 03 New Hampshire 29 Arkansas 04 New Mexico 31 California 05 New York 32 Colorado 06 North Carolina 33 Connecticut 07 North Dakota 34 Delaware 08 Ohio 35 Georgia 10 Oklahoma 36 Hawaii 11 Oregon 37 Idaho 12 Pennsylvania 38 Illinois 13 Rhode Island 39 Indiana 14 South Carolina 40 Iowa 15 Tennessee 42 Kansas 16 Utah 44
Jurisdictions 00 Montana 26 Alabama 01 Nebraska 27 Arizona 03 New Hampshire 29 Arkansas 04 New Mexico 31 California 05 New York 32 Colorado 06 North Carolina 33 Connecticut 07 North Dakota 34 Delaware 08 Ohio 35 Georgia 10 Oklahoma 36 Hawaii 11 Oregon 37 Idaho 12 Pennsylvania 38 Illinois 13 Rhode Island 39 Indiana 14 South Carolina 40 Iowa 15 Tennessee 42 Kansas 16 Utah 44
Alabama 01 Nebraska 27 Arizona 03 New Hampshire 29 Arkansas 04 New Mexico 31 California 05 New York 32 Colorado 06 North Carolina 33 Connecticut 07 North Dakota 34 Delaware 08 Ohio 35 Georgia 10 Oklahoma 36 Hawaii 11 Oregon 37 Idaho 12 Pennsylvania 38 Illinois 13 Rhode Island 39 Indiana 14 South Carolina 40 Iowa 15 Tennessee 42 Kansas 16 Utah 44
Arizona 03 New Hampshire 29 Arkansas 04 New Mexico 31 California 05 New York 32 Colorado 06 North Carolina 33 Connecticut 07 North Dakota 34 Delaware 08 Ohio 35 Georgia 10 Oklahoma 36 Hawaii 11 Oregon 37 Idaho 12 Pennsylvania 38 Illinois 13 Rhode Island 39 Indiana 14 South Carolina 40 Iowa 15 Tennessee 42 Kansas 16 Utah 44
Arkansas 04 New Mexico 31 California 05 New York 32 Colorado 06 North Carolina 33 Connecticut 07 North Dakota 34 Delaware 08 Ohio 35 Georgia 10 Oklahoma 36 Hawaii 11 Oregon 37 Idaho 12 Pennsylvania 38 Illinois 13 Rhode Island 39 Indiana 14 South Carolina 40 Iowa 15 Tennessee 42 Kansas 16 Utah 44
California 05 New York 32 Colorado 06 North Carolina 33 Connecticut 07 North Dakota 34 Delaware 08 Ohio 35 Georgia 10 Oklahoma 36 Hawaii 11 Oregon 37 Idaho 12 Pennsylvania 38 Illinois 13 Rhode Island 39 Indiana 14 South Carolina 40 Iowa 15 Tennessee 42 Kansas 16 Utah 44
Colorado 06 North Carolina 33 Connecticut 07 North Dakota 34 Delaware 08 Ohio 35 Georgia 10 Oklahoma 36 Hawaii 11 Oregon 37 Idaho 12 Pennsylvania 38 Illinois 13 Rhode Island 39 Indiana 14 South Carolina 40 Iowa 15 Tennessee 42 Kansas 16 Utah 44
Connecticut 07 North Dakota 34 Delaware 08 Ohio 35 Georgia 10 Oklahoma 36 Hawaii 11 Oregon 37 Idaho 12 Pennsylvania 38 Illinois 13 Rhode Island 39 Indiana 14 South Carolina 40 Iowa 15 Tennessee 42 Kansas 16 Utah 44
Delaware 08 Ohio 35 Georgia 10 Oklahoma 36 Hawaii 11 Oregon 37 Idaho 12 Pennsylvania 38 Illinois 13 Rhode Island 39 Indiana 14 South Carolina 40 Iowa 15 Tennessee 42 Kansas 16 Utah 44
Georgia 10 Oklahoma 36 Hawaii 11 Oregon 37 Idaho 12 Pennsylvania 38 Illinois 13 Rhode Island 39 Indiana 14 South Carolina 40 Iowa 15 Tennessee 42 Kansas 16 Utah 44
Hawaii
Idaho
Illinois 13 Rhode Island 39 Indiana 14 South Carolina 40 Iowa 15 Tennessee 42 Kansas 16 Utah 44
Indiana 14 South Carolina 40 Iowa 15 Tennessee 42 Kansas 16 Utah 44
lowa 15 Tennessee 42 Kansas 16 Utah 44
Kansas 16 Utah 44
Kentucky 17 Vermont 45
Louisiana 18 Virginia 46
Maine 19 West Virginia 48
Maryland 20 Wisconsin 49
Massachusetts 21 Dist. of Columbia 51
Michigan 22 Philadelphia 52
Minnesota 23 Other 53
Mississippi 24

Line 41 - Balance of Tax

Subtract Line 40 from Line 39 and enter the result on Line 41.

Line 42 - Sheltered Workshop **Tax Credit**

Enter on Line 42 your Sheltered Workshop Tax Credit for the current year from Part IV, line 12 of Form GIT-317. See page 63 for how to request Form GIT-317 and instructions. Enclose a copy of Form GIT-317 with your return and retain a completed copy for your records.

Line 43 - Balance of Tax after Credit

Subtract Line 42 from Line 41 and enter the result on Line 43.

Line 44 - Use Tax Due on **Out-of-State Purchases**

If you were a New Jersey resident and you purchased items or services that were subject to New Jersey sales tax, you are liable for use tax at the rate of 7% of the purchase price if sales tax has not been paid. If sales tax has been collected out of State, use tax is only due if the tax was paid at a rate less than 7%, based on the difference.

For example:

- You purchased a computer for \$1,500 from a seller located outside of New Jersey and no sales tax was collected. Your use tax liability to New Jersey on this item is \$105 (\$1,500 \times .07 = \$105).
- On a trip to Maine you purchased an antique desk for \$4,000 and paid Maine sales tax at the rate of 5%. The difference, \$80 (2% of the purchase price), is due to New Jersey as use tax.

Individual taxpayers report and remit use tax by either completing and filing the Use Tax Return (Form ST-18) within 20 days after property is brought into New Jersey or by reporting any use tax due on Line 44 of their resident income tax return, Form NJ-1040.

Form ST-18 is provided in this booklet for your convenience (in the center of the booklet with other tax forms). You may photocopy Form ST-18 and use it to remit use tax throughout the year.



TAX TIP If you owe use tax and are remitting it with Form NJ-1040, compute the amount of use tax due as follows:

Step 1

Items or services costing less than \$1,000 each. If you know the amount of your purchases in this category, calculate the exact amount of use tax due by multiplying the amount of your purchases by 7% (.07). **OR**, if you have incomplete or inaccurate receipts for your purchases, you may use the Estimated Use Tax Chart to estimate the amount of use tax due

Note: Using the Estimated Use Tax Chart to determine the amount of use tax you report on Line 44 does not preclude the Division of Taxation from auditing your account. New Jersey does have access to records maintained by out-of-State businesses, and if additional tax is due, you may receive an assessment for the amount of use tax owed. plus applicable penalties and interest.

Step 2

Items or services costing \$1,000 or more each. You must calculate the exact

Estimated Use Tax Chart (for Step 1 computation only)		
If your New Jersey gross income is:	Use Tax	
up to \$15,000	\$ 7	
\$15,001 – \$30,000	22	
\$30,001 – \$50,000	32	
\$50,001 – \$75,000	42	
\$75,001 – \$100,000	53	
\$100,001 – \$150,000	67	
\$150,001 – \$200,000	85	
	26% (.000426) come, or \$247, never is less.	

amount of use tax due on all purchases in this category.

Step 3

Total use tax due. Add the amounts determined in Steps 1 and 2. Enter the result on Line 44, Form NJ-1040.

If you do not owe use tax, you must enter "0.00" on Line 44.

Line 45 - Penalty for **Underpayment of Estimated** Tax

To determine the amount of interest for the underpayment of estimated tax, complete Form NJ-2210, Underpayment of Estimated Tax by Individuals, Estates or Trusts. Enter on Line 45 the amount of interest due from line 19. Form NJ-2210. Be sure to fill in the oval below Line 45 and enclose Form NJ-2210 with your return. See "Estimated Tax" on page 14.

Line 46 - Total Tax and **Penalty**

Enter on Line 46 the total of Lines 43, 44, and 45.

Line 47 - Total New Jersey **Income Tax Withheld**

Enter on Line 47 the total New Jersey income tax withheld, as shown on your W-2, W-2G, and/or 1099 statement(s). All W-2 and 1099 statements must reflect your correct social security number Line 47 - Total New Jersey Income Tax Withheld - continued

for the withholdings to be credited. If the social security number is missing or incorrect, you must obtain a corrected statement. Only your employer/payer can issue or correct these forms. If you have not received a W-2 or 1099 form by February 15, or if the form you received is incorrect, contact your employer/payer immediately.

Form W-2. The W-2 must indicate the amount of New Jersey tax withheld and the "State" box must indicate that the tax withheld was New Jersey income tax. See sample W-2 on page 20. Enclose the state copy of each withholding statement (W-2, W-2G).

Do not include on Line 47 amounts withheld as New Jersey unemployment insurance/workforce development partnership fund/supplemental workforce fund contributions (shown on the W-2 as UI/WF/SWF, if combined, or UI, WF, and SWF if stated separately) or New Jersey disability insurance contributions (may be shown as DI). These are not New Jersey income tax withholdings and may not be used as credits on Line 47. See instructions for Lines 51 and 52 for more information on excess unemployment insurance/workforce development partnership fund/supplemental workforce fund contributions and/or disability insurance contributions.

Form 1099. Although most 1099 forms do not show state withholding, New Jersey income tax may have been withheld from income you received that was reported on Form 1099-R or 1099-MISC. Enter on Line 47 the total amount of New Jersey income tax withheld, if any, shown on those statements. Enclose the state copy of Form 1099-R or 1099-MISC with your return only if New Jersey income tax was withheld.

Line 48 - Property Tax Credit

If you satisfied the eligibility requirements (see page 31) and you did not claim a property tax deduction on Line 36c, you qualify for a property tax credit.

Do not complete Line 48 if:

- You claimed a property tax deduction on Line 36c; or
- Your gross income on Line 28, Form NJ-1040 is \$20,000 or less (\$10,000 if filing status is single or married/CU partner, filing separate return).

Note: If you are 65 years of age or older or blind or disabled, and you are not required to file Form NJ-1040 because your gross income on Line 28 is \$20,000 or less (\$10,000 if filing status is single or married/CU partner, filing separate return), and you satisfy the eligibility requirements, you qualify for a property tax credit in the amount of \$50 (\$25 if filing status is married/CU partner, filing separate return and you maintain the same residence as your spouse/civil union partner). See "Seniors or Blind/Disabled Persons" on page 32 before completing Line 48.

Line 49 - New Jersey Estimated Payments/Credit From 2007 Tax Return

Enter on Line 49 the total of:

- Estimated tax payments made for 2008 (See "Estimated Tax" on page 14)
- Credit applied from your 2007 tax return*
- Amount, if any, paid to qualify for an extension of time to file

*This is the amount of overpayment that you chose to carry forward on Line 56 of your 2007 NJ-1040 as a credit towards your income tax liability for 2008. If you received a refund check for 2007, do not enter the amount of that refund check on Line 49.

Payments Made Under Another Name or Social Security Number. If you

changed your name because of marriage/civil union, divorce/dissolution, etc., and you made estimated tax payments using your former name, enclose a statement with your return explaining all the payments you and/or your spouse/civil union partner made for 2008 and the name(s)

and social security number(s) under which you made payments.

If your spouse/civil union partner died during the year and any estimated payment(s) were made under the deceased spouse's/civil union partner's social security number and other payments were made under your social security number, you must enclose a statement with your return listing the social security numbers and the amounts submitted under each social security number.

Line 50 - New Jersey Earned Income Tax Credit

The New Jersey earned income tax credit is a credit for certain taxpayers who work and have earned income. The credit reduces the amount of tax you owe and may also give you a refund, even if you have no tax liability to New Jersey.

NOTE: You must file a New Jersey resident income tax return to receive a New Jersey earned income tax credit, even if you are not required to file a return because your gross income is below the minimum income filing threshold.

For tax year 2008, residents who are eligible and file for a Federal earned income credit can also receive a New Jersey earned income tax credit in the amount equal to 22.5% of the Federal benefit.

Use the Earned Income Tax Credit Worksheet on page 38 to calculate the amount of your New Jersey earned income tax credit for Line 50. If you asked the Internal Revenue Service to calculate your Federal earned income credit, fill in the first oval below Line 50. (Civil union couples should not fill in this oval even if one or both of you are eligible for a Federal credit and asked the IRS to calculate the amount. See the instructions on page 38.) The IRS will provide information regarding Federal earned income credit recipients to the Division of Taxation in October 2009. Please allow at least 4–6 weeks for the Division to process the information and issue a check for your New Jersey earned income tax credit.

Line 50 - Earned Income Tax Credit - continued

Part-Year Residents. If you were a New Jersey resident for only part of the taxable year, the amount of your New Jersey earned income tax credit must be prorated based upon the number of months you were a New Jersey resident. For this calculation 15 days or more is a month. Use this prorated figure on Line 50.

Civil Union Couples. If you are filing a joint return for New Jersey purposes, and either one or both of you are eligible and file for a Federal earned income credit, you might also be able to receive a New Jersey earned income tax credit. A civil union partner filing a separate return is not eligible for a New Jersey earned income tax credit.

The only way to determine if you are eligible for a New Jersey credit is to prepare a Federal return as if you were married, filing jointly and calculate the amount of the Federal earned income credit, if any, you would have been eligible to receive on a joint Federal return. Once you have determined the amount of the Federal credit you would have received as joint filers, you must use that amount on the Earned Income Tax Credit Worksheet to calculate your New Jersey credit. Be sure to fill in only the second oval below Line 50 indicating you are a civil union couple. You may be asked to provide documentation to substantiate your calculation of the Federal earned income credit you would have been eligible to receive if you had filed a joint Federal return.

UI/WF/SWF; DI Credit (Lines 51 and 52)

You may take credit for excess unemployment insurance/workforce development

Earned Income Tax Credit Worksheet

(Keep for your records)

partnership fund/supplemental workforce fund contributions and/or disability insurance contributions withheld by two or more employers. For 2008, the maximum employee unemployment insurance/ workforce development partnership fund/ supplemental workforce fund contribution was \$117.72, and the maximum employee disability insurance contribution was \$138.50. If you had two or more employers and you contributed more than the maximum amount(s), you must enclose a completed Form NJ-2450 with your return to claim the credit.

If any single employer withheld more than the maximum for either UI/WF/SWF (\$117.72) or disability insurance (\$138.50) contributions, enter only the maximum amount for that category on Form NJ-2450. You must contact the employer who withheld contributions in excess of the legal maximum for a refund.

All information on Form NJ-2450 must be substantiated by W-2 statements or the claim will be denied. The amounts of unemployment insurance/workforce development partnership fund/supplemental workforce fund contributions and

disability insurance contributions withheld must be reported separately on all W-2 statements. The employer's New Jersey taxpayer identification number **or** approved private plan number must also be shown. See sample W-2 on page 20.

Be careful when completing Form NJ-2450 and check that your W-2 verifies the information you provide. If all New Jersey Department of Labor and Workforce Development requirements are not met, your income tax credit must be denied. You must then refile your claim with the Department of Labor and Workforce Development using their Form UC-9A, "Employee's Claim for Refund of Excess Contributions." Once your income tax credit for excess unemployment insurance/workforce development partnership fund/supplemental workforce fund contributions and/or disability insurance contributions has been denied, it can only be claimed through the Department of Labor and Workforce Development.

Line 51 - Excess New Jersey UI/WF/SWF Withheld

Enter on Line 51 the excess unemployment insurance/workforce development partnership fund/supplemental workforce fund contributions withheld from Line 4 of Form NJ-2450. Enclose Form NJ-2450 with your return.

Line 52 - Excess New Jersey Disability Insurance Withheld

Enter on Line 52 the excess disability insurance withheld from Line 5 of Form NJ-2450. Enclose Form NJ-2450 with your return.



Line 53 - Total Payments and Credits

Add Lines 47 through 52 and enter the result on Line 53.

Amount You Owe or Overpayment (Lines 54 and 55)

Compare Lines 53 and 46.

- If Line 53 is less than Line 46, you have a balance due. Complete Line 54.
- If Line 53 is more than Line 46, you have an overpayment. Complete Line 55.

Line 54 - Amount You Owe

Subtract Line 53 (Total Payments/Credits) from Line 46 (Total Tax and Penalty) and enter the result on Line 54.

If you have a balance due, you may make a donation on Lines 57, 58, 59, 60, 61, and/or 62 by adding the amount of your donation to your payment.

Make your check or money order for the total amount payable to "State of New Jersey – TGI."

You may pay your 2008 New Jersey income taxes by electronic check (e-check) or credit card (Visa, American Express, MasterCard, or Discover). See "How to Pay" on page 12. Fill in the oval below Line 54 if you are paying by e-check or credit card. Do not send in the payment voucher if you pay your taxes by e-check or credit card.

Note: If the amount of tax you owe (Line 54) is more than \$400, you may want to increase your estimated payments or contact your employer for Form NJ-W4 to increase your withholdings to avoid future interest assessments.

Line 55 - Amount of Overpayment

Subtract Line 46 (Total Tax and Penalty) from Line 53 (Total Payments/Credits) and enter the result on Line 55.

Remember—

- If you are completing Schedules A, B, or C, see the following pages.
- If you are not required to file a New Jersey Resident Income Tax Return (Form NJ-1040) and you do not qualify for a New Jersey earned income tax credit, but you qualify for a tenant homestead rebate and a property tax credit, only file the tenant rebate application.
- If you are a tenant completing a 2008 homestead rebate application, Form TR-1040, see page 46.
- Do not staple, paper clip, or tape any documents to the tax return. Also do not staple or tape the return pages together.

Line 56 - Credit to Your 2009 Tax

Enter on Line 56 the amount of your overpayment that you wish to credit to your 2009 tax liability.

Contributions (Lines 57 - 62)

Whether you have an overpayment or a balance due, you may make a donation to any of the following funds:

- Endangered Wildlife Fund
- · Children's Trust Fund
- Vietnam Veterans' Memorial Fund
- Breast Cancer Research Fund, or
- U.S.S. New Jersey Educational Museum Fund.

You may also make a donation to one of the following funds on Line 62:

- Drug Abuse Education Fund (01); or
- Korean Veterans' Memorial Fund (02);
 or
- Organ and Tissue Donor Awareness Education Fund (03); or
- NJ-AIDS Services Fund (04); or
- Literacy Volunteers of America –
 New Jersey Fund (05); or
- New Jersey Prostate Cancer Research Fund (06); or
- World Trade Center Scholarship Fund (07); or



• New Jersey Veterans Haven Support Fund

For more information on the funds, see page 5.

Indicate the amount you want to contribute by checking the appropriate box(es) or entering any amount you wish to contribute.

If you are making a donation on Line 62, also enter the code number (01, 02, 03, 04, 05, 06, 07, or 08) for the fund of your choice. For your convenience, "0" is already entered.

The amount you donate will reduce your refund or increase your balance due. Be sure to enter an amount when making a contribution.

If you are making a donation on Line 57, 58, 59, 60, 61, and/or 62, and you have a balance due, increase the amount of your payment by the amount you wish to contribute. If you are paying your tax due by check and including a donation, your check or money order must be made out to "State of New Jersey – TGI," not to the charity or charities you selected. Your donation will be deposited in the appropriate fund(s) when your return is processed.

Line 63 - Total Deductions From Overpayment

Add any amounts on Lines 56, 57, 58, 59, 60, 61, and/or 62. Enter the result on Line 63.

Line 64 - Refund

Subtract Line 63 from Line 55 (Overpayment). Enter the result on Line 64. This is the amount of your refund.

Schedule A - Taxes Paid to Other Jurisdiction

Requirements. As a New Jersey resident, you may be eligible for a tax credit against your New Jersey income tax if you have income from sources outside New Jersey. To qualify, your income must be subject to both the New Jersey income tax and the income or wage tax imposed by another jurisdiction outside of New Jersey for the same year. For this purpose, "jurisdiction" means any state of the United States or political subdivision of such state, including the District of Columbia. Pennsylvania residents see page 41. No credit is permitted for taxes paid to the U.S. Government, Canada, Puerto Rico, or any foreign country or territory.

To receive the credit for taxes paid to another jurisdiction you must:

- Complete Schedule A in its entirety.
 You may be required to complete more than one Schedule A in certain situations. See below.
- 2. Enclose Schedule A(s) with your NJ-1040 income tax return.

Completing More Than One Schedule A.

You must complete a separate Schedule A for each jurisdiction for which you are claiming a credit. You must also complete a separate Schedule A for each tax imposed by a jurisdiction.

- Two or more jurisdictions (i.e., a state and political subdivision(s) therein) impose tax on the same income. For example, when both a state and a city within that state tax the same income, you may have to complete and enclose a separate Schedule A for each jurisdiction (see "Same Income Taxed by More Than One Jurisdiction" on this page).
- Different jurisdictions impose tax on different income. For example, if you had wages from State A and a gain from the sale of property from State B, you must complete a separate Schedule A for each state.

• Same jurisdiction imposes more than one type of tax. For example, if you had wages and business income from a city that imposes both a wage tax and a different tax on business income, you must complete one Schedule A for the wage tax and a separate Schedule A for the tax on business income.

Property Tax Deduction/Credit (Worksheet F). Schedule A provides taxpayers who are eligible for a property tax benefit with a method for calculating the credit for taxes paid to another jurisdiction both with and without the property tax deduction. If you are eligible to receive a property tax deduction/credit you must complete Schedule A for each jurisdiction for which you are claiming a credit for taxes paid. Then you must complete Worksheet F on page 42 to determine whether you receive a greater benefit from claiming the property tax deduction or taking the property tax credit.

If you are claiming a credit for taxes paid to another jurisdiction but you are not eligible for a property tax benefit (see page 31 for eligibility requirements), only complete Column B of Schedule A. Enter the amount from Line 9, Column B on Line 40, Form NJ-1040. Make no entry on Lines 36c or 48, Form NJ-1040.

Line 1 - Income Actually Taxed by Other Jurisdiction

Enter on Line 1 the amount of income you received during the year which was actually taxed by the other jurisdiction. Also enter the name of the taxing jurisdiction in the space provided. The amount on Line 1 must be the amount of income which was actually taxed by the other jurisdiction. This means the gross income after adjustments have been made by the other jurisdiction but before personal exemptions and standard and/or other itemized deductions are subtracted. Any income included on Line 1 of Schedule A must also be included on Line 2 since to be eligible for the credit, the income must be taxed by both New Jersey and the other jurisdiction.

Include on Line 1 only amounts properly taxable by the other jurisdiction. In

general, this includes compensation for services performed; net profits from a business, trade, or profession carried on in the other jurisdiction; S corporation income allocated to the other jurisdiction; or income or gains from the ownership or sale of real or personal property in the other jurisdiction.

Amounts received as interest, dividends, gains on sale of securities, and other income from intangible personal property such as savings accounts, stocks, bonds, and other securities, cannot be included on Line 1 unless (1) the income was derived from a business, trade, or profession carried on in the other jurisdiction, or (2) you are required to and file a resident return with the other jurisdiction as well as with New Jersey and report the income on both returns.

Do **not** include on Line 1:

- Income which is not subject to New Jersey income tax (even though the item(s) may be subject to tax by the other jurisdiction, e.g., unemployment compensation).
- Income which has been excluded or deducted in arriving at the income actually taxed in the other jurisdiction.
 Items such as IRA and Keogh contributions, employee business expenses, moving expenses, and alimony, if allowed as adjustments to income, would have been deducted from gross income.
- Income subject to tax by any foreign country, U.S. possession, or territory.
- If you are required to file a resident return in the other jurisdiction, any amount of S corporation income allocated to New Jersey.

Same Income Taxed by More Than One Jurisdiction. Income can only be reported once on Schedule A. When you pay tax to two jurisdictions on the same income, and the amount of income taxed by each jurisdiction is the same, complete only *one* Schedule A. When you pay tax to two jurisdictions on the same income and the amount of income taxed by each jurisdiction differs, you may be eligible to claim two credits. The first credit is

Schedule A - continued

based on the amount of income taxed by both jurisdictions, and the second credit is based only on the difference between the amounts taxed by the two jurisdictions.

For example, New Jersey taxed \$150,000 in business income of a business in city Y located in state Z. Both city Y and state Z taxed the business income. If state Z imposed \$8,200 tax on \$120,000 of income, and city Y imposed \$5,600 tax on \$140,000 of income, complete two Schedule As. Line 1, Schedule A of the first credit calculation will be \$120,000 (the amount of income taxed by both city Y and state Z). To determine the credit available on the \$120,000 which was jointly taxed, add together and enter in Box 9a, Line 9 the taxes paid to state Z (\$8,200) and the portion of the city Y tax on \$120,000 (\$4,800). (Do not use \$5,600 for the amount of city Y tax, since that is the tax paid on \$140,000 of income.) Compare the allowable credit calculated on Line 8, Schedule A to the amount in Box 9a (\$13,000). The credit allowed is the lesser of Line 8 or Box 9a. For the second Schedule A, the amount on Line 1 is \$20,000. This is the difference between the amount taxed by both city Y and state Z (\$120,000) on which a credit has already been calculated, and the amount taxed by city Y (\$140,000).

Note: When calculating the credit for income taxed by more than one jurisdiction and the actual tax paid to the other jurisdiction is less than the allowable credit, enter on Line 9, Box 9a of each Schedule A only the tax paid on the amount of income entered on Line 1. In the example above, Line 9, Box 9a of the second Schedule A would show \$800, the tax paid to city Y on \$20,000 of income, not \$5,600, the tax paid on \$140,000 of income.

Income From New York. New Jersey residents working in or earning taxable income from New York are often taxed on an amount less than their actual income earned in New York due to the many allowable New York income tax adjustments. New York determines the rate (% of tax) that will be imposed by including all the income earned as if the taxpayer was a resident. New York then

Note: New Jersey does not require that a copy of the income tax return(s) filed with the other jurisdiction(s) be enclosed with Form NJ-1040. However, you should retain complete copies of any returns filed with other jurisdiction(s). If your return is audited, you will be asked to provide:

- a) A complete copy of the income tax return(s) filed with the other jurisdiction(s) if one was filed or required to be filed. If you filed electronically in the other jurisdiction, a copy of the Electronic Filing Income Tax Return along with schedules, worksheets, etc. which establish the nature and source of the income being taxed by the other jurisdiction must be submitted.
- b) If you participated in a composite return filed in another jurisdiction, you must submit a statement, on the filing entity's letterhead, that lists the jurisdiction, your share of the gross income taxed by the other jurisdiction, and your share of the tax paid.
- c) If no return is required to be filed with the other jurisdiction, you must submit the following as applicable:
 - W-2 which lists the wage taxes paid and the name of the taxing jurisdiction.
 - A statement from the business entity which filed a tax return based on income that lists your share of the gross income taxed by the other jurisdiction, the name of the tax, and your share of the tax paid.

computes the percentage of the New York source income by dividing the New York State income by the Federal income (worldwide income). The percentage is then multiplied by the total calculated tax liability, as if a resident, to determine the actual tax liability of the nonresident. When claiming credit for taxes paid to New York, Line 1, Schedule A of the NJ-1040 should reflect the "New York State Amount" actually taxed by New York from the New York IT-203. Certain adjustments may be necessary to determine the income actually taxed by New York State.

For New Jersey residents subject to the New York State income tax on lump-sum distributions, separate Schedule A calculations for taxes paid to New York State on first the ordinary income and second on taxes paid to New York State on the lump-sum distribution should be made to arrive at the total credit for taxes paid. Both Schedule As must be enclosed with your return.

Income From Pennsylvania. As a result of the Reciprocal Personal Income Tax Agreement between the Commonwealth of Pennsylvania and the State of New Jersey, compensation paid to New Jersey

residents employed in Pennsylvania is not subject to the Pennsylvania income tax. Compensation means salaries, wages, tips, fees, commissions, bonuses, and other remuneration received for services rendered as an employee.

You may not claim a credit on Schedule A for taxes paid to Pennsylvania on compensation earned in Pennsylvania because these earnings are not subject to tax in Pennsylvania. If Pennsylvania income tax was withheld from your wages, you must file a Pennsylvania return to obtain a refund. To stop the withholding of Pennsylvania income tax, complete a Pennsylvania Employee's Statement of Nonresidence in Pennsylvania and Authorization to Withhold Other State's Income Tax (Pennsylvania Form REV-420) and give it to your employer. You may obtain Form REV-420 from the Pennsylvania Department of Revenue.

The Reciprocal Agreement covers compensation only. If you are self-employed or receive other income (for example, gain from sale of property) which is taxable in both states, you may claim a credit for taxes paid to Pennsylvania on that income by completing Schedule A.

Schedule A - continued

Worksheet F Which Property Tax Benef	it to	Use			
		COLUMN A		COLUMN B	
Tax. Enter amounts from Line 7, Schedule A, Columns A and B here	1.		1.		
Credit for Taxes Paid to Other Jurisdiction. Enter amounts from Line 9, Schedule A, Columns A and B here. If you completed more than one Schedule A, enter the total of all Line 9 amounts (Columns A and B) in the corresponding column	2.		2.		
3. Balance of Tax Due. Subtract line 2 from line 1 in each column	3.		3.		
4. Subtract line 3, Column A from line 3, Column B and enter result here			4.		
5 Is the line 4 amount \$50 or more (\$25 if filing status is married/CU partner fili	na sa	parata raturn and you	maint	oin the same resi	

5. Is the line 4 amount \$50 or more (\$25 if filing status is married/CU partner, filing separate return and you maintain the same residence as your spouse/civil union partner)?

Yes. You receive a greater tax benefit by taking the Property Tax Deduction. Make the following entries on Form NJ-1040.

Form NJ-1040 Enter amount from:

Line 36c Line 5, Column A, Schedule A

Line 37 Line 6, Column A, Schedule A

Lines 38 and 39 Line 7, Column A, Schedule A

Line 40 Line 2, Column A, Worksheet F

Line 48 Make no entry

No. You receive a greater tax benefit from the Property Tax Credit. (Part-year residents, see instructions on page 9 before answering "No.") Make the following entries on Form NJ-1040.

Form NJ-1040 Enter amount from:
Line 36c Make no entry

Line 37 Line 6, Column B, Schedule A
Lines 38 and 39 Line 7, Column B, Schedule A
Line 40 Line 2, Column B, Worksheet F

Line 48 \$50 (\$25 if filing status is married/CU partner, filing separate return and you maintain the

same residence as your spouse/civil union partner). **Part-year residents,** see instructions on page 9.

Income From Philadelphia or Other Pennsylvania Municipalities. The

Reciprocal Agreement does not apply to the wage or income tax imposed and collected by the City of Philadelphia or any other municipality in Pennsylvania. Therefore, income subject to both New Jersey income tax and any municipal wage or income tax may be included on Line 1, Schedule A.

The amount of income taxable to Philadelphia is sometimes different than the New Jersey State wages figure on the W-2 statement. To determine the proper amount of income to place on Line 1 of Schedule A of the NJ-1040, you must divide the wage tax deducted from your pay by the Philadelphia tax rate as follows:

Philadelphia Wage Tax Paid
Philadelphia Wage Tax Rate

= Line 1, Sched. A

Do not report at Line 1 an amount that is more than the amount reported at Line 14, NJ-1040 as Philadelphia wages.

Sole Proprietorship or Partnership Income From Philadelphia. If you are a sole proprietor or partner in a partnership whose income is subject to Pennsylvania income tax and Philadelphia Business Privilege Tax and Net Profits Tax, you must consider the taxes paid (based on income) to all jurisdictions when calculating the credit. The Philadelphia Business Privilege Tax imposes two taxes, one based on income and one based on gross receipts. Only the tax imposed based on income qualifies for the credit calculation.

S Corporation Income. If you paid income taxes or wage taxes to another jurisdiction on your S corporation income and that income is also taxed in New Jersey for the same tax year, you may be

eligible for a credit. No credit is allowed, however, for tax imposed by another jurisdiction on S corporation income which is allocated to New Jersey. Nor is a credit allowed for the amount of any taxes paid or accrued on or measured by profits or income imposed on or paid on behalf of a person other than you, whether or not you may be held liable for the tax. In addition, you may not claim a credit against New Jersey tax attributable to distributions. Distributions that are taxable to you as dividends or gains from disposition of property are intangible income and not subject to tax in the other jurisdiction.

Line 2 - Income Subject to Tax by New Jersey

Enter on Line 2 the amount of income reported on Line 28, Form NJ-1040 (New Jersey Gross Income).

Schedule A - continued

Line 3 - Maximum Allowable Credit Percentage

Divide Line 2 into Line 1 and enter the percentage on Line 3. Carry your results to seven (7) decimal places, rounding up if the seventh place is 5 or more (i.e., .2412378 becomes 24.1238%). Since Line 1 can never be more than Line 2, the result will be 100% or less.

If you are not eligible to claim a property tax deduction or credit, only complete Column B to determine your credit for taxes paid to other jurisdictions. Total the amounts from Line 9, Column B of all Schedule As completed and enter that amount on Line 40, Form NJ-1040. Make no entry on Lines 36c or 48, Form NJ-1040.

Line 4 - Taxable Income

For each column, enter on Line 4 the amount of your taxable income from Line 35, Form NJ-1040.

Line 5 - Property Tax and Deduction

If you were a qualified homeowner or tenant during the tax year, you may be eligible for a property tax deduction **or** property tax credit. See instructions on page 31 to determine if you qualify. If you qualify, enter in Box 5a your property taxes (or 18% of rent) due and paid during 2008 on your qualified residence from Line 36a, Form NJ-1040. Enter on Line 5 the amount in Box 5a or \$10,000, whichever is less

Married/CU Partner, Filing Separate

Return. If your filing status is married/ CU partner, filing separate return and you and your spouse/civil union partner maintain the same principal residence, enter on Line 5 the amount in Box 5a or \$5,000, whichever is less

Property Tax Reimbursement (Senior Freeze) Applicants. If you are eligible for a property tax reimbursement for 2008, complete that application before continuing.

If you file your application on Form PTR-1, enter in Box 5a the amount of

your **2007 property taxes** as reported on Line 14 of your 2008 Property Tax Reimbursement Application, Form PTR-1. (For mobile home owners this is 18% of 2007 site fees.)

If you file your application on Form PTR-2, enter in Box 5a the amount of your base year property taxes as reported on Line 11 of your 2008 Property Tax Reimbursement Application, Form PTR-2. (For mobile home owners this is 18% of base year site fees.)

Note: If you owned your home with someone other than your spouse/civil union partner or if your home consists of more than one unit, the amount of property taxes you report must reflect your percentage of ownership or the proportionate share of property taxes for the unit you occupy as your principal residence.

Line 6 - New Jersey Taxable Income

For each column, subtract Line 5 from Line 4 and enter the result on Line 6.

Line 7 - Tax on Line 6 Amount

For each column, enter on Line 7 the amount of tax due on the income entered on Line 6. Use the Tax Table on page 53 or the Tax Rate Schedules on page 62 to calculate the amount of tax due.

If you are not eligible for a property tax benefit, and you are completing only Column B of Schedule A, the amount on Line 7, Column B should be the same as the amount you entered on Line 38, Form NJ-1040.

Line 8 - Allowable Credit

For each column, multiply the amount on Line 7 by the percentage on Line 3 and enter the result on Line 8.

Line 9 - Credit for Taxes Paid to Other Jurisdiction

Enter in Box 9a the total amount of income or wage tax paid to the other jurisdiction(s) on the amount of income shown on Line 1. Enter the total tax liability to the other jurisdiction from the

other jurisdiction's tax return. If the other jurisdiction does not require the filing of a tax return, Box 9a of Schedule A may be the taxes withheld for the jurisdiction.

If you adjusted the income on Line 1 of this Schedule A because you had income taxed by more than one jurisdiction, enter only the tax paid on the adjusted amount shown on this Schedule (see example on page 41).

For each column, enter on Line 9 the lesser of Line 8, Allowable Credit, or the amount in Box 9a, amount of income or wage tax paid to the other jurisdiction(s) on the income shown on Line 1, Schedule A.

If you are eligible for a property tax deduction or credit, complete Worksheet F on page 42. Part-year residents see instructions on page 9.

If you are not eligible for a property tax deduction or credit, enter the amount from Line 9, Column B, Schedule A on Line 40, Form NJ-1040 and make no entry on Lines 36a - c or Line 48, Form NJ-1040. If you completed more than one Schedule A, total the amounts from Line 9, Column B of all Schedule As and enter on Line 40.

For more information on claiming a credit for taxes paid to another jurisdiction, refer to Tax Topic Bulletins GIT-3W, Credit for Taxes Paid to Other Jurisdictions (Wage Income), and GIT-3B, Credit for Taxes Paid to Other Jurisdictions (Business/Nonwage Income).

Schedule B - Disposition of Property

Your portion of the gain or loss derived from the disposition of property owned by a sole proprietorship, partnership, an estate or trust or, in general, an S corporation is reportable as net profits from business on Line 17, distributive share of partnership income on Line 20, income from estates and trusts on Line 25, or net pro rata share of S corporation income on Line 21. For information regarding grantor trusts, see the reporting instructions for Line 25 on page 26.

Schedule B - continued

Use Schedule B to report all other capital gains and income from the sale or exchange of any property. In arriving at your gain, you may deduct expenses of the sale and your basis in the property. The basis to be used for computing gain or loss is the cost or adjusted basis determined for Federal income tax purposes.

New Jersey income tax law has uncoupled from certain changes in Federal depreciation and expense deduction limits. A New Jersey depreciation adjustment may be required for assets placed in service on or after January 1, 2004. Complete the Gross Income Tax Depreciation Adjustment Worksheet GIT-DEP to calculate the adjustment.

The New Jersey allowable IRC Section 199 deduction must be calculated on Form 501-GIT, Domestic Production Activities Deduction. The result should be taken into consideration in calculating the gain or loss on disposition of applicable property. Form 501-GIT can be found on the Division's Web site (www.state.nj.us/treasury/taxation/).

partnership, a sole proprietorship, or an S corporation which sold or disposed of virtually all of its assets in conjunction with the *complete liquidation* of the entity, then your portion of the gain or loss from the entity's sale or disposition of its assets must be reported as net gains or income from the disposition of property.

If you sold an interest in a partnership, a sole proprietorship, or rental property, you may be required to use a New Jersey adjusted basis. If you sold shares in an S corporation, you **must** use your New Jersey adjusted basis. The gain or loss from your sale or liquidation of a sole proprietorship, a partnership interest, or shares of S corporation stock must be reported as net gains or income from disposition of property on Schedule B.

For information on calculating your New Jersey adjusted basis and your New Jersey reportable gain or loss, refer to rules N.J.A.C. 18:35-1(c)5 (trade or business property), 18:35-1.3(d)2 (partnerships),

or 18:35-1.5(k) (S corporations) and Tax Topic Bulletin GIT-9P, *Income From Partnerships*, or GIT-9S, *Income From S Corporations*.

All gains derived from installment sales must be reported in the same year as reported for Federal income tax purposes. If the New Jersey basis differs from the Federal basis, a New Jersey installment sale calculation must be made and the New Jersey gain must be reported.

If the spaces provided are not sufficient, enclose a statement with the return listing any additional transactions along with Schedule B.

Sale of a Principal Residence. If you sell your principal residence, you may qualify to exclude up to \$250,000 (\$500,000 for certain married/civil union couples filing a joint return) of any gain from your income. Capital gain is computed in the same manner as for Federal income tax purposes. Any amount that is taxable for Federal purposes is taxable for New Jersey purposes.

You can claim the exclusion if, during the 5-year period ending on the date of the sale, you have:

- 1. Owned the home for at least 2 years (the ownership test); **and**
- 2. Lived in the home as your principal residence for at least 2 years (the use test).

NOTE: If you owned and used the property as your principal residence for less than 2 years, and you qualify for a reduced exclusion for Federal purposes, you may claim a reduced exclusion for New Jersey purposes.

You can exclude up to \$250,000 (\$500,000 for certain married/civil union couples filing a joint return) of gain from the sale of your principal residence if **both 1 and 2** below apply.

 Neither you nor your spouse/civil union partner if filing a joint return is excluding gain from the sale of another home. 2. You or your spouse/civil union partner if filing a joint return owned and lived in the home for periods adding up to at least 2 years within the 5-year period ending on the date of sale.

If you are a married/civil union couple, filing a joint return, **both** you and your spouse/civil union partner must meet the use test to qualify for the \$500,000 exclusion.

If only one spouse/civil union partner meets the ownership and use tests, the qualified spouse/civil union partner can exclude up to \$250,000 of the gain when filing either a joint return or a married/CU partner, filing separate return.

You cannot exclude the gain on the sale of your principal residence if, during the 2-year period ending on the date of the sale, you sold another home at a gain and excluded all or part of that gain. If you cannot exclude the gain, you must include it in your income and complete Schedule B. However, you can claim a reduced exclusion if you sold the home due to a change in health or place of employment and you qualify for a reduced exclusion for Federal purposes.

Line 1 - List of Transactions

List at Line 1, Schedule B any New Jersey taxable transaction(s) as reported on your Federal Schedule D, indicating the gain or loss for each transaction in Column f. In listing the gain or loss on disposition of rental property, the New Jersey adjustment from the Gross Income Tax Depreciation Adjustment Worksheet GIT-DEP, Part 1, line 6 must be taken into consideration. Be sure to retain the completed worksheet for your records. See page 63 for how to request Worksheet GIT-DEP and instructions.

Do not include gains or losses from the sale of exempt obligations. For more information on tax-exempt obligations, request Tax Topic Bulletin GIT-5, *Exempt Obligations*.

The Gross Income Tax Act does not distinguish between active and passive losses, nor does it authorize carryback or

Schedule B - continued

carryforward of such losses. You may deduct Federal passive losses in full in the year incurred against any gain within the **same category** of income, but only in the year that it occurred.

Line 2 - Capital Gains Distributions

Enter on Line 2 the total amount of all capital gains distributions from your Form 1099-DIV(s) or similar statement(s). Do not include capital gains from a "New Jersey Qualified Investment Fund" which are attributable to qualified exempt obligations or gains from mutual funds to the extent attributable to Federal obligations. For more information

on "New Jersey Qualified Investment Funds," see page 21.

Line 3 - Other Net Gains

Enter on Line 3 the total amount of net gains or income less net losses from disposition of property not included on Lines 1 or 2 of Schedule B.

Line 4 - Net Gains

Enter on Line 4 the total of the amounts listed on Line 1, Column f and Lines 2 and 3, netting gains with losses. Enter this amount on Line 18, Form NJ-1040. If the netted amount is a loss, enter zero here and make no entry on Line 18, Form NJ-1040.

Schedule C - Rents, Royalties, Patents, and Copyrights

Your portion of net gains or losses derived from rents, royalties, patents, and copyrights from property owned by a sole proprietorship, partnership, an estate or trust or, in general, an S corporation is reportable as net profits from business on Line 17, distributive share of partnership income on Line 20, income from estates and trusts on Line 25, or net pro rata share of S corporation income on Line 21. For information regarding grantor trusts see the reporting instructions for Line 25 on page 26.

Assembling Your Return

Be sure to check the following before mailing your completed return:

- Check your math.
- **Sign and date your return.** Both spouses/civil union partners must sign a joint return.
- Homestead Rebate Application (for tenants only), Form TR-1040. Be sure to provide all the information required on the application, including your gross income and total rent. An incomplete application may delay your rebate.
- Enclose all supporting documents and schedules with the return including:
 - -- W-2(s)
 - 1099-R(s) and 1099-MISC(s) that indicate NJ withholdings
 - If applicable, New Jersey Form(s): TR-1040, Schedules A, B, & C, NJ-630, NJ-2210, NJ-2440, NJ-2450, GIT-317, Schedule NJK-1 (or copy of Federal Schedule K-1, Form 1065), Schedule NJ-K-1 (or copy of Federal Schedule K-1, Form 1120S), Schedule NJK-1, Form NJ-1041 (or copy of Federal Schedule K-1, Form 1041)
 - Proof of age and/or disability the first time you claim the exemption(s) on your return and/or tenant homestead rebate application
 - Copy of your New Jersey Certificate of Domestic Partnership the first time you claim the exemption on your return
 - Copy of Federal tax return to document income below the minimum filing threshold for the entire year for a part-year resident
 - If applicable, copy of Federal Form(s):

Schedule B or Schedule 1 for interest over \$1,500 Schedule C, C-EZ, or F for business income Form 2106 for employee business expenses Form 3903 for moving expenses

Form 4868 for filing under a Federal extension Form 8283 for Qualified Conservation Contributions Form 8853 for Archer MSA contributions

- **Balance due.** Complete the Payment Voucher, Form NJ-1040-V, and return it with your payment if paying by check or money order. Write your social security number on your check or money order. If paying by e-check or credit card, do not include the payment voucher.
- Use the large envelope to mail Form NJ-1040 and/or TR-1040 with related enclosures, payment voucher, and check or money order. On the flap of the large envelope you will find three address labels. Choose the label that applies.
- **Keep a copy** of your return and all supporting documents or schedules.

2008 Schedules A, B, and C

Schedule C - continued

Use Schedule C to report all other net gains or income less net losses from rents, royalties, patents, and copyrights.

New Jersey income tax law has uncoupled from certain changes in Federal depreciation and expense deduction limits. A New Jersey depreciation adjustment may be required for assets placed in service on or after January 1, 2004. Complete the Gross Income Tax Depreciation Adjustment Worksheet GIT-DEP to calculate the adjustment.

The New Jersey allowable IRC Section 199 deduction must be calculated on Form 501-GIT, Domestic Production Activities Deduction. The result should be taken into consideration in calculating the net gain, income, or loss resulting from the rental of applicable property. Form 501-GIT can be found on the Division's Web site (www.state.nj.us/treasury/taxation/).

The Gross Income Tax Act does not distinguish between active and passive losses, nor does it authorize carryback or carryforward of such losses. Thus, you may deduct Federal passive losses in full in the year incurred against any gain within the **same category** of income.

If the spaces provided are not sufficient, enclose a statement with the return listing any additional property and income along with Schedule C.

Line 1 - List of Property and Income

List at Line 1, Schedule C the kind of property and the net income or loss from each property. For rentals, in listing the income or loss for each rental property as determined on your Federal Schedule E, the New Jersey adjustments from the Gross Income Tax Depreciation Adjustment Worksheet GIT-DEP, Part 1, lines 4 and 5 must be taken into consideration.

Be sure to retain the completed worksheet for your records. See page 63 for how to request Worksheet GIT-DEP and instructions.

In listing New Jersey income or loss, the New Jersey allowable IRC Section 199 deduction must be taken into consideration, if applicable. Information regarding the New Jersey limitations and calculations can be found on the Division's Web site (www.state.nj.us/treasury/taxation/).

Line 2 - Totals

Add the amounts in each column and enter the totals on Line 2.

Line 3 - Net Income

Add the amounts listed on Line 2 in columns b, c, d, and e. Enter the total on Line 3, netting gains with losses. Enter this amount on Line 22, Form NJ-1040. If the netted amount is a loss, enter zero here and make no entry on Line 22, Form NJ-1040.

2008 Tenant Homestead Rebate Application

How to Apply for the Homestead Rebate

How you apply for the homestead rebate is determined by whether you were a homeowner or a tenant on October 1, 2008. Homeowners and tenants file different applications.

Tenants. The application for the tenant rebate, Form TR-1040, is contained in this booklet. Those who rented and occupied a home in New Jersey that was their principal residence on October 1, 2008, and who meet the other requirements below are eligible.

Homeowners. Applications for the homeowner rebate are expected to be mailed at the end of April, and homeowners will apply either online or by phone. Homeowners do not use the application in this booklet. Residents who owned, occupied, and paid property taxes on a home in New Jersey that was their principal residence on October 1, 2008,

and who meet certain income limits are eligible. Rebate amounts and qualifications for eligibility are subject to restrictions due to State budgetary constraints.

The State Budget for fiscal year 2009 imposed restrictions on rebate eligibility and amounts. Under those limitations, for tax year 2007 (rebates paid in 2008) only homeowners whose New Jersey gross income was \$150,000 or less and who met the other qualifications were eligible. For tax year 2008 (rebates to be paid in 2009), those restrictions may or may not apply. Information on 2008 rebate eligibility and amounts will not be available until the State Budget for fiscal year 2010 has been adopted.

Note: If you were a homeowner for part of the year, but your principal residence on October 1, 2008, was a dwelling that you rented, you are not eligible for a homeowner rebate but may be eligible for a homestead rebate as a tenant. See below.

Tenant Eligibility

To be eligible for a New Jersey homestead rebate as a tenant:

- You must have rented and occupied a home in New Jersey that was your principal residence on October 1, 2008; and
- Your gross income for the entire year must have been \$100,000 or less (see Note under Line 11, Total Gross Income, on page 49); and
- Your principal residence must be subject to local property taxes, and property taxes must have been paid on that residence through rent; and
- Your dwelling unit must contain its own separate kitchen and bath facilities; and
- If you are filing Form NJ-1040, you must file the tenant homestead rebate application (Form TR-1040) and the NJ-1040 by April 15, 2009, or if you

Tenant Eligibility - continued

are filing the NJ-1040 under an extension, by the extended due date. If you are filing only Form TR-1040, see "Rebate Only Filers" below.

Rebate Only Filers. A tenant who is not required to file a New Jersey income tax return (because of income below the minimum filing threshold) and meets the qualifications for a tenant homestead rebate may file only Form TR-1040 to claim a rebate. It is not necessary to file the NJ-1040 along with the tenant **rebate application.** These residents have until November 2, 2009, to file Form TR-1040.

Part-Year Residents. A part-year resident who rented a principal residence on October 1, 2008, and meets all the eligibility requirements qualifies for a tenant rebate. Part-year residents must enter their full-year income from all sources on Line 9 of Form TR-1040

TAX TIP Married/CU Partner, Filing Separate Return.

If your filing status is married/CU partner, filing separate return and you maintain the same principal residence as your spouse/civil union partner, you must combine your gross income with your spouse's/civil union partner's gross income when applying for the rebate. Neither you nor your spouse/civil union partner can receive more than one-half of the rebate that you would receive if you filed a joint return. Both you and your spouse/civil union partner must file Form TR-1040 to be eligible to receive up to one-half of the rebate.

Principal Residence. A principal residence means a homestead, actually and continually occupied as your permanent residence. No rebate will be granted for a vacation home or a "second home."

Mobile Homes. If you own or rent a mobile home which is located in a mobile home park, you are considered a tenant for purposes of applying for the rebate. For more information on mobile homes. contact the Division's Customer Service Center.

Condominiums and Co-ops. If you rent a condominium unit or a unit in a cooperative housing complex, you are considered a tenant for purposes of applying for the rebate. If you are a resident shareholder of a cooperative housing complex or you own a condominium and you pay property taxes on your unit, you are considered a *homeowner* for purposes of applying for the rebate.

Continuing Care Communities. If you are a resident of a continuing care retirement community and your continuing care contract requires you to bear the proportionate share of property taxes attributable to your unit, you are considered a homeowner for purposes of applying for the rebate.

TAX TIP Homeowners should not file the rebate application in this booklet. Applica-

tions for the homeowner rebate are expected to be mailed at the end of April. For more information on whether you are considered a homeowner or a tenant, contact the Division's Customer Service Center

Rebate Amount

The Division of Taxation will calculate the amount of your rebate based on the information you provide. The amount of your rebate is determined by your income, filing status, and whether you were age 65 or older or eligible to claim an exemption as blind or disabled for tax year 2008. Rebate amounts and qualifications for eligibility are subject to restrictions due to State budgetary constraints.

The State Budget for fiscal year 2009 imposed restrictions on homestead rebate eligibility and amounts. Under those limitations, for tax year 2007 (rebates paid in 2008), eligible tenants who were age 65 or older or disabled received rebates ranging from a minimum of \$160 up to a maximum of \$860, and eligible tenants under age 65 and not disabled received rebates of \$80. For tax year 2008 (rebates to be paid in 2009), those restrictions may or may not apply. Information on 2008

rebate eligibility and amounts will not be available until the State Budget for fiscal year 2010 has been adopted.

Seniors or Blind/Disabled Persons. If you (or your spouse/civil union partner if filing a joint return) were 65 years of age or older or blind or disabled on the last day of the tax year, and your gross income on Line 28 is \$20,000 or less (\$10,000 if filing status is single or married/CU partner, filing separate return), and you are eligible for a property tax credit in the amount of \$50, (\$25 if filing status is married/CU partner, filing separate return and you maintain the same residence as your spouse/civil union partner) this credit will automatically be sent to you with your rebate. If you are filing Form NJ-1040, do not complete Line 36c to claim a property tax deduction or Line 48 to claim a property tax credit.

Identification Section

Name and Address

Rebate Only Filers. If you are filing only the tenant homestead rebate application, place the peel-off label from the front of this booklet in the name and address section at the top of the application. Do not use the label if any of the information is incorrect. If your label contains inaccurate information or you do not have a label, print or type your name (last name first), complete address, and zip code in the spaces provided. Also include your spouse's/civil union partner's name if filing jointly.

Income Tax With Rebate Filers. If you are filing Form TR-1040 with your Form NJ-1040, it is necessary to complete only the name and social security number portion of the identification section of Form TR-1040

If your address has changed, complete the address portion of the identification section.

Social Security Number

Your social security number(s) is not printed on your name and address label. You must enter your social security

Identification Section - continued

number(s) in the space provided on the application, one digit in each box. If your filing status is married/CU couple, filing joint return, remember to report both filers' numbers in the order in which the names are listed on the application.

If you (or your spouse/civil union partner) do not have a social security number, see "Social Security Number" on page 16 for more information.

County/Municipality Code

Enter your four-digit county/municipality code, one digit in each box, from the table on page 51. This code identifies the county and municipality of your current residence. The county and municipality codes in these instructions are for Division of Taxation purposes only.

If the local name of the place where you live is not listed, go to www.state.nj.us/infobank/locality.htm for a listing of local names in the State and the county and municipality in which they are located.

Filing Status (Lines 1 - 5)

You must use the same filing status on your tenant rebate application as you do for your New Jersey Resident Income Tax Return (Form NJ-1040). If you do not file Form NJ-1040, use the same filing status as you would have used if you had filed the tax return. Indicate the appropriate filing status. Fill in only **one** oval.

Single. Your filing status is single if you are unmarried or not a partner in a civil union on the last day of the tax year and you do not qualify for head of household or qualifying widow(er)/surviving CU partner status. Partners in a civil union may not use the filing status single.

Head of Household. Your filing status is head of household if you are unmarried or not a partner in a civil union on the last day of the year and pay more than one-half of the cost of keeping up a home for yourself and at least one dependent. Certain married individuals/civil union partners living apart may file as head of household for New Jersey if they meet the requirements to file as head of

household for Federal purposes. You may also qualify to file as head of household if you are no longer eligible to file as qualifying widow(er)/surviving CU partner and you have not remarried or entered into a new civil union.

Qualifying Widow(er)/Surviving CU

Partner. If your spouse/civil union partner died during the year, you are considered married/in a civil union for that entire year and you may file a joint return for yourself and your deceased spouse/ civil union partner provided you did not remarry or enter into a new civil union before the end of the year. You may be eligible to use the filing status qualifying widow(er)/surviving CU partner for each of the two tax years after the year in which your spouse/civil union partner died if you pay more than one-half of the cost of keeping up a home for yourself and at least one child, stepchild, adopted child, or foster child who qualifies as your dependent.

Married/Civil Union Couples. You may use the filing status "Married/CU couple, filing joint return" or "Married/CU partner, filing separate return" only if you were married or a partner in a civil union on the last day of the tax year. If you were a member of a domestic partnership registered in New Jersey, you are not considered a married/civil union couple and you may not use these filing statuses.

For more information on filing status, request Tax Topic Bulletin GIT-4, *Filing Status*.

NJ Residency Status (Line 6)

If you were a New Jersey resident for only part of the taxable year, list the month, day, and year your residency began and the month, day, and year it ended. All months should be listed as two-digit numbers with the digits 01 for January, 02 for February, 03 for March, etc. Place the correct number for the beginning and ending months directly in the boxes containing the letter "M," one digit in each box.

The days of the months should be listed as two-digit numbers beginning with the

digits 01 for the first day of the month and ending with the digits 31 for the last day of the month. Place the correct number for the beginning and ending dates directly in the boxes containing the letter "D," one digit in each box.

For calendar year filers the year should be entered as 08 and the numbers placed directly in the boxes containing the letter "Y," one digit in each box. Fiscal year filers should enter the appropriate year in the "Y" boxes.

Tenant on October 1, 2008 (Line 7)

If you rented and occupied an apartment or other rental dwelling in New Jersey as your principal residence on October 1, 2008, fill in "Yes" and continue completing the application. If you answer "No" here, you are not eligible for a 2008 homestead rebate as a tenant. Do not file Form TR-1040.

Note: If you owned and occupied a home in New Jersey that was your principal residence on October 1, 2008, you may be eligible for a homestead rebate as a homeowner. Applications are expected to be mailed to homeowners at the end of April.

Age 65 or Older, Blind, or Disabled (Line 8)

If you (or your spouse/civil union partner if filing a joint return) were 65 years of age or older or blind or disabled on the last day of the tax year, **fill in only one oval** at Line 8 as follows:

- If you (or your spouse/civil union partner) were 65 or older, fill in the oval to the left of "Age 65 or older."
- If you (or your spouse/civil union partner) were 65 or older and you (or your spouse/civil union partner) were also blind or disabled, fill in the oval to the left of "Age 65 or older."
- If you (and your spouse/civil union partner) were under 65, and you (or your spouse/civil union partner) were blind or disabled, fill in the oval to the left of "Blind or disabled."

Identification Section - continued

 If you (and your spouse/civil union partner) do not meet the age or disability qualifications, fill in the oval to the left of "Not 65 or blind or disabled."

Fill in the "Age 65 or older" oval, or the "Blind or disabled" oval **only if you or your spouse/civil union partner meet the qualifications;** they do not apply to your dependents or domestic partner.

Proof of Age. The first time you (or your spouse/civil union partner) file a tenant rebate application and indicate that you (or your spouse/civil union partner) are 65 years of age or older *you must enclose proof of age such as a copy of a birth certificate, driver's license, or church records*

Proof of Disability. Disabled means total and permanent inability to engage in any substantial gainful activity because of any physical or mental impairment, including blindness. The first time you (or your spouse/civil union partner) file a tenant rebate application and indicate that you (or your spouse/civil union partner) are blind or disabled you must enclose a copy of the doctor's certificate or other medical records evidencing legal blindness or total and permanent disability. This information need not be submitted each year providing there is no change in your condition.

Application Section

Line 9 - Gross Income

Enter on Line 9 the amount of income reported on Line 28 of your 2008 New Jersey income tax return, Form NJ-1040. If you did not complete Form NJ-1040, enter on Line 9 the same income as you would have reported on Line 28 if you had filed the tax return. Part-year residents must enter their income from all sources for the entire year.

Note: Social Security and Railroad Retirement benefits are exempt from New Jersey income tax and should not be reported as income on Line 9.

Rebate Only Filers. If you were not required to file a return because your gross

Tax-Exempt, Subsidized, and Campus Housing

One of the qualifications for the New Jersey homestead rebate is that property taxes be paid on the applicant's principal residence, either directly or through rent. Thus, tenants living in dwellings which are not subject to local property taxes are not eligible for the rebate. This includes:

- Tenants living in dwellings owned by the State, County, Municipal, or Federal Government;
- Students living in on-campus apartments at State colleges and universities;
- Tenants living in dwellings owned by a religious, charitable, or other nonprofit organization (including on-campus apartments at private, nonprofit colleges and universities), if the property is exempt from property taxes; and
- Tenants living in dwellings on which P.I.L.O.T. (Payments-in-Lieu-of-Tax) payments are made to the municipality. These payments are not considered property taxes for purposes of the homestead rebate.

Do not complete the tenant homestead rebate application (Form TR-1040) if the dwelling you rent is not subject to local property taxes; you do not qualify for a rebate. If you are not sure whether the dwelling you rent is subject to local property taxes, contact your municipal tax assessor for information. The Division of Taxation audits returns to ensure that only qualified applicants receive rebates.

income for the *entire year* did not exceed the minimum filing threshold, **you don't need to provide your income.** Enter "0" on Line 9 of your tenant rebate application. Also enter "0" if you filed a return and the amount of your gross income on Line 28 did not exceed the minimum filing threshold.

Line 10 - Spouse's/CU Partner's Gross Income

If the filing status on your 2008 New Jersey income tax return is married/CU partner, filing separate return, and you and your spouse/civil union partner maintain the same principal residence, fill in the oval and enter on Line 10 the amount of income reported on Line 28 of your spouse's/civil union partner's New Jersey income tax return, Form NJ-1040. If your spouse/civil union partner did not complete Form NJ-1040, enter on Line 10 the same income as your spouse/civil union partner would have reported on Line 28 if a tax return had been filed. Enter "0" if your spouse's/civil union partner's gross income did not exceed the minimum filing threshold. Part-vear residents must enter their spouse's/civil union partner's income from all sources for the entire year.

Line 11 - Total Gross Income

Add Lines 9 and 10 and enter the result on Line 11.

Note: If the amount on Line 11 is more than \$100,000, you are not eligible for a 2008 tenant homestead rebate. Do not complete Form TR-1040.

Line 12 - Address

Enter on Line 12 the street address (including apartment number) and municipality of the rental property in New Jersey that was your principal residence on October 1, 2008. Do not use a PO Box address. Complete this line even if the physical location of the residence for which you are applying for the rebate is the same as your mailing address.

Note: If you *owned* the home that was your principal residence in New Jersey on October 1, 2008, *do not complete Form TR-1040 to apply for the homestead rebate*. Applications are expected to be mailed to homeowners separately at the end of April.

Line 13 - Rent

Enter on Line 13 the total amount of rent you (and your spouse/civil union partner) paid during the year on the residence indicated at Line 12. Rent is the amount paid Application Section - continued

to your landlord for the right to occupy your residence, not including any security deposit, or charges for late rent payments. Report only the actual amount you paid out of pocket. Do not include any amount paid under the Federal Housing Choice Voucher (Section 8) Program.

Spouses/civil union partners filing separate returns who maintain the same principal residence must each enter on their rebate application the total amount of rent they paid on the rental property indicated at Line 12. Each spouse/civil union partner is then eligible to receive one-half the calculated rebate.

If you had more than one New Jersey residence during the year, enter on Line 13 **only** the total rent you (and your spouse/civil union partner) paid on the rental property you occupied on October 1, 2008.

Note: If you are not sure whether the dwelling you rent is subject to local property taxes, contact your municipal tax assessor for information.

Line 14 - Number of Days in the Residence

Enter on Line 14 the number of days during 2008 that you (and your spouse/civil union partner) occupied the rental property indicated at Line 12. If you lived there for all of 2008, enter 366.

Line 15 - Multiple Tenants

Fill in "Yes" at Line 15 only if you lived with someone (other than your spouse/

civil union partner) and shared the rent with them for the rental property indicated at Line 12. (For example, you and your daughter lived together and shared the rent for the apartment where you lived October 1, 2008.) If you answer "Yes," you must complete Lines 15a through 15c. If you (and your spouse/civil union partner) were the sole tenant(s), fill in "No."

Lines 15a - 15c

Do not complete Lines 15a through 15c unless you answered "Yes" at Line 15.

Line 15a - Number of Tenants

Enter on Line 15a the number of tenants, including yourself, who shared the rent during the period indicated at Line 14. For this purpose you and your spouse/civil union partner are considered one tenant.

Line 15b - Tenants' Names and Social Security Numbers

Enter the name(s) and social security number(s) of all other tenants who shared the rent (other than your spouse/civil union partner). If the spaces provided are not sufficient, list the required information for each additional tenant on a separate sheet of paper and enclose it with your tenant rebate application.

Line 15c - Total Rent

Enter on Line 15c the total amount of rent paid by all tenants (including yourself) for the period indicated at Line 14.

Signatures

Rebate Only Filers. Sign and date your tenant rebate application in ink. Both husband and wife/civil union partners must sign a joint application. The signature(s) on the form you file must be original; photocopied signatures are not acceptable. An application without the proper signatures cannot be processed and will be returned to you. This may result in a delay in payment of your rebate.

For information about authorizing the Division of Taxation to discuss your return and enclosures with your paid preparer, see "Preparer Authorization" on page 15.

Where to Send Your Application

Rebate Only Filers. If you are filing only the tenant homestead rebate application, use the large return envelope to file Form TR-1040. Use the return address label located on the envelope flap of the large envelope addressed to:

STATE OF NEW JERSEY
DIVISION OF TAXATION
REVENUE PROCESSING CENTER
PO Box 197
TRENTON NJ 08646-0197

Income Tax With Rebate Filers. If you are filing both Form NJ-1040 and Form TR-1040, mail your tenant homestead rebate application in the same envelope together with your income tax return. See "Where to Send Your Return" on page 13.

2008 NJ-1040 County/Municipality Codes

Enter the appropriate four-digit number in the boxes below the social security number boxes on Form NJ-1040 and Form TR-1040. These codes are for Division of Taxation purposes only. If the place where you live is not listed, see instructions on page 16.

Municipality	Code	Municipality	Code	Municipality	Code	Municipality	Code
ATLANTIC COUNTY		Ridgewood Village	0251	Gibbsboro Borough	0413	Nutley Township	0716
Absecon City	0101	River Edge Borough	0252	Gloucester City	0414	Orange City	0717
Atlantic City	0102	River Vale Township	0253	Gloucester Township	0415	Roseland Borough	0718
Brigantine City	0103	Rochelle Park Township	0254	Haddon Township	0416	South Orange Village Twp.	0719
Buena Borough	0104	Rockleigh Borough	0255	Haddonfield Borough	0417	Verona Township West Caldwell Township	0720
Buena Vista Township Corbin City	0105 0106	Rutherford Borough Saddle Brook Township	0256 0257	Haddon Heights Borough Hi-Nella Borough	0418 0419	West Caldwell Township West Orange Township	0721 0722
Egg Harbor City	0100	Saddle River Borough	0257	Laurel Springs Borough	0419	west Orange Township	0722
Egg Harbor Township	0108	South Hackensack Twp.	0259	Lawnside Borough	0421	GLOUCESTER COUNTY	
Estell Manor City	0109	Teaneck Township	0260	Lindenwold Borough	0422	Clayton Borough	0801
Folsom Borough	0110	Tenafly Borough	0261	Magnolia Borough	0423	Deptford Township	0802
Galloway Township	0111	Teterboro Borough	0262	Merchantville Borough	0424	East Greenwich Township	0803
Hamilton Township	0112	Upper Saddle River Bor.	0263	Mount Ephraim Borough	0425	Elk Township	0804
Hammonton Town Linwood City	0113 0114	Waldwick Borough	0264 0265	Oaklyn Borough Pennsauken Township	0426 0427	Franklin Township	0805 0806
Linwood City Longport Borough	0114	Wallington Borough Washington Township	0265	Pine Hill Borough	0427	Glassboro Borough Greenwich Township	0807
Margate City	0116	Westwood Borough	0267	Pine Valley Borough	0429	Harrison Township	0808
Mullica Township	0117	Woodcliff Lake Borough	0268	Runnemede Borough	0430	Logan Township	0809
Northfield City	0118	Wood-Ridge Borough	0269	Somerdale Borough	0431	Mantua Township	0810
Pleasantville City	0119	Wyckoff Township	0270	Stratford Borough	0432	Monroe Township	0811
Port Republic City	0120	DUDI INCTON COUNTY	,	Tavistock Borough	0433	National Park Borough	0812
Somers Point City	0121	BURLINGTON COUNTY Bass River Township	0301	Voorhees Township	0434	Newfield Borough	0813
Ventnor City	0122 0123	Beverly City	0301	Waterford Township	0435	Paulsboro Borough	0814 0815
Weymouth Township	0123	Bordentown City	0303	Winslow Township Woodlynne Borough	0436 0437	Pitman Borough South Harrison Township	0815
BERGEN COUNTY		Bordentown Township	0304	woodlyllic Bolough	0437	Swedesboro Borough	0817
Allendale Borough	0201	Burlington City	0305	CAPE MAY COUNTY		Washington Township	0818
Alpine Borough	0202	Burlington Township	0306	Avalon Borough	0501	Wenonah Borough	0819
Bergenfield Borough	0203 0204	Chesterfield Township	0307	Cape May City	0502	West Deptford Township	0820
Bogota Borough Carlstadt Borough	0204	Cinnaminson Township	0308	Cape May Point Borough	0503	Westville Borough	0821
Cliffside Park Borough	0206	Delanco Township	0309	Dennis Township	0504	Woodbury City	0822
Closter Borough	0207	Delran Township Eastampton Township	0310 0311	Lower Township	0505 0506	Woodbury Heights Bor.	0823
Cresskill Borough	0208	Edgewater Park Township	0312	Middle Township North Wildwood City	0507	Woolwich Township	0824
Demarest Borough	0209	Evesham Township	0313	Ocean City	0508	HUDSON COUNTY	
Dumont Borough	0210	Fieldsboro Borough	0314	Sea Isle City	0509	Bayonne City	0901
East Rutherford Borough	0212	Florence Township	0315	Stone Harbor Borough	0510	East Newark Borough	0902
Edgewater Borough Elmwood Park Borough	0213 0211	Hainesport Township	0316	Upper Township	0511	Guttenberg Town	0903
Emerson Borough	0211	Lumberton Township	0317	West Cape May Borough	0512	Harrison Town	0904
Englewood City	0215	Mansfield Township Maple Shade Township	0318 0319	West Wildwood Borough	0513	Hoboken City	0905
Englewood Cliffs Boro	0216	Medford Township	0319	Wildwood City Wildwood Crest Borough	0514 0515	Jersey City Kearny Town	0906 0907
Fair Lawn Borough	0217	Medford Lakes Borough	0321	Woodbine Borough	0516	North Bergen Township	0907
Fairview Borough	0218	Moorestown Township	0322	Woodome Borough	0010	Secaucus Town	0909
Fort Lee Borough	0219	Mount Holly Township	0323	CUMBERLAND COUNTY	,	Union City	0910
Franklin Lakes Borough	0220 0221	Mount Laurel Township	0324	Bridgeton City	0601	Weehawken Township	0911
Garfield City Glen Rock Borough	0221	New Hanover Township	0325	Commercial Township	0602	West New York Town	0912
Hackensack City	0223	North Hanover Township Palmyra Borough	0326 0327	Deerfield Township	0603 0604	HUNTEDDON COUNTY	
Harrington Park Borough	0224	Pemberton Borough	0327	Downe Township Fairfield Township	0604	HUNTERDON COUNTY Alexandria Township	1001
Hasbrouck Heights Bor.	0225	Pemberton Township	0329	Greenwich Township	0606	Bethlehem Township	1001
Haworth Borough	0226	Riverside Township	0330	Hopewell Township	0607	Bloomsbury Borough	1002
Hillsdale Borough	0227	Riverton Borough	0331	Lawrence Township	0608	Califon Borough	1004
Ho Ho Kus Borough	0228	Shamong Township	0332	Maurice River Township	0609	Clinton Town	1005
Leonia Borough Little Ferry Borough	0229 0230	Southampton Township	0333	Millville City	0610	Clinton Township	1006
Lodi Borough	0230	Springfield Township	0334	Shiloh Borough	0611	Delaware Township	1007
Lyndhurst Township	0232	Tabernacle Township Washington Township	0335 0336	Stow Creek Township Upper Deerfield Twp.	0612 0613	East Amwell Township	1008
Mahwah Township	0233	Westampton Township	0337	Vineland City	0614	Flemington Borough Franklin Township	1009 1010
Maywood Borough	0234	Willingboro Township	0338	,	0014	Frenchtown Borough	1010
Midland Park Borough	0235	Woodland Township	0339	ESSEX COUNTY		Glen Gardner Borough	1012
Montvale Borough	0236	Wrightstown Borough	0340	Belleville Township	0701	Hampton Borough	1013
Moonachie Borough	0237			Bloomfield Township	0702	High Bridge Borough	1014
New Milford Borough North Arlington Borough	0238 0239	CAMDEN COUNTY	0.401	Caldwell Borough Twp.	0703 0704	Holland Township	1015
Northvale Borough	0239	Audubon Borough Audubon Park Borough	0401 0402	Cedar Grove Township East Orange City	0704	Kingwood Township	1016
Norwood Borough	0241	Barrington Borough	0402	Essex Fells Twp.	0706	Lambertville City Lebanon Borough	1017 1018
Oakland Borough	0242	Bellmawr Borough	0404	Fairfield Township	0707	Lebanon Township	1018
Old Tappan Borough	0243	Berlin Borough	0405	Glen Ridge Bor. Twp.	0708	Milford Borough	1019
Oradell Borough	0244	Berlin Township	0406	Irvington Township	0709	Raritan Township	1021
Palisades Park Borough	0245	Brooklawn Borough	0407	Livingston Township	0710	Readington Township	1022
Paramus Borough	0246	Camden City	0408	Maplewood Township	0711	Stockton Borough	1023
Park Ridge Borough Ramsey Borough	0247 0248	Cherry Hill Township	0409	Millburn Township Montclair Township	0712 0713	Tewksbury Township	1024
Ridgefield Borough	0249	Chesilhurst Borough Clementon Borough	0410 0411	Newark City	0713	Union Township	1025
Ridgefield Park Village	0250	Collingswood Borough	0411	North Caldwell Bor.	0715	West Amwell Township	1026
Ç 5,		5					

Enter the appropriate four-digit number in the boxes below the social security number boxes on Form NJ-1040 and Form TR-1040. These codes are for Division of Taxation purposes only. If the place where you live is not listed, see instructions on page 16.

101 DIVISION OF Taxation	purposes only	y. If the place where you hiv	c is not liste	a, see instructions on page	10.		
Municipality	Code	Municipality	Code	Municipality	Code	Municipality	Code
MERCER COUNTY		Millstone Township	1333	Lakewood Township	1515	Warren Township	1820
East Windsor Township	1101	Monmouth Beach Borough	1334	Lavallette Borough	1516	Watchung Borough	1821
Ewing Township	1102	Neptune City Borough	1336	Little Egg Harbor Twp.	1517		
Hamilton Township	1103	Neptune Township	1335	Long Beach Township	1518	SUSSEX COUNTY	
Hightstown Borough	1104	Ocean Township	1337	Manchester Township	1519	Andover Borough	1901
Hopewell Borough	1105	Oceanport Borough	1338	Mantoloking Borough	1520	Andover Township	1902
Hopewell Township	1106	Red Bank Borough	1339	Ocean Gate Borough	1522	Branchville Borough	1903
Lawrence Township	1107	Roosevelt Borough	1340	Ocean Township	1521	Byram Township	1904
Pennington Borough	1107	Rumson Borough	1340	Pine Beach Borough	1523	Frankford Township	1905
	1108		1341		1523	Franklin Borough	1906
Princeton Borough		Sea Bright Borough		Plumsted Township Point Pleasant Borough	1525	Fredon Township	1907
Princeton Township	1110	Sea Girt Borough	1343			Green Township	1908
Robbinsville Township	1112	Shrewsbury Borough	1344	Pt. Pleasant Beach Bor.	1526	Hamburg Borough	1909
Trenton City	1111	Shrewsbury Township	1345	Seaside Heights Borough	1527	Hampton Township	1909
West Windsor Township	1113	Spring Lake Borough	1347	Seaside Park Borough	1528	Hardyston Township	1910
MIDDLEGEN COLUMN		Spring Lake Heights Bor.	1348	Ship Bottom Borough	1529		
MIDDLESEX COUNTY	1001	Tinton Falls Borough	1349	South Toms River Bor.	1530	Hopatcong Borough	1912
Carteret Borough	1201	Union Beach Borough	1350	Stafford Township	1531	Lafayette Township	1913
Cranbury Township	1202	Upper Freehold Township	1351	Surf City Borough	1532	Montague Township	1914
Dunellen Borough	1203	Wall Township	1352	Toms River Township	1508	Newton Town	1915
East Brunswick Township	1204	West Long Branch Boro	1353	Tuckerton Borough	1533	Ogdensburg Borough	1916
Edison Township	1205					Sandyston Township	1917
Helmetta Borough	1206	MORRIS COUNTY		PASSAIC COUNTY		Sparta Township	1918
Highland Park Borough	1207	Boonton Town	1401	Bloomingdale Borough	1601	Stanhope Borough	1919
Jamesburg Borough	1208	Boonton Township	1402	Clifton City	1602	Stillwater Township	1920
Metuchen Borough	1209	Butler Borough	1403	Haledon Borough	1603	Sussex Borough	1921
Middlesex Borough	1210	Chatham Borough	1404	Hawthorne Borough	1604	Vernon Township	1922
Milltown Borough	1211	Chatham Township	1405	Little Falls Township	1605	Walpack Township	1923
Monroe Township	1212	Chester Borough	1406	North Haledon Borough	1606	Wantage Township	1924
New Brunswick City	1213	Chester Township	1407	Passaic City	1607		
North Brunswick Twp.	1214	Denville Township	1408	Paterson City	1608	UNION COUNTY	
Old Bridge Township	1215	Dover Town	1409	Pompton Lakes Borough	1609	Berkeley Heights Twp.	2001
Perth Amboy City	1216	East Hanover Township	1410	Prospect Park Borough	1610	Clark Township	2002
Piscataway Township	1217	Florham Park Borough	1411	Ringwood Borough	1611	Cranford Township	2003
Plainsboro Township	1217	Hanover Township	1412	Totowa Borough	1612	Elizabeth City	2004
Sayreville Borough	1219	Harding Township	1413	Wanaque Borough	1613	Fanwood Borough	2005
,	1219	Jefferson Township	1414	Wayne Township	1614	Garwood Borough	2006
South Amboy City	1220	Kinnelon Borough	1415		1615	Hillside Township	2007
South Brunswick Twp.		Lincoln Park Borough	1416	West Milford Township			2007
South Plainfield Bor.	1222			West Paterson Borough	1616	Kenilworth Borough	2008
South River Borough	1223	Long Hill Township	1430	SALEM COUNTY		Linden City	
Spotswood Borough	1224	Madison Borough	1417		1701	Mountainside Borough	2010
Woodbridge Township	1225	Mendham Borough	1418	Alloway Township	1701 1702	New Providence Borough	2011
MONMOUTH COUNTY		Mendham Township	1419	Carneys Point Township		Plainfield City	2012
MONMOUTH COUNTY Aberdeen Township	1201	Mine Hill Township	1420	Elmer Borough	1703	Rahway City	2013
1	1301	Montville Township	1421	Elsinboro Township	1704	Roselle Borough	2014
Allenhurst Borough	1302	Morris Plains Borough	1423	Lower Alloways Crk. Twp.	1705	Roselle Park Borough	2015
Allentown Borough	1303	Morris Township	1422	Mannington Township	1706	Scotch Plains Township	2016
Asbury Park City	1304	Morristown Town	1424	Oldmans Township	1707	Springfield Township	2017
Atlantic Highlands Bor.	1305	Mountain Lakes Borough	1425	Penns Grove Borough	1708	Summit City	2018
Avon-by-the-Sea Bor.	1306	Mt. Arlington Borough	1426	Pennsville Township	1709	Union Township	2019
Belmar Borough	1307	Mt. Olive Township	1427	Pilesgrove Township	1710	Westfield Town	2020
Bradley Beach Borough	1308	Netcong Borough	1428	Pittsgrove Township	1711	Winfield Township	2021
Brielle Borough	1309	Parsippany-Troy Hills Twp.	1429	Quinton Township	1712		
Colts Neck Township	1310	Pequannock Township	1431	Salem City	1713	WARREN COUNTY	
Deal Borough	1311	Randolph Township	1432	Upper Pittsgrove Twp.	1714	Allamuchy Township	2101
Eatontown Borough	1312	Riverdale Borough	1433	Woodstown Borough	1715	Alpha Borough	2102
Englishtown Borough	1313	Rockaway Borough	1434			Belvidere Town	2103
Fair Haven Borough	1314	Rockaway Township	1435	SOMERSET COUNTY		Blairstown Township	2104
Farmingdale Borough	1315	Roxbury Township	1436	Bedminster Township	1801	Franklin Township	2105
Freehold Borough	1316	Victory Gardens Borough	1437	Bernards Township	1802	Frelinghuysen Township	2106
Freehold Township	1317	Washington Township	1438	Bernardsville Borough	1803	Greenwich Township	2107
Hazlet Township	1318	Wharton Borough	1439	Bound Brook Borough	1804	Hackettstown Town	2108
Highlands Borough	1319	Whatten Bereagn	1.07	Branchburg Township	1805	Hardwick Township	2109
Holmdel Township	1320	OCEAN COUNTY		Bridgewater Township	1806	Harmony Township	2110
Howell Township	1321	Barnegat Township	1501	Far Hills Borough	1807	Hope Township	2111
Interlaken Borough	1322	Barnegat Light Borough	1502	Franklin Township	1808	Independence Township	2112
Keansburg Borough	1323	Bay Head Borough	1503	Green Brook Township	1809	Knowlton Township	2113
Keyport Borough	1323	Beach Haven Borough	1504	Hillsborough Township	1810	Liberty Township	2114
Lake Como Borough	1346	Beachwood Borough	1505	Manville Borough	1811	Lopatcong Township	2115
Little Silver Borough	1346	Berkeley Township	1506	Millstone Borough	1812	Mansfield Township	2116
- C	1323	Brick Township	1507	Montgomery Township	1813	Oxford Township	2117
Loch Arbour Village		Eagleswood Township	1507	North Plainfield Borough	1814	Phillipsburg Town	2117
Long Branch City	1327	Harvey Cedars Borough	1510	Peapack & Gladstone Bor.	1815	Pohatcong Township	2119
Manalapan Township	1328			Raritan Borough	1816		
Manasquan Borough	1329	Island Heights Borough	1511	Rocky Hill Borough	1817	Washington Borough	2121
Marlboro Township	1330	Jackson Township	1512	Somerville Borough	1818	Washington Township	2122
Matawan Borough	1331	Lacey Township	1513	South Bound Brook Bor.	1818	White Township	2123
Middletown Township	1332	Lakehurst Borough	1514	SOULI DOUILU BIOOK BOI.	1019		

2008 New Jersey Tax Table

Use this table if your New Jersey taxable income on Line 37 is less than \$100,000. If your taxable income is \$100,000 or more, you must use the Tax Rate Schedules on page 62 of this booklet.

Example: Mr. and Mrs. Evans are filing a joint return. They checked filing status "2," married/CU couple, filing joint return. Their taxable income on Line 37 of Form NJ-1040 is \$39,875. First they find the \$39,850–\$39,900 income line. Next, they find the column for filing status "2" and read down the column. The amount shown where the income line meets the filing status column is \$628. This is the tax amount to be entered on Line 38 of Form NJ-1040.

If Line 37 (ta	xable income) Is—	And Your Fi	ling Status* Is
At least	But Less Than	1 or 3	2, 4, or 5
		Your Ta	ıx is—
39,800	39,850	711	627
39,850	39,900	713	628
39,900	39,950	715	629
39,950	40,000	717	630

*Filing Status:

- 1—Single
- 2—Married/CU couple, filing joint return
- 3—Married/CU partner, filing separate return
- 4—Head of household
- 5—Qualifying widow(er)/surviving CU partner

2008 NEW JERSEY TAX TABLE (NJ-1040)

If Line 37 (New Jers Income) Is	ey Taxable	And You Checked Status L	d Filing	If Line 37 (New Jerse Income) Is		And You Checke Status I	d Filing	If Line 37 (New Jerse Income) Is	,	And You Checke Status I	d Filing	If Line 37 (New Jerse Income) Is	,	And You Checke Status I	d Filing
At Least	But Less Than	1 or 3	2, 4, or 5	At Least	But Less Than	1 or 3	2, 4, or 5	At Least	But Less Than	1 or 3	2, 4, or 5	At Least	But Less Than	1 or 3	2, 4, or 5
		Your Ta	x Is—			Your Ta	ax Is—			Your Ta	x Is—			Your Ta	ıx Is—
					1,000				2,000				3,000		
0	50	0	0	1,000	1,050	14	14	2,000	2,050	28	28	3,000	3,050	42	42
50	100	1		1,050	1,100	15	15	2,050	2,100	29	29	3,050	3,100	43	43
100	150	2	2 2	1,100	1,150	16	16	2,100	2,150	30	30	3,100	3,150	44	44
150	200	2		1,150	1,200	16	16	2,150	2,200	30	30	3,150	3,200	44	44
200	250	3	3	1,200	1,250	17	17	2,200	2,250	31	31	3,200	3,250	45	45
250	300	4	4	1,250	1,300	18	18	2,250	2,300	32	32	3,250	3,300	46	46
300	350	5	5	1,300	1,350	19	19	2,300	2,350	33	33	3,300	3,350	47	47
350	400	5	5	1,350	1,400	19	19	2,350	2,400	33	33	3,350	3,400	47	47
400	450	6	6	1,400	1,450	20	20	2,400	2,450	34	34	3,400	3,450	48	48
450	500	7	7	1,450	1,500	21	21	2,450	2,500	35	35	3,450	3,500	49	49
500	550	7	7	1,500	1,550	21	21	2,500	2,550	35	35	3,500	3,550	49	49
550	600	8	8	1,550	1,600	22	22	2,550	2,600	36	36	3,550	3,600	50	50
600	650	9	9	1,600	1,650	23	23	2,600	2,650	37	37	3,600	3,650	51	51
650	700	9	9	1,650	1,700	23	23	2,650	2,700	37	37	3,650	3,700	51	51
700	750	10	10	1,700	1,750	24	24	2,700	2,750	38	38	3,700	3,750	52	52
750	800	11	11	1,750	1,800	25	25	2,750	2,800	39	39	3,750	3,800	53	53
800	850	12	12	1,800	1,850	26	26	2,800	2,850	40	40	3,800	3,850	54	54
850	900	12	12	1,850	1,900	26	26	2,850	2,900	40	40	3,850	3,900	54	54
900	950	13	13	1,900	1,950	27	27	2,900	2,950	41	41	3,900	3,950	55	55
950	1,000	14	14	1,950	2,000	28	28	2,950	3,000	42	42	3,950	4,000	56	56

If Line 37	W JERSE	And You	ı	If Line 37	<u>, </u>	And You		If Line 37	-	And You		If Line 37	-	And Yo	
(New Jerse Income) Is		Checke Status L	_	(New Jerse Income) Is		Checker Status L		(New Jerse Income) Is		Checke Status I		(New Jerse Income) Is		Checke Status I	
At Least	But Less	1 or 3	2, 4, or 5	At Least	But Less	1 or 3	2, 4, or 5	At Least	But Less	1 or 3	2, 4, or 5	At Least	But Less	1 or 3	2, 4, or 5
	Than	Vour To	l		Than	Vour To	I		Than	Your Ta			Than	Vour T	
	4,000	Your Ta	ix is—		7,000	Your Ta	x is—	1	10,000	four la	ix is—	<u> </u>	13,000	Your Ta	ix is—
4,000	4,050	56	56	7,000	7,050	98	98	10,000	10,050	140	140	13,000	13,050	182	182
4,050 4,100	4,100 4,150	57 58	57 58	7,050 7,100	7,100 7,150	99 100	99 100	10,050 10,100	10,100 10,150	141 142	141 142	13,050 13,100	13,100 13,150	183 184	183 184
4,150	4,200	58	58	7,150	7,200	100	100	10,150	10,200	142	142	13,150	13,200	184	184
4,200	4,250	59	59	7,200	7,250	101	101	10,200	10,250	143	143	13,200	13,250	185	185
4,250 4,300	4,300 4,350	60 61	60 61	7,250 7,300	7,300 7,350	102 103	102 103	10,250 10,300	10,300 10,350	144 145	144 145	13,250 13,300	13,300 13,350	186 187	186 187
4,350	4,400	61	61	7,350	7,400	103	103	10,350	10,400	145	145	13,350	13,400	187	187
4,400 4,450	4,450 4,500	62 63	62 63	7,400 7,450	7,450 7,500	104 105	104 105	10,400 10,450	10,450 10,500	146 147	146 147	13,400 13,450	13,450 13,500	188 189	188 189
4,500	4,550	63	63	7,500	7,550	105	105	10,500	10,550	147	147	13,500	13,550	189	189
4,550	4,600	64	64	7,550	7,600	106	106	10,550	10,600	148	148	13,550	13,600	190	190
4,600 4,650	4,650 4,700	65 65	65 65	7,600 7,650	7,650 7,700	107 107	107 107	10,600 10,650	10,650 10,700	149 149	149 149	13,600 13,650	13,650 13,700	191 191	191 191
4,700	4,750	66	66	7,700	7,750	108 109	108 109	10,700	10,750	150	150	13,700	13,750	192	192
4,750 4,800	4,800 4,850	67 68	67 68	7,750 7,800	7,800 7,850	1109	1109	10,750 10,800	10,800 10,850	151 152	151 152	13,750 13,800	13,800 13,850	193 194	193 194
4,850	4,900	68	68	7,850	7,900	110	110	10,850	10,900	152	152	13,850	13,900	194	194
4,900 4,950	4,950 5,000	69 70	69 70	7,900 7,950	7,950 8,000	111 112	111 112	10,900 10,950	10,950 11,000	153 154	153 154	13,900 13,950	13,950 14,000	195 196	195 196
,,,,,,	5,000			,,,,,,,,,,,,,,,,,,,,,,,,,,,,,,,,,,,,,,,	8,000			.,	11,000			.,	14,000		
5,000 5,050	5,050 5,100	70 71	70 71	8,000 8,050	8,050 8,100	112 113	112 113	11,000 11,050	11,050 11,100	154 155	154 155	14,000 14,050	14,050 14,100	196 197	196 197
5,100	5,150	72	72	8,100	8,150	114	114	11,100	11,150	156	156	14,050	14,150	198	198
5,150	5,200	72	72	8,150	8,200	114	114	11,150	11,200	156	156	14,150	14,200	198	198
5,200 5,250	5,250 5,300	73 74	73 74	8,200 8,250	8,250 8,300	115 116	115 116	11,200 11,250	11,250 11,300	157 158	157 158	14,200 14,250	14,250 14,300	199 200	199 200
5,300	5,350	75	75	8,300	8,350	117	117	11,300	11,350	159	159	14,300	14,350	201	201
5,350 5,400	5,400 5,450	75 76	75 76	8,350 8,400	8,400 8,450	117 118	117 118	11,350 11,400	11,400 11,450	159 160	159 160	14,350 14,400	14,400 14,450	201	201
5,450	5,450 5,500	77	77	8,450	8,500	119	119	11,450	11,450	161	161	14,450	14,450	203	203
5,500 5,550	5,550 5,600	77 78	77 78	8,500 8,550	8,550 8,600	119 120	119 120	11,500 11,550	11,550 11,600	161 162	161 162	14,500 14,550	14,550 14,600	203 204	203 204
5,600	5,650	79	79	8,600	8,650	121	121	11,600	11,650	163	163	14,600	14,650	205	205
5,650	5,700	79	79	8,650	8,700	121	121	11,650	11,700	163	163	14,650	14,700	205	205
5,700 5,750	5,750 5,800	80 81	80 81	8,700 8,750	8,750 8,800	122 123	122 123	11,700 11,750	11,750 11,800	164 165	164 165	14,700 14,750	14,750 14,800	206 207	206 207
5,800	5,850	82	82	8,800	8,850	124	124	11,800	11,850	166	166	14,800	14,850	208	208
5,850 5,900	5,900 5,950	82 83	82 83	8,850 8,900	8,900 8,950	124 125	124 125	11,850 11,900	11,900 11,950	166 167	166 167	14,850 14,900	14,900 14,950	208 209	208 209
5,950	6,000	84	84	8,950	9,000	126	126	11,950	12,000	168	168	14,950	15,000	210	210
6,000	6,000 6,050	84	84	9,000	9,000	126	126	12,000	12,000 12,050	168	168	15,000	15,000 15,050	210	210
6,050	6,100	85	85	9,050	9,100	127	127	12,050	12,100	169	169	15,050	15,100	211	211
6,100 6,150	6,150 6,200	86 86	86 86	9,100 9,150	9,150 9,200	128 128	128 128	12,100 12,150	12,150 12,200	170 170	170 170	15,100 15,150	15,150 15,200	212 212	212 212
6,200	6,250	87	87	9,200	9,250	129	129	12,200	12,250	171	171	15,200	15,250	213	213
6,250 6,300	6,300 6,350	88 89	88 89	9,250 9,300	9,300 9,350	130	130	12,250 12,300	12,300 12,350	172 173	172 173	15,250 15,300	15,300	214 215	214 215
6,350 6,350	6,350 6,400	89	89	9,350	9,350 9,400	131 131	131 131	12,300	12,350	173	173	15,350	15,350 15,400	215	215
6,400	6,450	90	90	9,400	9,450	132	132	12,400	12,450	174	174	15,400	15,450	216	216
6,450 6,500	6,500 6,550	91 91	91 91	9,450 9,500	9,500 9,550	133 133	133 133	12,450 12,500	12,500 12,550	175 175	175 175	15,450 15,500	15,500 15,550	217 217	217 217
6,550	6,600	92	92	9,550	9,600	134	134	12,550	12,600	176	176	15,550	15,600	218	218
6,600 6,650	6,650 6,700	93 93	93 93	9,600 9,650	9,650 9,700	135 135	135 135	12,600 12,650	12,650 12,700	177 177	177 177	15,600 15,650	15,650 15,700	219 219	219 219
6,700	6,750	94	94	9,700	9,750	136	136	12,700	12,750	178	178	15,700	15,750	220	220
6,750	6,800	95	95	9,750	9,800	137	137	12,750	12,800	179	179	15,750	15,800	221	221
6,800 6,850	6,850 6,900	96 96	96 96	9,800 9,850	9,850 9,900	138 138	138 138	12,800 12,850	12,850 12,900	180 180	180 180	15,800 15,850	15,850 15,900	222 222	222 222
6,900	6,950	97	97	9,900	9,950	139	139	12,900	12,950	181	181	15,900	15,950	223	223
6,950	7,000	98	98	9,950	10,000	140	140	12,950	13,000	182	182	15,950	16,000	224	224

If Line 37 (New Jerse Income) Is	ey Taxable	And You Checked Status L	ı d Filing	If Line 37 (New Jerse Income) Is	y Taxable	And You Checked Status L	d Filing	If Line 37 (New Jerse Income) Is		And You Checke Status I	d Filing	If Line 37 (New Jerse) Income) Is -		And You Checke Status I	d Filing
At	But	1 or 3	2, 4,	At	But	1 or 3	2, 4,	At	But	1 or 3	2, 4,	At	But	1 or 3	2, 4,
Least	Less Than		or 5	Least	Less Than		or 5	Least	Less Than		or 5	Least	Less Than		or 5
	man	Your Ta	x Is—		man	Your Ta	x Is—		111011	Your Ta	x Is—		man	Your Ta	x Is—
	16,000				19,000				22,000				25,000		
16,000 16,050	16,050 16,100	224 225	224 225	19,000 19,050	19,050 19,100	266 267	266 267	22,000 22,050	22,050 22,100	315 316	315 316	25,000 25,050	25,050 25,100	368 369	368 369
16,100	16,150	226	226	19,100	19,150	268	268	22,100	22,150	317	317	25,100	25,150	370	370
16,150	16,200	226	226	19,150	19,200	268	268	22,150	22,200	318	318	25,150	25,200	371	371
16,200	16,250	227	227	19,200	19,250	269	269	22,200	22,250	319	319	25,200	25,250	371	371
16,250 16,300	16,300 16,350	228 229	228 229	19,250 19,300	19,300 19,350	270 271	270 271	22,250 22,300	22,300 22,350	320 321	320 321	25,250 25,300	25,300 25,350	372 373	372 373
16,350	16,400	229	229	19,350	19,400	271	271	22,350	22,400	322	322	25,350	25,400	374	374
16,400	16,450	230	230	19,400	19,450	272	272	22,400	22,450	322	322	25,400	25,450	375	375
16,450 16,500	16,500 16,550	231 231	231 231	19,450 19,500	19,500 19,550	273 273	273 273	22,450 22,500	22,500 22,550	323 324	323 324	25,450 25,500	25,500 25,550	376 377	376 377
16,550	16,600	232	232	19,550	19,600	274	274	22,550	22,600	325	325	25,550	25,600	378	378
16,600	16,650	233	233	19,600	19,650	275	275	22,600	22,650	326	326	25,600	25,650	378	378
16,650 16,700	16,700 16,750	233 234	233 234	19,650 19,700	19,700 19,750	275 276	275 276	22,650 22,700	22,700 22,750	327 328	327 328	25,650 25,700	25,700 25,750	379 380	379 380
16,750	16,750	235	235	19,750	19,800	277	277	22,750	22,750	329	329	25,700 25,750	25,750 25,800	381	381
16,800	16,850	236	236	19,800	19,850	278	278	22,800	22,850	329	329	25,800	25,850	382	382
16,850 16,900	16,900 16,950	236 237	236 237	19,850 19,900	19,900 19,950	278 279	278 279	22,850 22,900	22,900 22,950	330 331	330 331	25,850 25,900	25,900 25,950	383 384	383 384
16,950	17,000	238	238	19,900	20,000	280	280	22,950	23,000	332	332	25,900 25,950	26,000	385	385
	17,000				20,000				23,000				26,000		
17,000	17,050	238 239	238 239	20,000	20,050	280	280	23,000	23,050	333 334	333 334	26,000	26,050	385 386	385 386
17,050 17,100	17,100 17,150	239	239	20,050 20,100	20,100 20,150	281 282	281 282	23,050 23,100	23,100 23,150	335	335	26,050 26,100	26,100 26,150	387	387
17,150	17,200	240	240	20,150	20,200	283	283	23,150	23,200	336	336	26,150	26,200	388	388
17,200	17,250	241 242	241	20,200	20,250	284	284 285	23,200	23,250	336	336	26,200	26,250	389 390	389 390
17,250 17,300	17,300 17,350	242	242 243	20,250 20,300	20,300 20,350	285 286	286	23,250 23,300	23,300 23,350	337 338	337 338	26,250 26,300	26,300 26,350	391	390
17,350	17,400	243	243	20,350	20,400	287	287	23,350	23,400	339	339	26,350	26,400	392	392
17,400	17,450	244	244	20,400	20,450	287	287	23,400	23,450	340	340	26,400	26,450	392	392
17,450 17,500	17,500 17,550	245 245	245 245	20,450 20,500	20,500 20,550	288 289	288 289	23,450 23,500	23,500 23,550	341 342	341 342	26,450 26,500	26,500 26,550	393 394	393 394
17,550	17,600	246	246	20,550	20,600	290	290	23,550	23,600	343	343	26,550	26,600	395	395
17,600	17,650	247	247	20,600	20,650	291	291	23,600	23,650	343	343	26,600	26,650	396	396
17,650 17,700	17,700 17,750	247 248	247 248	20,650 20,700	20,700 20,750	292 293	292 293	23,650 23,700	23,700 23,750	344 345	344 345	26,650 26,700	26,700 26,750	397 398	397 398
17,750	17,800	249	249	20,750	20,800	294	294	23,750	23,800	346	346	26,750	26,800	399	399
17,800	17,850	250	250	20,800	20,850	294	294	23,800	23,850	347	347	26,800	26,850	399	399
17,850 17,900	17,900 17,950	250 251	250 251	20,850 20,900	20,900 20,950	295 296	295 296	23,850 23,900	23,900 23,950	348 349	348 349	26,850 26,900	26,900 26,950	400 401	400 401
17,950	18,000	252	252	20,950	21,000	297	297	23,950	24,000	350	350	26,950	27,000	402	402
	18,000	1			21,000	1	1 000		24,000	1			27,000	100	1
18,000 18,050	18,050 18,100	252 253	252 253	21,000 21,050	21,050 21,100	298 299	298 299	24,000 24,050	24,050 24,100	350 351	350 351	27,000 27,050	27,050 27,100	403 404	403 404
18,100	18,150	254	254	21,100	21,150	300	300	24,100	24,150	352	352	27,100	27,150	405	405
18,150	18,200	254	254	21,150	21,200	301	301	24,150	24,200	353	353	27,150	27,200	406	406
18,200 18,250	18,250 18,300	255 256	255 256	21,200 21,250	21,250 21,300	301 302	301 302	24,200 24,250	24,250 24,300	354 355	354 355	27,200 27,250	27,250 27,300	406 407	406 407
18,300	18,350	257	257	21,300	21,350	303	303	24,300	24,350	356	356	27,300	27,350	408	408
18,350	18,400	257	257	21,350	21,400	304	304	24,350	24,400	357	357	27,350	27,400	409	409
18,400 18,450	18,450 18,500	258 259	258 259	21,400 21,450	21,450 21,500	305 306	305 306	24,400 24,450	24,450 24,500	357 358	357 358	27,400 27,450	27,450 27,500	410 411	410 411
18,500	18,550	259	259	21,500	21,550	307	307	24,500	24,550	359	359	27,500	27,550	412	412
18,550	18,600	260	260	21,550	21,600	308	308	24,550	24,600	360	360	27,550	27,600	413	413
18,600 18,650	18,650 18,700	261 261	261 261	21,600 21,650	21,650 21,700	308 309	308 309	24,600 24,650	24,650 24,700	361 362	361 362	27,600 27,650	27,650 27,700	413 414	413 414
18,700	18,750	262	262	21,700	21,750	310	310	24,700	24,750	363	363	27,700	27,750	415	415
18,750	18,800	263	263	21,750	21,800	311	311	24,750	24,800	364	364	27,750	27,800	416	416
18,800 18,850	18,850 18,900	264 264	264 264	21,800 21,850	21,850 21,900	312 313	312 313	24,800 24,850	24,850 24,900	364 365	364 365	27,800 27,850	27,850 27,900	417 418	417 418
18,900	18,950	265	265	21,850	21,900	314	314	24,850	24,900 24,950	366	366	27,900	27,950 27,950	419	419
18,950	19,000	266	266	21,950	22,000	315	315	24,950	25,000	367	367	27,950	28,000	420	420

	*** 0 = 1 10 =	-1 177	IADLL) – Conti	iiueu									
If Line 37 (New Jerse Income) Is		And You Checked Status L	d Filing	If Line 37 (New Jerse Income) Is		And You Checked Status L	d Filing	If Line 37 (New Jerse Income) Is		And You Checke Status L	d Filing	If Line 37 (New Jerse) Income) Is -		And You Checke Status I	d Filing
At	But	1 or 3	2, 4,	At	But	1 or 3	2, 4,	At	But	1 or 3	2, 4,	At	But	1 or 3	2, 4,
Least	Less		or 5	Least	Less		or 5	Least	Less		or 5	Least	Less		or 5
	Than	l	١ .		Than	l., _	١.		Than	l., _	١.		Than	l., _	١.
		Your Ta	x Is—			Your Ta	x Is—			Your Ta	ıx Is—			Your Ta	ax Is—
	28,000				31,000				34,000				37,000		
28,000	28,050	420	420	31,000	31,050	473	473	34,000	34,050	525	525	37,000	37,050	613	578
28,050 28,100	28,100 28,150	421 422	421 422	31,050 31,100	31,100 31,150	474 475	474 475	34,050 34,100	34,100 34,150	526 527	526 527	37,050 37,100	37,100 37,150	615 617	579 580
28,150	28,200	423	423	31,150	31,200	476	476	34,150	34,200	528	528	37,100 37,150	37,130	619	581
28,200	28,250	424	424	31,200	31,250	476	476	34,200	34,250	529	529	37,200	37,250	620	581
28,250	28,300	425	425	31,250	31,300	477	477	34,250	34,300	530	530	37,250	37,300	622	582
28,300	28,350	426	426	31,300	31,350	478	478	34,300	34,350	531	531	37,300	37,350	624	583
28,350	28,400	427	427	31,350	31,400	479	479	34,350	34,400	532	532	37,350	37,400	626	584
28,400	28,450	427	427	31,400	31,450	480	480	34,400	34,450	532	532	37,400	37,450	627	585
28,450	28,500	428	428	31,450	31,500	481	481	34,450	34,500	533	533	37,450	37,500	629	586
28,500 28,550	28,550 28,600	429 430	429 430	31,500 31,550	31,550 31,600	482 483	482 483	34,500 34,550	34,550 34,600	534 535	534 535	37,500 37,550	37,550 37,600	631 633	587 588
	-		l							1			•		1
28,600 28,650	28,650 28,700	431 432	431 432	31,600 31,650	31,650 31,700	483 484	483 484	34,600 34,650	34,650 34,700	536 537	536 537	37,600 37,650	37,650 37,700	634 636	588 589
28,700	28,750	433	433	31,700	31,750	485	485	34,700	34,750	538	538	37,700	37,700 37,750	638	590
28,750	28,800	434	434	31,750	31,800	486	486	34,750	34,800	539	539	37,750	37,800	640	591
28,800	28,850	434	434	31,800	31,850	487	487	34,800	34,850	539	539	37,800	37,850	641	592
28,850	28,900	435	435	31,850	31,900	488	488	34,850	34,900	540	540	37,850	37,900	643	593
28,900 28,950	28,950 29,000	436 437	436 437	31,900	31,950 32,000	489 490	489 490	34,900	34,950	541 542	541 542	37,900	37,950 38,000	645 647	594 595
20,950		431	437	31,950	-	490	490	34,950	35,000	342	342	37,950	-	047	1 595
29,000	29,000	438	438	32,000	32,000 32,050	490	490	35,000	35,000 35,050	543	543	38,000	38,000	648	595
29,050	29,100	439	439	32,000	32,100	491	491	35,000	35,030 35,100	545	544	38,050	38,100	650	596
29,100	29,150	440	440	32,100	32,150	492	492	35,100	35,150	547	545	38,100	38,150	652	597
29,150	29,200	441	441	32,150	32,200	493	493	35,150	35,200	549	546	38,150	38,200	654	598
29,200	29,250	441	441	32,200	32,250	494	494	35,200	35,250	550	546	38,200	38,250	655	599
29,250	29,300	442	442	32,250	32,300	495	495	35,250	35,300	552	547	38,250	38,300	657	600
29,300 29,350	29,350 29,400	443 444	443 444	32,300 32,350	32,350 32,400	496 497	496 497	35,300 35,350	35,350 35,400	554 556	548 549	38,300 38,350	38,350 38,400	659 661	601 602
29,400	29,450	445	445	32,400	32,450	497	497	35,400	35,450	557	550	38,400	38,450	662	602
29,400 29,450	29,500	446	446	32,400 32,450	32,450 32,500	498	498	35,400 35,450	35,500	559	551	38,450	38,500	664	603
29,500	29,550	447	447	32,500	32,550	499	499	35,500	35,550	561	552	38,500	38,550	666	604
29,550	29,600	448	448	32,550	32,600	500	500	35,550	35,600	563	553	38,550	38,600	668	605
29,600	29,650	448	448	32,600	32,650	501	501	35,600	35,650	564	553	38,600	38,650	669	606
29,650	29,700	449	449	32,650	32,700	502	502	35,650	35,700	566	554	38,650	38,700	671	607
29,700 29,750	29,750 29,800	450 451	450 451	32,700 32,750	32,750 32,800	503 504	503 504	35,700 35,750	35,750 35,800	568 570	555 556	38,700 38,750	38,750 38,800	673 675	608 609
			l			504									1
29,800 29,850	29,850 29,900	452 453	452 453	32,800 32,850	32,850 32,900	504	504 505	35,800 35,850	35,850 35,900	571 573	557 558	38,800 38,850	38,850 38,900	676 678	609 610
29,900	29,950	454	454	32,900	32,950	506	506	35,900	35,950	575	559	38,900	38,950	680	611
29,950	30,000	455	455	32,950	33,000	507	507	35,950	36,000	577	560	38,950	39,000	682	612
	30,000				33,000				36,000				39,000		
30,000 30,050	30,050	455 456	455 456	33,000 33,050	33,050 33,100	508 509	508 509	36,000 36,050	36,050 36,100	578 580	560 561	39,000 39,050	39,050 39,100	683 685	613 614
30,050	30,100 30,150	450	457	33,100	33,150	510	510	36,100	36,150	582	562	39,100	39,100 39,150	687	615
30,150	30,200	458	458	33,150	33,200	511	511	36,150	36,200	584	563	39,150	39,200	689	616
30,200	30,250	459	459	33,200	33,250	511	511	36,200	36,250	585	564	39,200	39,250	690	616
30,250	30,300	460	460	33,250	33,300	512	512	36,250	36,300	587	565	39,250	39,300	692	617
30,300	30,350	461	461	33,300	33,350	513	513	36,300	36,350	589	566 567	39,300	39,350	694	618
30,350	30,400	462	462	33,350	33,400	514	514	36,350	36,400	591	567	39,350	39,400	696	619
30,400 30,450	30,450 30,500	462 463	462 463	33,400 33,450	33,450 33,500	515 516	515 516	36,400 36,450	36,450 36,500	592 594	567 568	39,400 39,450	39,450 39,500	697 699	620 621
30,450 30,500	30,500 30,550	464	464	33,500	33,550	517	517	36,500	36,550 36,550	59 4 596	569	39,500	39,500 39,550	701	622
30,550	30,600	465	465	33,550	33,600	518	518	36,550	36,600	598	570	39,550	39,600	703	623
30,600	30,650	466	466	33,600	33,650	518	518	36,600	36,650	599	571	39,600	39,650	704	623
30,650	30,700	467	467	33,650	33,700	519	519	36,650	36,700	601	572	39,650	39,700	706	624
30,700 30,750	30,750	468	468 460	33,700	33,750	520 521	520 521	36,700 36,750	36,750	603	573	39,700	39,750	708	625
30,750	30,800	469	469	33,750	33,800	521	521	36,750	36,800	605	574	39,750	39,800	710	626
30,800 30,850	30,850 30,900	469 470	469 470	33,800 33,850	33,850 33,900	522 523	522 523	36,800 36,850	36,850 36,900	606 608	574 575	39,800 39,850	39,850 39,900	711 713	627 628
30,850 30,900	30,900 30,950	470	470 471	33,850 33,900	33,900 33,950	523 524	523	36,850 36,900	36,900 36,950	610	575 576	39,850	39,900 39,950	713	629
30,950	31,000	472	472	33,950	34,000	525	525	36,950	37,000	612	577	39,950	40,000	717	630

2008 NE	W JERSE	Y IAX	IABLE	(NJ-1040)) – Conti	nuea		_				_			
If Line 37		And You	ı	If Line 37		And You	l	If Line 37		And You	J	If Line 37		And You	ı
(New Jerse	y Taxable	Checke	d Filing	(New Jerse	y Taxable	Checked	d Filing	(New Jerse	ey Taxable	Checke	d Filing	(New Jerse	y Taxable	Checke	d Filing
Income) Is		Status L	ine —	Income) Is	_	Status L	ine —	Income) Is	_	Status L	_ine —	Income) Is	_	Status L	ine —
At	But	1 or 3	2, 4,	At	But	1 or 3	2, 4,	At	But	1 or 3	2, 4,	At	But	1 or 3	2, 4,
Least	Less	1 01 0	or 5	Least	Less	1 01 0	or 5	Least	Less	1,0,0	or 5	Least	Less	1 0 0	or 5
Least	Than		0 3	Least	Than		013	Least	Than	1	01 3	Least	Than		1013
	man	V T-			man	V	! !a		man	J			man	V T-	
		Your Ta	x is—			Your Ta	x is—			Your Ta	IX IS—			Your Ta	ix is—
	40,000				43,000				46,000				49,000		
40,000	40,050	719	630	43,000	43,050	885	683	46,000	46,050	1,050	735	49,000	49,050	1,216	788
40,050	40,100	722	631	43,050	43,100	887	684	46,050	46,100	1,053	736	49,050	49,100	1,219	789
40,100	40,150	724	632	43,100	43,150	890	685	46,100	46,150	1,056	737	49,100	49,150	1,213	790
						893		· '			738	· '			
40,150	40,200	727	633	43,150	43,200	093	686	46,150	46,200	1,059	130	49,150	49,200	1,224	791
40,200	40,250	730	634	43,200	43,250	896	686	46,200	46,250	1,061	739	49,200	49,250	1,227	791
40,250	40,300	733	635	43,250	43,300	898	687	46,250	46,300	1,064	740	49,250	49,300	1,230	792
40,300	40,350	735	636	43,300	43,350	901	688	46,300	46,350	1,067	741	49,300	49,350	1,233	793
40,350	40,400	738	637	43,350	43,400	904	689	46,350	46,400	1,070	742	49,350	49,400	1,235	794
40,000	40,400	700	""	40,000	40,400	504	000	40,000	40,400	1,070	172	45,000	45,400	1,200	' "
40,400	40,450	741	637	43,400	43,450	907	690	46,400	46,450	1,072	742	49,400	49,450	1,238	795
40,450	40,500	744	638	43,450	43,500	909	691	46,450	46,500	1,075	743	49,450	49,500	1,241	796
40,500	40,550	747	639	43,500	43,550	912	692	46,500	46,550	1,078	744	49,500	49,550	1,244	797
40,550	40,600	749	640	43,550	43,600	915	693	46,550	46,600	1,081	745	49,550	49,600	1,247	798
	•	1		•					· ·				•		1
40,600	40,650	752	641	43,600	43,650	918	693	46,600	46,650	1,084	746	49,600	49,650	1,249	798
40,650	40,700	755	642	43,650	43,700	921	694	46,650	46,700	1,086	747	49,650	49,700	1,252	799
40,700	40,750	758	643	43,700	43,750	923	695	46,700	46,750	1,089	748	49,700	49,750	1,255	800
40,750	40,800	760	644	43,750	43,800	926	696	46,750	46,800	1,092	749	49,750	49,800	1,258	801
	-	1			•				•	1 '			-		
40,800	40,850	763	644	43,800	43,850	929	697	46,800	46,850	1,095	749	49,800	49,850	1,260	802
40,850	40,900	766	645	43,850	43,900	932	698	46,850	46,900	1,097	750	49,850	49,900	1,263	803
40,900	40,950	769	646	43,900	43,950	934	699	46,900	46,950	1,100	751	49,900	49,950	1,266	804
40,950	41,000	771	647	43,950	44,000	937	700	46,950	47,000	1,103	752	49,950	50,000	1,269	805
	41,000				44,000				47,000				50,000		
44.000		774	C40	44.000		040	700	47.000		14400	750	50,000		4.074	1 000
41,000	41,050	774	648	44,000	44,050	940	700	47,000	47,050	1,106	753	50,000	50,050	1,271	806
41,050	41,100	777	649	44,050	44,100	943	701	47,050	47,100	1,108	754	50,050	50,100	1,274	807
41,100	41,150	780	650	44,100	44,150	945	702	47,100	47,150	1,111	755	50,100	50,150	1,277	808
41,150	41,200	782	651	44,150	44,200	948	703	47,150	47,200	1,114	756	50,150	50,200	1,280	809
41,200	41,250	785	651	44,200	44,250	951	704	47,200	47,250	1,117	756	50,200	50,250	1,282	811
41,250	41,300	788	652	44,250	44,300	954	705	47,250	47,300	1,119	757	50,250	50,300	1,285	812
41,300	41,350	791	653	44,300	44,350	956	706	47,300	47,350	1,122	758	50,300	50,350	1,288	813
		793				959	707				759				
41,350	41,400	793	654	44,350	44,400	959	707	47,350	47,400	1,125	759	50,350	50,400	1,291	814
41,400	41,450	796	655	44,400	44,450	962	707	47,400	47,450	1,128	760	50,400	50,450	1,293	815
41,450	41,500	799	656	44,450	44,500	965	708	47,450	47,500	1,130	761	50,450	50,500	1,296	817
41,500	41,550	802	657	44,500	44,550	968	709	47,500	47,550	1,133	762	50,500	50,550	1,299	818
41,550	41,600	805	658	44,550	44,600	970	710	47,550	47,600	1,136	763	50,550	50,600	1,302	819
41,000	41,000			1 1,000	44,000		' '	47,000	41,000	',''		00,000	00,000	1,002	
41,600	41,650	807	658	44,600	44,650	973	711	47,600	47,650	1,139	763	50,600	50,650	1,305	820
41,650	41,700	810	659	44,650	44,700	976	712	47,650	47,700	1,142	764	50,650	50,700	1,307	822
41,700	41,750	813	660	44,700	44,750	979	713	47,700	47.750	1,144	765	50,700	50,750	1,310	823
41,750	41,800	816	661	44,750	44,800	981	714	47,750	47,800	1,147	766	50,750	50,800	1,313	824
		1								1					
41,800	41,850	818	662	44,800	44,850	984	714	47,800	47,850	1,150	767	50,800	50,850	1,316	825
41,850	41,900	821	663	44,850	44,900	987	715	47,850	47,900	1,153	768	50,850	50,900	1,318	826
41,900	41,950	824	664	44,900	44,950	990	716	47,900	47,950	1,155	769	50,900	50,950	1,321	828
41,950	42,000	827	665	44,950	45,000	992	717	47,950	48,000	1,158	770	50,950	51,000	1,324	829
	42,000				45,000				48,000				51,000		
42.000		920	GGF.	45.000		005	740	40 000		1 161	770	E4 000		1 207	020
42,000	42,050	829	665	45,000	45,050 45,400	995	718	48,000	48,050	1,161	770	51,000	51,050	1,327	830
42,050	42,100	832	666	45,050	45,100	998	719	48,050	48,100	1,164	771	51,050	51,100	1,329	831
42,100	42,150	835	667	45,100	45,150	1,001	720	48,100	48,150	1,166	772	51,100	51,150	1,332	833
42,150	42,200	838	668	45,150	45,200	1,003	721	48,150	48,200	1,169	773	51,150	51,200	1,335	834
42,200	42,250	840	669	45,200	45,250	1,006	721	48,200	48,250	1,172	774	51,200	51,250	1,338	835
42,200 42,250	42,250	843	670	45,200 45,250	45,250 45,300	1,000	722	48,250	48,300			51,200	51,250	1,340	836
									,	1,175	775 776				
42,300	42,350	846	671	45,300	45,350	1,012	723	48,300	48,350	1,177	776	51,300	51,350	1,343	837
42,350	42,400	849	672	45,350	45,400	1,014	724	48,350	48,400	1,180	777	51,350	51,400	1,346	839
42,400	42,450	851	672	45,400	45,450	1,017	725	48,400	48,450	1,183	777	51,400	51,450	1,349	840
42,450	42,500	854	673	45,450	45,500	1,017	726	48,450	48,500	1,186	778	51,450	51,500	1,351	841
42,500	42,550	857	674	45,500	45,550 45,550	1,020	727	48,500	48,550	1,189	779	51,500	51,550	1,351	842
		860	675			1,023	728				780	51,500		1,354	844
42,550	42,600	000	0/3	45,550	45,600	1,020	120	48,550	48,600	1,191	/ 60	31,000	51,600	1,357	044
42,600	42,650	863	676	45,600	45,650	1,028	728	48,600	48,650	1,194	781	51,600	51,650	1,360	845
42,650	42,700	865	677	45,650	45,700	1,031	729	48,650	48,700	1,197	782	51,650	51,700	1,363	846
42,700	42,750	868	678	45,700	45,750	1,034	730	48,700	48,750	1,200	783	51,700	51,750	1,365	847
42,750	42,800	871	679	45,750	45,800	1,037	731	48,750	48,800	1,202	784	51,750	51,800	1,368	848
42,800	42,850	874	679	45,800	45,850	1,039	732	48,800	48,850	1,205	784	51,800	51,850	1,371	850
42,850	42,900	876	680	45,850	45,900	1,042	733	48,850	48,900	1,208	785	51,850	51,900	1,374	851
42,900	42,950	879	681	45,900	45,950	1,045	734	48,900	48,950	1,211	786	51,900	51,950	1,376	852
42,950	43,000	882	682	45,950	46,000	1,048	735	48,950	49,000	1,213	787	51,950	52,000	1,379	853
	,			,				, ,,,,,	,			,	,		

If Line 37 (New Jerse Income) Is	<u> </u>	And You Checked Status L	d Filing ine —	If Line 37 (New Jerse Income) Is	y Taxable —	And You Checked Status L	d Filing ine —	If Line 37 (New Jerse Income) Is	<u> </u>	And You Checke Status L	d Filing ine —	If Line 37 (New Jerse Income) Is -		And You Checke Status I	d Filing ₋ine —
At Least	But Less	1 or 3	2, 4, or 5	At Least	But Less	1 or 3	2, 4, or 5	At Least	But Less	1 or 3	2, 4, or 5	At Least	But Less	1 or 3	2, 4, or 5
	Than	Vour To	l		Than	Your Ta	J		Than	Your Ta	l		Than	Vour To	l
	52,000	Your Ta	X 15—		55,000	Tour Ta	x 15—		58,000	Tour Ta	IX 15—		61,000	Your Ta	IX IS—
52,000	52,050	1,382	855	55,000	55,050	1,548	928	58,000	58,050	1,713	1,002	61,000	61,050	1,879	1,075
52,050 52,100	52,100 52,150	1,385 1,387	856 857	55,050 55,100	55,100 55,150	1,550 1,553	929 931	58,050 58,100	58,100 58,150	1,716 1,719	1,003 1,004	61,050 61,100	61,100 61,150	1,882 1,885	1,076 1,078
52,150	52,200	1,390	858	55,150	55,200	1,556	932	58,150	58,200	1,722	1,005	61,150	61,200	1,887	1,079
52,200	52,250	1,393	860	55,200	55,250	1,559	933	58,200	58,250	1,724	1,007	61,200	61,250	1,890	1,080
52,250 52,300	52,300 52,350	1,396 1,398	861 862	55,250 55,300	55,300 55,350	1,561 1,564	934 935	58,250 58,300	58,300 58,350	1,727 1,730	1,008 1,009	61,250 61,300	61,300 61,350	1,893 1,896	1,081 1,082
52,350	52,400	1,401	863	55,350	55,400	1,567	937	58,350	58,400	1,733	1,010	61,350	61,400	1,898	1,084
52,400 52,450	52,450 52,500	1,404 1,407	864 866	55,400 55,450	55,450 55,500	1,570 1,572	938 939	58,400 58,450	58,450 58,500	1,735 1,738	1,011 1,013	61,400 61,450	61,450 61,500	1,901 1,904	1,085 1,086
52,500	52,550	1,410	867	55,500	55,550	1,575	940	58,500	58,550	1,741	1,014	61,500	61,550	1,907	1,087
52,550	52,600	1,412	868	55,550	55,600	1,578	942	58,550	58,600	1,744	1,015	61,550	61,600	1,910	1,089
52,600 52,650	52,650 52,700	1,415 1,418	869 871	55,600 55,650	55,650 55,700	1,581 1,584	943 944	58,600 58,650	58,650 58,700	1,747 1,749	1,016 1,018	61,600 61,650	61,650 61,700	1,912 1,915	1,090 1,091
52,700 52,750	52,750 52,800	1,421 1,423	872 873	55,700 55,750	55,750 55,800	1,586 1,589	945 946	58,700 58,750	58,750 58,800	1,752 1,755	1,019 1,020	61,700 61,750	61,750 61,800	1,918 1,921	1,092 1,093
52,800	52,850	1,426	874	55,800	55,850	1,592	948	58,800	58,850	1,758	1,020	61,800	61,850	1,923	1,095
52,850	52,900	1,429	875	55,850	55,900	1,595	949	58,850	58,900	1,760	1,022	61,850	61,900	1,926	1,096
52,900 52,950	52,950 53,000	1,432 1,434	877 878	55,900 55,950	55,950 56,000	1,597 1,600	950 951	58,900 58,950	58,950 59,000	1,763 1,766	1,024 1,025	61,900 61,950	61,950 62,000	1,929 1,932	1,097 1,098
	53,000				56,000				59,000				62,000		
53,000 53,050	53,050 53,100	1,437 1,440	879 880	56,000 56,050	56,050 56,100	1,603 1,606	953 954	59,000 59,050	59,050 59,100	1,769 1,771	1,026 1,027	62,000 62,050	62,050 62,100	1,934 1,937	1,100 1,101
53,100	53,150	1,443	882	56,100	56,150	1,608	955	59,100	59,150	1,774	1,029	62,100	62,150	1,940	1,102
53,150 53,200	53,200 53,250	1,445 1,448	883 884	56,150 56,200	56,200 56,250	1,611 1,614	956 958	59,150 59,200	59,200 59,250	1,777 1,780	1,030 1,031	62,150 62,200	62,200 62,250	1,943	1,103 1,105
53,250 53,250	53,250	1,446	885	56,250	56,250 56,300	1,617	959	59,250 59,250	59,250 59,300	1,782	1,031	62,250	62,300	1,948	1,105
53,300 53,350	53,350 53,400	1,454 1,456	886 888	56,300 56,350	56,350 56,400	1,619 1,622	960 961	59,300 59,350	59,350 59,400	1,785 1,788	1,033 1,035	62,300 62,350	62,350 62,400	1,951 1,954	1,107 1,108
53,400	53,450	1,459	889	56,400	56,450	1,625	962	59,400	59,450	1,791	1,036	62,400	62,450	1,956	1,109
53,450 53,500	53,500 53,550	1,462 1,465	890 891	56,450 56,500	56,500 56,550	1,628 1,631	964 965	59,450 59,500	59,500 59,550	1,793 1,796	1,037 1,038	62,450 62,500	62,500 62,550	1,959 1,962	1,111 1,112
53,550 53,550	53,600	1,468	893	56,550	56,600	1,633	966	59,550	59,600	1,799	1,030	62,550	62,600	1,965	1,113
53,600	53,650	1,470	894	56,600	56,650	1,636	967	59,600	59,650	1,802	1,041	62,600	62,650	1,968	1,114
53,650 53,700	53,700 53,750	1,473 1,476	895 896	56,650 56,700	56,700 56,750	1,639 1,642	969 970	59,650 59,700	59,700 59,750	1,805 1,807	1,042 1,043	62,650 62,700	62,700 62,750	1,970 1,973	1,116 1,117
53,750	53,800	1,479	897	56,750	56,800	1,644	971	59,750	59,800	1,810	1,044	62,750	62,800	1,976	1,118
53,800 53,850	53,850 53,900	1,481 1,484	899 900	56,800 56,850	56,850 56,900	1,647 1,650	972 973	59,800 59,850	59,850 59,900	1,813 1,816	1,046 1,047	62,800 62,850	62,850 62,900	1,979 1,981	1,119 1,120
53,850 53,900	53,950	1,487	901	56,900	56,950	1,653	975	59,900	59,950	1,818	1,048	62,900	62,950	1,984	1,122
53,950	54,000 54,000	1,490	902	56,950	57,000 57,000	1,655	976	59,950	60,000	1,821	1,049	62,950	63,000 63,000	1,987	1,123
54,000	54,050	1,492	904	57,000	57,000	1,658	977	60,000	60,050	1,824	1,051	63,000	63,050	1,990	1,124
54,050 54,100	54,100 54,150	1,495 1,498	905 906	57,050 57,100	57,100 57,150	1,661 1,664	978 980	60,050 60,100	60,100 60,150	1,827 1,829	1,052 1,053	63,050 63,100	63,100 63,150	1,992 1,995	1,125 1,127
54,150	54,200	1,501	907	57,150	57,200	1,666	981	60,150	60,200	1,832	1,054	63,150	63,200	1,998	1,128
54,200	54,250	1,503	909	57,200	57,250	1,669	982	60,200	60,250	1,835	1,056	63,200	63,250	2,001	1,129
54,250 54,300	54,300 54,350	1,506 1,509	910 911	57,250 57,300	57,300 57,350	1,672 1,675	983 984	60,250 60,300	60,300 60,350	1,838 1,840	1,057 1,058	63,250 63,300	63,300 63,350	2,003 2,006	1,130 1,131
54,350	54,400	1,512	912	57,350	57,400	1,677	986	60,350	60,400	1,843	1,059	63,350	63,400	2,009	1,133
54,400 54,450	54,450 54,500	1,514 1,517	913 915	57,400 57,450	57,450 57,500	1,680 1,683	987 988	60,400 60,450	60,450 60,500	1,846 1,849	1,060 1,062	63,400 63,450	63,450 63,500	2,012 2,014	1,134 1,135
54,500	54,550	1,520	916	57,500	57,550	1,686	989	60,500	60,550	1,852	1,063	63,500	63,550	2,017	1,136
54,550	54,600	1,523	917	57,550	57,600	1,689	991	60,550	60,600	1,854	1,064	63,550	63,600	2,020	1,138
54,600 54,650	54,650 54,700	1,526 1,528	918 920	57,600 57,650	57,650 57,700	1,691 1,694	992 993	60,600 60,650	60,650 60,700	1,857 1,860	1,065 1,067	63,600 63,650	63,650 63,700	2,023 2,026	1,139 1,140
54,700 54,750	54,750 54,800	1,531 1,534	921 922	57,700 57,750	57,750 57,800	1,697 1,700	994 995	60,700 60,750	60,750 60,800	1,863 1,865	1,068 1,069	63,700 63,750	63,750 63,800	2,028 2,031	1,141 1,142
54,750	54,850	1,534	923	57,750 57,800	57,850 57,850	1,700	993	60,800	60,850	1,868	1,009	63,800	63,850	2,031	1,144
54,850	54,900	1,539	924	57,850	57,900	1,705	998	60,850	60,900	1,871	1,071	63,850	63,900	2,037	1,145
54,900 54,950	54,950 55,000	1,542 1,545	926 927	57,900 57,950	57,950 58,000	1,708 1,711	999 1,000	60,900 60,950	60,950 61,000	1,874 1,876	1,073 1,074	63,900 63,950	63,950 64,000	2,039 2,042	1,146 1,147

2008 NE	W JERSE)) – Conti										
If Line 37	v Tovob!-	And You		If Line 37	v Tovobi-	And You		If Line 37	v Tovok!-	And You		If Line 37	y Toyob! -	And You	
(New Jersey Income) Is -		Checke Status L	-	(New Jerse Income) Is		Checked Status L		(New Jerse Income) Is		Checke Status L		(New Jerse Income) Is -		Checke Status I	•
At	But	1 or 3	2, 4,	At	But	1 or 3	2, 4,	At	But	1 or 3	2, 4,	At	But	1 or 3	2, 4,
Least	Less		or 5	Least	Less		or 5	Least	Less		or 5	Least	Less		or 5
	Than	Your Ta	l v le—		Than	Your Ta	i v le—		Than	Your Ta	l v le—		Than	Your Ta	l v le—
	64.000	four la	ix is—		67.000	four la	x is—		70.000	four la	ix is—		72 000	Tour 1a	ix is—
64,000	64,000 64,050	2,045	1,149	67,000	67,000 67,050	2,211	1,222	70,000	70,000 70,050	2,376	1,296	73,000	73,000 73,050	2,542	1,401
64,050	64,100	2,048	1,150	67,050	67,100	2,213	1,223	70,050	70,000	2,379	1,298	73,050	73,100	2,545	1,403
64,100	64,150	2,050	1,151	67,100	67,150	2,216	1,225	70,100	70,150	2,382	1,299	73,100	73,150	2,548	1,404
64,150	64,200	2,053	1,152	67,150	67,200	2,219	1,226	70,150	70,200	2,385	1,301	73,150	73,200	2,550	1,406
64,200	64,250	2,056	1,154	67,200	67,250	2,222	1,227	70,200	70,250	2,387	1,303	73,200	73,250	2,553	1,408
64,250 64,300	64,300 64,350	2,059 2,061	1,155 1,156	67,250 67,300	67,300 67,350	2,224 2,227	1,228 1,229	70,250 70,300	70,300 70,350	2,390 2,393	1,305 1,306	73,250 73,300	73,300 73,350	2,556 2,559	1,410 1,411
64,350	64,400	2,064	1,150	67,350	67,400	2,227	1,229	70,350	70,330	2,396	1,308	73,350	73,400	2,561	1,411
64,400	64,450	2,067	1,158	67,400	67,450	2,233	1,232	70,400	70,450	2,398	1,310	73,400	73,450	2,564	1,415
64,450	64,500	2,070	1,160	67,450	67,500	2,235	1,233	70,450	70,500	2,401	1,312	73,450	73,500	2,567	1,417
64,500	64,550	2,073	1,161	67,500	67,550	2,238	1,234	70,500	70,550	2,404	1,313	73,500	73,550	2,570	1,418
64,550	64,600	2,075	1,162	67,550	67,600	2,241	1,236	70,550	70,600	2,407	1,315	73,550	73,600	2,573	1,420
64,600	64,650	2,078	1,163	67,600 67,650	67,650 67,700	2,244	1,237	70,600	70,650	2,410	1,317	73,600	73,650	2,575	1,422
64,650 64,700	64,700 64,750	2,081 2,084	1,165 1,166	67,650 67,700	67,700 67,750	2,247 2,249	1,238 1,239	70,650 70,700	70,700 70,750	2,412 2,415	1,319 1,320	73,650 73,700	73,700 73,750	2,578 2,581	1,424 1,425
64,750	64,800	2,086	1,167	67,750	67,800	2,252	1,240	70,750	70,800	2,418	1,322	73,750	73,800	2,584	1,427
64,800	64,850	2,089	1,168	67,800	67,850	2,255	1,242	70,800	70,850	2,421	1,324	73,800	73,850	2,586	1,429
64,850	64,900	2,092	1,169	67,850	67,900	2,258	1,243	70,850	70,900	2,423	1,326	73,850	73,900	2,589	1,431
64,900 64,950	64,950 65,000	2,095 2,097	1,171 1,172	67,900 67,950	67,950 68,000	2,260 2,263	1,244 1,245	70,900 70,950	70,950 71,000	2,426 2,429	1,327 1,329	73,900 73,950	73,950 74,000	2,592 2,595	1,432 1,434
64,950	65,000	2,097	1,174	01,950	68,000	2,203	1,240	10,900	71,000 71,000	1 4,448	1,329	13,900	74,000	2,595	1,434
65,000	65,050	2,100	1,173	68,000	68,050	2,266	1,247	71,000	71,000	2,432	1,331	74,000	74,000	2,597	1,436
65,050	65,100	2,103	1,174	68,050	68,100	2,269	1,248	71,050	71,100	2,434	1,333	74,050	74,100	2,600	1,438
65,100	65,150	2,106	1,176	68,100	68,150	2,271	1,249	71,100	71,150	2,437	1,334	74,100	74,150	2,603	1,439
65,150	65,200	2,108	1,177	68,150	68,200	2,274	1,250	71,150	71,200	2,440	1,336	74,150	74,200	2,606	1,441
65,200 65,250	65,250 65,300	2,111 2,114	1,178 1,179	68,200 68,250	68,250 68,300	2,277 2,280	1,252 1,253	71,200 71,250	71,250 71,300	2,443 2,445	1,338 1,340	74,200 74,250	74,250 74,300	2,608 2,611	1,443 1,445
65,250 65,300	65,350	2,114	1,179	68,300	68,350	2,280	1,253	71,250	71,300	2,445	1,340	74,250	74,300 74,350	2,611	1,445
65,350	65,400	2,119	1,182	68,350	68,400	2,285	1,255	71,350	71,400	2,451	1,343	74,350	74,400	2,617	1,448
65,400	65,450	2,122	1,183	68,400	68,450	2,288	1,256	71,400	71,450	2,454	1,345	74,400	74,450	2,619	1,450
65,450	65,500	2,125	1,184	68,450	68,500	2,291	1,258	71,450	71,500	2,456	1,347	74,450	74,500	2,622	1,452
65,500 65,550	65,550 65,600	2,128 2,131	1,185 1,187	68,500 68,550	68,550 68,600	2,294 2,296	1,259 1,260	71,500 71,550	71,550 71,600	2,459 2,462	1,348 1,350	74,500 74,550	74,550 74,600	2,625 2,628	1,453 1,455
65,600	65,650	2,133	1,188	68,600	68,650	2,299	1,261	71,600	71,650	2,465	1,352	74,600	74,650	2,631	1,457
65,650	65,700	2,136	1,189	68,650	68,700	2,302	1,263	71,650	71,700	2,468	1,352	74,650	74,700	2,633	1,459
65,700	65,750	2,139	1,190	68,700	68,750	2,305	1,264	71,700	71,750	2,470	1,355	74,700	74,750	2,636	1,460
65,750	65,800	2,142	1,191	68,750	68,800	2,307	1,265	71,750	71,800	2,473	1,357	74,750	74,800	2,639	1,462
65,800	65,850	2,144	1,193	68,800	68,850	2,310	1,266	71,800	71,850	2,476	1,359	74,800	74,850	2,642	1,464
65,850 65,900	65,900 65,950	2,147 2,150	1,194 1,195	68,850 68,900	68,900 68,950	2,313 2,316	1,267 1,269	71,850 71,900	71,900 71,950	2,479 2,481	1,361 1,362	74,850 74,900	74,900 74,950	2,644 2,647	1,466 1,467
65,950	66,000	2,153	1,196	68,950	69,000	2,318	1,270	71,950	72,000	2,484	1,364	74,950	75,000	2,650	1,469
	66,000				69,000				72,000				75,000		
66,000	66,050	2,155	1,198	69,000	69,050	2,321	1,271	72,000	72,050	2,487	1,366	75,000	75,050	2,653	1,471
66,050 66,100	66,100 66,150	2,158 2,161	1,199 1,200	69,050 69,100	69,100 69,150	2,324 2,327	1,272 1,274	72,050 72,100	72,100 72,150	2,490 2,492	1,368 1,369	75,050 75,100	75,100 75,150	2,656 2,659	1,473 1,474
66,150	66,200	2,164	1,200	69,150	69,200	2,329	1,274	72,100	72,130	2,495	1,309	75,150 75,150	75,130 75,200	2,662	1,474
66,200	66,250	2,166	1,203	69,200	69,250	2,332	1,276	72,200	72,250	2,498	1,373	75,200	75,250	2,666	1,478
66,250	66,300	2,169	1,204	69,250	69,300	2,335	1,277	72,250	72,300	2,501	1,375	75,250	75,300	2,669	1,480
66,300	66,350	2,172	1,205	69,300	69,350	2,338	1,278	72,300	72,350	2,503	1,376	75,300	75,350 75,400	2,672	1,481
66,350	66,400	2,175	1,206	69,350	69,400	2,340	1,280	72,350	72,400	2,506	1,378	75,350	75,400	2,675	1,483
66,400 66,450	66,450 66,500	2,177	1,207	69,400 69,450	69,450 69,500	2,343	1,281	72,400	72,450 72,500	2,509	1,380	75,400 75,450	75,450 75,500	2,678	1,485
66,450 66,500	66,500 66,550	2,180 2,183	1,209 1,210	69,450 69,500	69,500 69,550	2,346 2,349	1,282 1,283	72,450 72,500	72,500 72,550	2,512 2,515	1,382 1,383	75,450 75,500	75,500 75,550	2,682 2,685	1,487 1,488
66,550	66,600	2,186	1,211	69,550	69,600	2,352	1,285	72,550	72,600	2,517	1,385	75,550	75,600	2,688	1,490
66,600	66,650	2,189	1,212	69,600	69,650	2,354	1,286	72,600	72,650	2,520	1,387	75,600	75,650	2,691	1,492
66,650	66,700	2,191	1,214	69,650	69,700	2,357	1,287	72,650	72,700	2,523	1,389	75,650	75,700	2,694	1,494
66,700 66,750	66,750 66,800	2,194 2,197	1,215 1,216	69,700 69,750	69,750 69,800	2,360 2,363	1,288 1,289	72,700 72,750	72,750 72,800	2,526 2,528	1,390 1,392	75,700 75,750	75,750 75,800	2,697 2,701	1,495 1,497
						1	I							1	
66,800 66,850	66,850 66,900	2,200 2,202	1,217 1,218	69,800 69,850	69,850 69,900	2,365 2,368	1,291 1,292	72,800 72,850	72,850 72,900	2,531 2,534	1,394 1,396	75,800 75,850	75,850 75,900	2,704 2,707	1,499 1,501
66,900	66,950	2,205	1,220	69,900	69,950	2,371	1,293	72,900	72,950	2,537	1,397	75,900	75,950	2,710	1,502
66,950	67,000	2,208	1,221	69,950	70,000	2,374	1,294	72,950	73,000	2,539	1,399	75,950	76,000	2,713	1,504

If Line 37	W JERSE	And You		If Line 37)) – Conti	nuea And You	<u> </u>	If Line 37		And You		If Line 37		And You	<u></u>
(New Jersey Income) Is -	_	Checke Status L	d Filing ine —	(New Jerse Income) Is		Checked Status L	d Filing ine —	(New Jerse Income) Is	<u> </u>	Checke Status L	d Filing ine —	(New Jerse Income) Is -	_	Checke Status I	d Filing _ine —
At Least	But Less	1 or 3	2, 4, or 5	At Least	But Less	1 or 3	2, 4, or 5	At Least	But Less	1 or 3	2, 4, or 5	At Least	But Less	1 or 3	2, 4, or 5
	Than	Your Ta	l		Than	Vour To			Than	Vour To	l		Than	Vour To	I
-	76,000	1 tour 1a	ix is—		79,000	Your Ta	x is—		82,000	Your Ta	ix is—		85,000	Your Ta	ix is—
76,000	76,050	2,717	1,506	79,000	79,050	2,908	1,611	82,000	82,050	3,099	1,757	85,000	85,050	3,290	1,923
76,050 76,100	76,100 76,150	2,720 2,723	1,508 1,509	79,050 79,100	79,100 79,150	2,911 2,914	1,613 1,614	82,050 82,100	82,100 82,150	3,102 3,105	1,760 1,762	85,050 85,100	85,100 85,150	3,293 3,296	1,925 1,928
76,150	76,200	2,726	1,511	79,150	79,200	2,917	1,616	82,150	82,200	3,108	1,765	85,150	85,200	3,299	1,931
76,200	76,250	2,729	1,513	79,200	79,250	2,920	1,618	82,200	82,250	3,111	1,768	85,200	85,250	3,303	1,934
76,250 76,300	76,300 76,350	2,732 2,736	1,515 1,516	79,250 79,300	79,300 79,350	2,924 2,927	1,620 1,621	82,250 82,300	82,300 82,350	3,115 3,118	1,771 1,773	85,250 85,300	85,300 85,350	3,306 3,309	1,936 1,939
76,350	76,400	2,739	1,518	79,350	79,400	2,930	1,623	82,350	82,400	3,121	1,776	85,350	85,400	3,312	1,942
76,400 76,450	76,450 76,500	2,742 2,745	1,520 1,522	79,400 79,450	79,450 79,500	2,933 2,936	1,625 1,627	82,400 82,450	82,450 82,500	3,124 3,127	1,779 1,782	85,400 85,450	85,450 85,500	3,315 3,319	1,945 1,947
76,500	76,550	2,748	1,523	79,500	79,550	2,939	1,628	82,500	82,550	3,131	1,785	85,500	85,550	3,322	1,950
76,550	76,600	2,752	1,525	79,550	79,600	2,943	1,630	82,550	82,600	3,134	1,787	85,550	85,600	3,325	1,953
76,600 76,650	76,650 76,700	2,755 2,758	1,527 1,529	79,600 79,650	79,650 79,700	2,946 2,949	1,632 1,634	82,600 82,650	82,650 82,700	3,137 3,140	1,790 1,793	85,600 85,650	85,650 85,700	3,328 3,331	1,956 1,959
76,700 76,750	76,750 76,800	2,761 2,764	1,530 1,532	79,700 79,750	79,750 79,800	2,952 2,955	1,635 1,637	82,700 82,750	82,750 82,800	3,143 3,147	1,796 1,798	85,700 85,750	85,750 85,800	3,334 3,338	1,961 1,964
76,800	76,850	2,768	1,534	79,800	79,850	2,959	1,639	82,800	82,850	3,150	1,801	85,800	85,850	3,341	1,967
76,850	76,900	2,771	1,536	79,850	79,900	2,962	1,641	82,850	82,900	3,153	1,804	85,850	85,900	3,344	1,970
76,900 76,950	76,950 77,000	2,774 2,777	1,537 1,539	79,900 79,950	79,950 80,000	2,965 2,968	1,642 1,644	82,900 82,950	82,950 83,000	3,156 3,159	1,807 1,809	85,900 85,950	85,950 86,000	3,347 3,350	1,972 1,975
	77,000				80,000				83,000				86,000		
77,000 77,050	77,050 77,100	2,780 2,783	1,541 1,543	80,000 80,050	80,050 80,100	2,971 2,975	1,646 1,649	83,000 83,050	83,050 83,100	3,162 3,166	1,812 1,815	86,000 86,050	86,050 86,100	3,354 3,357	1,978 1,981
77,100	77,150	2,787	1,544	80,100	80,150	2,978	1,652	83,100	83,150	3,169	1,818	86,100	86,150	3,360	1,983
77,150 77,200	77,200 77,250	2,790 2,793	1,546 1,548	80,150 80,200	80,200 80,250	2,981 2,984	1,655 1,657	83,150 83,200	83,200 83,250	3,172 3,175	1,820 1,823	86,150 86,200	86,200 86,250	3,363 3,366	1,986 1,989
77,250	77,300	2,796	1,550	80,250	80,300	2,987	1,660	83,250	83,300	3,178	1,826	86,250	86,300	3,369	1,992
77,300 77,350	77,350 77,400	2,799 2,803	1,551 1,553	80,300 80,350	80,350 80,400	2,990 2,994	1,663 1,666	83,300 83,350	83,350 83,400	3,182 3,185	1,829 1,831	86,300 86,350	86,350 86,400	3,373 3,376	1,994 1,997
77,400	77,450	2,806	1,555	80,400	80,450	2,997	1,668	83,400	83,450	3,188	1,834	86,400	86,450	3,379	2,000
77,450 77,500	77,500 77,550	2,809 2,812	1,557 1,558	80,450 80,500	80,500 80,550	3,000 3,003	1,671 1,674	83,450 83,500	83,500 83,550	3,191 3,194	1,837 1,840	86,450 86,500	86,500 86,550	3,382 3,385	2,003 2,006
77,550	77,600	2,815	1,560	80,550	80,600	3,006	1,677	83,550	83,600	3,197	1,843	86,550	86,600	3,389	2,008
77,600	77,650	2,818	1,562	80,600	80,650	3,010	1,680	83,600	83,650	3,201	1,845	86,600	86,650	3,392	2,011
77,650 77,700	77,700 77,750	2,822 2,825	1,564 1,565	80,650 80,700	80,700 80,750	3,013 3,016	1,682 1,685	83,650 83,700	83,700 83,750	3,204 3,207	1,848 1,851	86,650 86,700	86,700 86,750	3,395 3,398	2,014 2,017
77,750	77,800	2,828	1,567	80,750	80,800	3,019	1,688	83,750	83,800	3,210	1,854	86,750	86,800	3,401	2,019
77,800 77,850	77,850 77,900	2,831 2,834	1,569 1,571	80,800 80,850	80,850 80,900	3,022 3,025	1,691 1,693	83,800 83,850	83,850 83,900	3,213 3,217	1,856 1,859	86,800 86,850	86,850 86,900	3,405 3,408	2,022 2,025
77,900	77,950	2,838	1,572	80,900	80,950	3,029	1,696	83,900	83,950	3,220	1,862	86,900	86,950	3,411	2,028
77,950	78,000 78,000	2,841	1,574	80,950	81,000 81,000	3,032	1,699	83,950	84,000 84,000	3,223	1,865	86,950	87,000 87,000	3,414	2,030
78,000	78,050	2,844	1,576	81,000	81,050	3,035	1,702	84,000	84,050	3,226	1,867	87,000	87,050	3,417	2,033
78,050 78,100	78,100 78,150	2,847 2,850	1,578 1,579	81,050 81,100	81,100 81,150	3,038 3,041	1,704 1,707	84,050 84,100	84,100 84,150	3,229 3,233	1,870 1,873	87,050 87,100	87,100 87,150	3,420 3,424	2,036 2,039
78,150	78,200	2,853	1,581	81,150	81,200	3,045	1,710	84,150	84,200	3,236	1,876	87,150	87,200	3,427	2,041
78,200 78,250	78,250 78,300	2,857 2,860	1,583 1,585	81,200 81,250	81,250 81,300	3,048 3,051	1,713 1,715	84,200 84,250	84,250 84,300	3,239 3,242	1,878 1,881	87,200 87,250	87,250 87,300	3,430 3,433	2,044 2,047
78,300	78,350	2,863	1,586	81,300	81,350	3,054	1,718	84,300	84,350	3,245	1,884	87,300	87,350	3,436	2,050
78,350	78,400 78,450	2,866	1,588	81,350	81,400	3,057	1,721	84,350	84,400	3,248	1,887	87,350	87,400 87,450	3,440	2,052
78,400 78,450	78,450 78,500	2,869 2,873	1,590 1,592	81,400 81,450	81,450 81,500	3,061 3,064	1,724 1,726	84,400 84,450	84,450 84,500	3,252 3,255	1,889 1,892	87,400 87,450	87,450 87,500	3,443 3,446	2,055 2,058
78,500 78,550	78,550 78,600	2,876 2,879	1,593 1,595	81,500 81,550	81,550 81,600	3,067 3,070	1,729 1,732	84,500 84,550	84,550 84,600	3,258 3,261	1,895 1,898	87,500 87,550	87,550 87,600	3,449 3,452	2,061 2,064
78,600	78,650	2,882	1,597	81,600	81,650	3,073	1,735	84,600	84,650	3,264	1,901	87,600	87,650	3,455	2,066
78,650	78,700	2,885	1,599	81,650	81,700	3,076	1,738	84,650	84,700	3,268	1,903	87,650	87,700	3,459	2,069
78,700 78,750	78,750 78,800	2,889 2,892	1,600 1,602	81,700 81,750	81,750 81,800	3,080 3,083	1,740 1,743	84,700 84,750	84,750 84,800	3,271 3,274	1,906 1,909	87,700 87,750	87,750 87,800	3,462 3,465	2,072 2,075
78,800	78,850	2,895	1,604	81,800	81,850	3,086	1,746	84,800	84,850	3,277	1,912	87,800	87,850	3,468	2,077
78,850 78,900	78,900 78,950	2,898 2,901	1,606 1,607	81,850 81,900	81,900 81,950	3,089 3,092	1,749 1,751	84,850 84,900	84,900 84,950	3,280 3,283	1,914 1,917	87,850 87,900	87,900 87,950	3,471 3,475	2,080 2,083
78,950	79,000	2,904	1,609	81,950	82,000	3,096	1,754	84,950	85,000	3,287	1,920	87,950	88,000	3,478	2,086

Checked Filling Checked Fi	2008 NEW JERSEY TAX TABLE (NJ-1040) – Continued															
	If Line 37		And You		If Line 37		And You		If Line 37				If Line 37	-		
No. Part P																•
			1 01 3				1013				1 01 3				1 01 3	
								l -				l				
			Your Ta	x Is—			Your Ta	x Is—			Your Ta	x Is—			Your Ta	x Is—
8.6.100 8.6.100 8.7.100 3.497 2.00 91.000 91		88,000				91,000				94,000				97,000	_	
84,100		•			· ′	,			· ·	•	1 '			•		2,586
88,200 88,200 3,404 2,007 91,500 91,200 3,682 2,282 94,500 94,200 3,873 2,428 97,500 97,200 4,004 2,55 88,250 88,300 88,300 83,301 2,005 91,300 91,300 91,500 3,688 2,268 94,250 94,200 3,879 2,441 97,250 97,300 4,077 2,68 88,300 88,300 83,501 2,113 91,400 91,500 3,684 2,273 94,300 94,400 3,885 2,436 97,350 97,400 4,077 2,68 88,450 88,500 83,501 2,113 91,400 91,500 3,701 2,278 94,500 94,000 3,885 2,436 97,350 97,400 4,077 2,68 88,450 88,500 83,500 3,511 2,113 91,400 91,500 3,701 2,278 94,450 94,500 3,885 2,436 97,450 97,500 4,083 2,68 88,500 83,500 3,511 2,113 91,400 91,500 3,701 2,278 94,500 94,500 3,885 2,436 97,450 97,500 4,083 2,68 88,500 83,500 3,511 2,113 91,600 91,500 3,701 2,278 94,500 94,500 3,885 2,438 97,500 97,500 4,083 2,68 88,500 83,500 3,511 2,113 91,600 91,600 3,701 2,278 94,500 94,500 3,885 2,448 97,450 97,500 4,083 2,68 88,500 83,500 3,511 2,119 91,600 91,600 3,701 2,278 94,500 94,500 3,885 2,448 97,450 97,500 4,083 2,68 88,500 83,500 3,511 2,119 91,600 91,600 3,701 2,278 94,500 94,500 3,885 2,448 97,450 97,500 4,083 2,68 88,500 83,500 3,512 2,101 91,750																2,588
88,250 83,050 3,040 2,050 91,3	•															2,591
83,500 83,300 3,477 2,102 91,500 91,300 3,688 2,286 94,250 94,300 3,879 2,434 97,250 97,300 4,077 2,518 83,500 83,400 3,000 2,108 91,300 91,300 3,694 2,273 94,300 94,300 3,885 2,439 97,350 97,400 4,077 2,618 83,450 88,400 88,500 3,510 2,113 91,400 91,450 3,086 2,279 94,400 94,500 3,882 2,439 97,350 97,400 4,033 2,68 88,400 88,500 3,510 2,113 91,400 91,500 3,701 2,779 94,400 94,500 3,882 2,445 97,450 97,500 4,033 2,68 88,400 88,500 3,510 2,113 91,500 91,500 3,701 2,779 94,400 94,500 3,882 2,445 97,450 97,500 4,033 2,68 88,600 3,510 2,113 91,500 91,500 3,701 2,279 94,400 94,500 3,882 2,445 97,450 97,500 4,033 2,68 88,600 3,510 2,113 91,500 91,500 3,701 2,279 94,400 94,500 3,882 2,445 97,450 97,500 4,033 2,68 88,600 3,520 2,122 91,600 91,600 3,701 2,282 94,500 94,600 3,882 2,445 97,450 97,500 4,033 2,68 88,600 3,520 2,122 91,600 91,600 91,600 3,710 2,28 94,500 94,600 3,882 2,445 97,450 97,500 4,033 2,68 88,600 3,520 2,122 91,600 91,600 91,700				l	•		1		•		1				1	
88,350 8,360 3,000 2,105 91,300 91,350 3,091 2,277 94,300 94,350 3,882 2,439 97,300 97,300 4,073 28,88,350 8,84,00 3,505 2,110 91,400 91,450 3,098 2,278 94,300 94,500 3,889 2,442 97,400 97,400 4,090 2,68 8,850 3,510 2,110 91,500 91,500 3,098 2,279 94,400 94,500 3,895 2,446 97,500 4,090 2,68 8,850 3,511 2,116 91,500 91,550 3,704 2,225 94,500 94,500 3,895 2,446 97,500 4,090 2,68 8,850 3,511 2,116 91,500 91,500 3,704 2,225 94,500 94,500 3,895 2,446 97,500 97,500 4,092 2,68 8,800 3,511 2,110 91,550 91,500 3,704 2,225 94,500 94,500 3,895 2,449 97,500 97,500 4,092 2,68 8,500 3,511 2,122 91,600 91,500 3,704 2,225 94,500 94,500 3,895 2,449 97,500 97,500 4,092 2,68 8,500 3,511 2,122 91,600 91,500 3,700 2,226 94,500 94,500 3,905 2,450 97,500 4,092 2,68 8,500 3,000 3,222 2,131 91,600 91,700 3,712 2,229 94,600 94,700 3,000 2,450 97,500 4,092 2,68 8,500 3,222 2,133 91,800 91,700 3,712 2,220 94,500 94,700 3,000 2,450 97,500 4,092 2,68 8,500 3,222 2,133 91,800 91,750 3,712 2,220 94,500 94,700 3,000 2,450 97,700 97,700 40,700 2,26 8,500 94,700 3,000 94,700 3,000 94,700 3,000 94,700 3,000 94,700 3,000 94,700 3,000 94,700																2,597
88,400 88,400 3,503 2,109 91,500 91,400 3,694 2,775 94,360 94,600 3,885 2,429 97,350 97,400 4,077 2,885 88,400 88,500																2,602
88,500 88,500 3,516 2,119 91,500 91,500 3,701 2,729 94,450 94,500 1,805 2,445 97,450 97,500 4,083 2,65 88,600 3,5516 2,119 91,550 31,500 3,707 2,285 94,550 34,560 3,885 2,445 97,600 97,560 97,560 4,089 2,65 88,600 3,576 2,119 91,550 31,000 3,707 2,285 94,550 34,600 3,885 2,445 97,600 97,560 97,600 4,089 2,65 88,600 8,650 83,700 82,750 3,526 2,124 91,600 91,650 3,707 2,285 94,500 94,650 3,001 2,425 97,600 97,650 4,092 2,65 88,600 8,700 3,222 2,124 91,600 91,650 3,700 3,713 2,200 94,850 94,700 3,005 2,466 97,650 97,700 97,700 4,005 2,65 88,700 88,700 88,700 88,700 88,700 88,700 88,700 88,700 88,700 88,800	88,350	88,400	3,503	2,108	91,350	91,400	3,694	2,273	94,350	94,400	3,885	2,439	97,350	97,400	4,077	2,605
88,500 88,500 3,516 2,119 91,500 91,500 3,701 2,729 94,450 94,500 1,805 2,445 97,450 97,500 4,083 2,65 88,600 3,5516 2,119 91,550 31,500 3,707 2,285 94,550 34,560 3,885 2,445 97,600 97,560 97,560 4,089 2,65 88,600 3,576 2,119 91,550 31,000 3,707 2,285 94,550 34,600 3,885 2,445 97,600 97,560 97,600 4,089 2,65 88,600 8,650 83,700 82,750 3,526 2,124 91,600 91,650 3,707 2,285 94,500 94,650 3,001 2,425 97,600 97,650 4,092 2,65 88,600 8,700 3,222 2,124 91,600 91,650 3,700 3,713 2,200 94,850 94,700 3,005 2,466 97,650 97,700 97,700 4,005 2,65 88,700 88,700 88,700 88,700 88,700 88,700 88,700 88,700 88,700 88,800	88,400	88,450	3,506	2,110	91,400	91,450	3,698	2,276	94,400	94,450	3,889	2,442	97,400	97,450	4,080	2,608
88,600 8,600 3,516 2,119 91,500 91,600 3,707 2,226 94,500 3,989 2,450 97,600 4,009 2,65 8,650 88,700 83,650 3,512 2,124 91,650 91,700 3,713 2,227 94,600 3,009 2,456 97,600 97,600 4,009 2,65 88,700 88,700 83,700 3,522 2,124 91,650 91,700 91,700 3,717 2,239 94,600 3,009 2,456 97,600 97,700 97,700 4,009 2,65 88,700 88,700 88,700 88,700 88,700 88,700 88,700 88,700 88,800 3,529 2,130 91,750 91,800 3,720 2,206 94,750 94,800 3,911 2,461 97,750 97,800 4,102 2,65 88,800 88,800 3,535 2,135 91,850 91,850 91,950 3,722 2,206 94,750 94,800 3,911 2,461 97,750 97,800 4,102 2,65 88,800						,		2,279								2,610
88,650 88,550 1,510 2,122 91,600 91,550 3,710 2,237 94,600 94,650 3,001 2,453 97,600 97,650 4,009 2,65 88,750 88,750 1,525 1,124 91,600 91,750 3,717 2,230 94,750 3,005 2,453 97,700 97,750 4,009 2,65 88,750 88,750 1,532 1,130 91,750 91,800 3,717 2,230 94,750 94,800 3,011 2,461 97,750 97,750 4,009 2,65 88,850 88,850 3,532 2,133 91,800 91,800 3,722 2,259 94,000 94,850 3,011 2,461 97,800 97,850 4,009 2,65 88,850 88,850 1,553 2,135 91,800 91,800 3,723 2,209 94,000 94,850 3,011 2,461 97,800 97,850 4,009 2,65 88,850 88,850 1,553 2,135 91,800 91,800 3,723 2,201 94,900 94,850 3,011 2,461 97,800 91,800 1,101 2,65 88,850 88,850 88,850 1,553 2,135 91,800 91,800 1,752 2,201 94,900 94,850 3,011 2,472 97,800 91,800 1,101 2,65 88,850 88																2,613
88,660 88,700 83,522 2,124 91,680 91,700 94,760 94,760 3,502 2,466 97,700 4,760 2,868 83,700 83,760 83,760 83,760 83,760 83,760 83,760 83,760 83,760 83,760 93,760 91,760 91,760 91,760 91,760 91,760 91,760 91,760 91,760 91,760 91,760 91,760 94,860 34,860 33,914 2,461 97,760 97,800 4,102 2,68 88,800 83,800 <	88,550	88,600	3,516	2,119	91,550	91,600	3,707		94,550	94,600	3,898	2,450	97,550	97,600	4,089	2,616
88,760 88,750 13,529 2,129 1,700 91,750 91,750 91,700 94,750 94,750 94,800 3,911 2,461 97,750 97,750 4,099 2,65 88,800 88,850 3,532 2,133 91,800 91,850 3,722 2,269 94,800 94,850 3,914 2,467 97,850 97,850 4,102 2,65 88,850 88,950 3,535 2,135 91,850 91,800 3,726 2,201 94,850 94,800 3,914 2,467 97,850 97,980 4,105 2,65 88,850 88,950 3,538 2,135 91,800 91,800 3,726 2,201 94,800 94,850 3,000 3,600	,	,			,					,						2,619
88,800 88,800 3,529 2,130 91,750 91,800 13,720 2,296 94,750 94,800 3,911 2,461 97,750 97,800 4,102 2,65 88,850 88,800 33,653 2,135 81,800 81,850 3,722 2,290 94,850 94,900 3,917 2,467 97,850 97,850 41,08 2,65 88,890 88,900 3,535 2,135 81,800 81,850 3,728 2,201 94,850 94,900 3,917 2,467 97,850 97,850 41,08 2,65 88,890 88,900 3,541 2,141 91,950 92,000 37,33 2,207 94,850 95,000 3,94 2,470 97,850 97,950 41,08 2,65 88,950 88,000 3,541 2,141 91,950 92,000 37,33 2,207 94,950 95,000 3,94 2,470 97,850 97,950 41,15 2,65 89,000 89,000 41,15 2,65 89,000								2,290								2,622 2,624
Bar												1 '				2,627
88,800 88,900 3,535 2,135 91,850 91,900 1,726 2,301 94,850 94,900 3,917 2,470 97,850 97,950 4,106 2,565 88,900 88,900 3,541 2,141 91,950 92,000 3,733 2,307 94,950 95,000 3,924 2,472 97,950 88,000 4,115 2,65 89,000 89,000 3,541 2,141 91,950 92,000 3,733 2,307 94,950 95,000 3,924 2,472 97,950 88,000 4,115 2,65 89,000 89,000 3,545 2,146 92,000 92,000 3,733 2,307 94,950 95,000 3,924 2,472 97,950 88,000 4,115 2,65 89,000 89,000 3,545 2,146 92,000 92,000 3,733 2,307 94,950 95,000 3,924 2,475 89,000 89,000 4,115 2,65 89,000 89,000 4,121 2,65 89,000 89,000 4,121 2,65 89,000 89,150 3,551 2,149 92,100 92,150 3,745 2,315 95,100 95,100 3,933 2,481 89,100 89,100 4,121 2,65 89,100 89,150 3,551 2,149 92,100 92,150 3,745 2,315 95,100 95,100 3,933 2,481 89,100 89,200 4,121 2,65 89,100 89,150 3,551 2,149 92,100 1,100		•		l '	•	•			•	-	1			•	1	2,630
88,950 8,950 3,538 2,138 91,900 91,950 3,729 2,200 94,950 95,000 3,220 2,470 97,900 97,900 97,900 4,112 2,65 89,000 3,541 2,141 91,950 92,000 92,000 95,000 3,935 2,2472 97,900 98,000 4,118 2,6 89,000 3,548 2,144 92,000 92,000 92,000 95,000 95,000 3,935 2,478 98,000 98,000 4,118 2,6 89,100 3,548 2,146 92,000 92,000 92,000 95,000 95,000 3,936 2,478 98,000 98,000 4,118 2,6 89,100 3,548 2,145 92,000 92,100 92,100 93,000 95,000 95,100 3,930 2,478 98,000 98,000 4,118 2,6 89,100 89,100 3,554 2,152 92,100 92,150 92,200 3,745 2,318 95,150 95,200 3,936 2,483 98,150 98,100 4,118 2,6 89,200 89,200 3,557 2,155 92,200 92,250 3,746 2,318 95,150 95,200 3,936 2,483 98,150 98,200 4,127 2,6 89,200 89,300 3,561 2,157 92,250 92,300 3,752 2,325 95,250 95,300 98,300 3,946 2,489 98,250 98,300 4,118 2,6 89,300 89,300 3,561 2,163 92,300 92,350 3,765 2,325 95,250 95,300 98,300 3,946 2,489 98,250 98,300 4,118 2,6 89,300 89,300 3,561 2,163 92,350 92,400 3,765 2,325 95,350 95,400 3,946 2,489 98,250 98,300 4,118 2,6 89,400 89,450 3,570 2,166 92,400 92,450 3,764 2,331 95,400 95,450 3,956 2,550 88,500 98,500 89																2,633
89,000 89,050 3,545 2,144 92,000 92,000 95,000 95,000 95,000 3,927 2,475 98,000 88,050 88,010 3,545 2,146 92,000 92,050 3,736 2,399 95,000 95,000 3,830 2,478 98,050 98,050 98,050 98,100 3,130 2,478 98,050 98,050 98,050 98,100 3,130 2,478 98,050 98,050 98,050 98,100 98,150 98,250 98,250 3,557 2,155 92,250 23,030 3,752 2,323 95,250 95,200 3,940 2,489 98,250 98,250 4,131 2,68 98,350 38,450 3,576 2,159 2,250 2,300 3,752 2,323 95,250 95,300 3,440 2,489 98,250 88,350 4,137 2,68 98,350 88,450 3,573 2,168 92,400 3,758 2,325 95,350 95,400 3,440 2,449 98,350 88,350 4,137 2,68 89,350 89,450 3,573 2,168 92,450 92,450 3,761 2,331 95,400 95,450 3,952 2,497 98,400 98,450 4,140 2,66 89,600 89,550 3,573 2,168 92,450 82,500 3,761 2,331 95,400 95,550 3,952 2,497 98,400 98,450 4,141 2,66 89,500 89,550 3,573 2,168 92,450 82,500 3,761 2,341 95,550 95,550 3,962 2,500 98,450 98,550 98,550 3,660 98,550	88,900	88,950	3,538	2,138	91,900	91,950	3,729	2,304	94,900	94,950	3,920	2,470		97,950	4,112	2,635
	88,950		3,541	2,141	91,950	-	3,733	2,307	94,950	•	3,924	2,472	97,950		4,115	2,638
98,160 89,160 13,548 2,146 92,050 92,100 3,739 2,312 95,050 95,100 3,930 2,476 98,050 84,100 4,121 2,66 89,150 89,150 3,554 2,152 92,150 92,200 3,745 2,315 95,100 95,150 3,936 2,481 98,100 98,150 4,122 2,66 89,200 89,250 3,554 2,152 92,150 92,200 3,745 2,315 95,100 95,250 3,940 2,486 98,200 88,200 4,127 2,66 89,200 89,250 3,554 2,157 92,250 92,300 3,752 2,325 95,300 3,554 2,481 98,250 88,300 4,131 2,66 89,300 89,350 3,564 2,167 92,350 92,300 3,752 2,325 95,350 3,940 2,482 98,300 89,350 3,564 2,160 92,300 82,350 3,752 2,325 95,350 3,940 2,495 98,300 4,131 2,66 89,300 89,350 3,564 2,160 92,400 32,450 3,763 2,329 95,350 95,400 3,942 2,489 98,250 98,300 4,140 2,66 89,500 38,500 3,573 2,168 92,400 3,763 2,334 95,450 95,400 3,942 2,484 98,500 88,450 4,143 2,66 89,500 89,500 3,576 2,171 92,500 92,550 3,764 2,334 95,450 95,500 3,955 2,500 98,450 4,147 2,66 89,500 89,500 3,576 2,171 92,500 92,550 3,764 2,334 95,450 95,500 3,955 2,500 98,650 4,150 2,66 89,500 89,500 3,576 2,171 92,500 92,550 3,768 2,337 95,500 95,500 95,500 3,595 2,500 98,550 4,150 2,66 89,500 89,500 3,586 2,174 92,500 92,550 3,774 2,343 95,600 95,500 3,985 2,500 98,550 98,600 4,153 2,66 89,500 89,500 3,586 2,174 92,500 92,650 3,774 2,343 95,600 95,500 3,985 2,500 98,650 98,650 4,150 2,66 89,500 89,500 3,586 2,174 92,500 92,500 3,780 2,344 95,550 95,600 3,985 2,500 98,650 98,650 4,150 2,66 89,700 3,586 2,174 92,500 92,500 3,780 2,344 95,550 95,600 3,985 2,500 98,600 98,650 4,153 2,66 89,700 4,153 2,66 89,700 89,750 3,586 89,750 3,5														,		
89,100 89,150 3,551 2,149 92,100 92,150 3,742 2,315 95,100 95,150 3,936 2,481 99,100 98,150 4,124 2,66 89,200 89,250 4,125 92,000 3,745 2,318 95,150 95,200 3,936 2,483 99,150 98,200 4,127 2,66 89,200 89,250 3,557 2,155 92,200 32,250 3,748 2,320 95,200 95,250 3,940 2,486 98,200 98,250 4,131 2,66 89,230 89,330 3,561 2,157 92,250 92,300 3,752 2,323 95,250 95,300 3,943 2,489 98,250 98,300 4,134 2,66 89,330 89,350 3,564 2,160 92,300 92,350 3,752 2,325 95,300 95,350 3,946 2,492 98,300 99,350 4,137 2,66 89,330 89,400 3,567 2,163 92,350 32,400 3,758 2,325 95,300 95,350 3,946 2,492 99,350 98,300 4,147 2,66 89,460 3,561 2,149 92,250 32,400 3,764 2,331 95,400 3,952 2,494 99,350 98,400 4,140 2,66 89,460 89,500 3,573 2,168 92,450 3,764 2,331 95,400 95,550 3,966 2,497 98,400 98,460 4,147 2,66 89,550 89,550 3,560 3,561 2,174 92,550 32,600 3,774 2,340 95,550 95,600 3,962 2,500 98,460 98,560 4,163 2,66 89,550 89,600 3,580 2,174 92,550 32,600 3,774 2,340 95,550 95,600 3,962 2,500 98,550 98,600 4,163 2,66 89,600 89,700 3,568 2,180 92,550 32,600 3,774 2,345 95,600 95,550 3,968 2,511 99,600 98,550 98,600 4,163 2,66 89,600 89,700 3,568 2,186 2,180 92,700 3,777 2,346 95,660 95,700 3,975 2,517 99,700 98,750 41,69 2,66 89,700 89,700 89,750 41,69 2,60 89,700 89,750 41,69 2,60 89,700 89,750 41,69 2,60 89,700 89,750 41,69 2,60 89,700 89,750 41,69 2,60 89,700 89,750 41,69 2,60 89,700 89,750 89,900 99,550 89,900 90,550 89,900 90,000 90,550 8,600 8,600 8,600 8,360	,	,				,		2,309	,	,						2,641
89,150 89,200 3,554 2,152 92,150 92,200 3,745 2,318 95,150 95,200 3,936 2,483 98,150 98,200 4,127 2,689,200 89,250 89,300 3,557 2,155 92,200 92,250 3,748 2,320 95,200 95,250 3,943 2,489 98,250 98,300 4,134 2,68 89,350 89,360 3,564 2,160 92,300 92,350 3,755 2,326 95,300 3,943 2,489 98,300 93,550 4,134 2,68 89,350 89,400 3,677 2,163 92,350 92,400 3,758 2,326 95,300 95,530 3,949 2,494 98,300 98,350 4,134 2,68 89,350 89,450 3,573 2,168 92,450 92,500 3,764 2,334 95,450 95,550 95,500 3,949 2,494 99,300 98,350 4,147 2,68 49,550 89,550 3,573 2,168 92,450 92,550 3,764 2,334 95,450 95,550 3,950 2,500 94,450 94,645 94								2,312								2,646
89,250 89,350 3,661 2,167 92,260 92,300 3,752 2,323 95,250 95,300 3,949 2,489 98,250 98,300 4,134 2,68																2,649
89,250 89,350 3,661 2,167 92,260 92,300 3,752 2,323 95,250 95,300 3,949 2,489 98,250 98,300 4,134 2,68	89.200	89.250	3.557	2.155	92.200	92.250	3.748	2.320	95.200	95.250	3.940	2.486	98.200	98.250	4.131	2,652
89,450 89,450 3,567 2,168 92,450 92,450 3,761 2,331 95,450 95,450 3,952 2,497 98,450 98,450 89,450 4,140 2,66 89,500 89,550 3,570 2,166 92,450 92,450 92,550 3,764 2,334 95,450 95,550 3,956 2,505 98,450 98,450 4,147 2,66 89,500 89,550 3,576 2,171 92,550 92,550 3,764 2,334 95,450 95,550 3,959 2,503 98,500 89,550 4,150 2,66 89,550 3,950 3,950 2,504 3,950 2,550 3,95		,						2,323	,							2,655
89,400 89,450 3,570 2,166 92,400 92,450 3,761 2,331 95,400 95,450 3,952 2,497 98,400 98,450 4,143 2,66 89,500 39,500 3,576 2,171 92,500 92,550 3,764 2,334 95,500 95,500 3,560 2,503 98,500 98,550 98,500 4,150 2,66 89,500 89,550 3,560 3,560 2,500 98,550 98,500 4,150 2,66 89,500 89,550 3,580 2,500 89,550 95,500 95,550 95,500 3,560 2,500 98,550 98,500 4,150 2,66 89,600 3,583 2,177 92,600 92,650 92,700 3,777 2,345 95,600 95,650 3,962 2,506 98,600 98,650 4,155 2,66 89,700 3,586 2,180 92,650 92,700 3,777 2,345 95,600 95,550 3,970 3,968 2,511 98,650 98,600 4,155 2,66 89,700 3,586 2,180 92,750 3,770 2,345 95,700 3,968 2,511 98,650 98,750 4,165 2,66 89,700 39,750 3,970 2,514 98,700 4,165 2,64 89,800 89,800 3,975 2,185 92,750 92,800 3,787 2,354 2,351 95,750 93,800 3,975 2,517 98,750 98,800 4,166 2,68 89,800 39,950 3,000									,							2,657
88,450 89,500 3,573 2,168 92,450 92,500 3,764 2,334 95,500 95,500 3,956 2,500 98,450 98,500 3,676 2,171 92,550 3,768 2,337 95,500 95,550 3,960 2,500 98,500 4,165 2,600 89,600 3,680 2,174 92,550 92,600 3,771 2,340 95,550 95,600 3,962 2,506 98,550 98,600 4,152 2,600 89,600 3,680 2,185 2,2700 3,771 2,345 95,650 95,700 3,965 2,511 98,650 98,750 4,165 2,6 89,700 3,589 2,182 92,750 3,780 2,348 95,700 95,750 3,971 2,514 98,700 98,750 4,165 2,6 89,800 3,595 2,185 92,750 3,780 2,348 95,700 95,800 3,875 2,514 98,700 98,750 4,166 2,6	89,350	89,400	3,567	2,163	92,350	92,400			95,350	95,400	3,949	2,494	98,350	98,400	4,140	2,660
89,500 89,600 3,560 2,171 92,500 92,550 3,768 2,337 95,500 95,550 3,962 2,503 98,500 98,550 4,150 2,668 89,500 88,650 3,583 2,177 92,600 92,650 3,771 2,345 95,650 95,600 3,965 2,508 98,600 98,650 4,156 2,66 89,600 89,650 3,583 2,177 92,600 92,750 3,771 2,345 95,650 95,600 3,965 2,511 98,600 98,650 4,156 2,66 89,700 3,586 2,180 92,700 3,771 2,345 95,650 95,700 3,968 2,511 98,700 98,750 4,156 2,66 89,700 3,580 2,185 92,700 92,750 3,780 2,348 95,700 97,750 3,971 2,514 98,750 98,800 4,156 2,66 89,750 89,800 3,592 2,185 92,750 92,800 3,784 2,351 95,750 95,800 3,975 2,517 98,750 98,800 4,166 2,66 89,800 89,850 3,592 2,185 92,750 92,800 3,784 2,351 95,750 95,800 3,975 2,517 98,750 98,800 4,166 2,66 89,800 89,850 3,592 2,185 92,900 92,950 3,790 2,366 95,850 95,800 3,978 2,519 98,800 98,850 4,166 2,66 89,800 89,950 3,692 2,193 92,900 92,950 3,790 2,366 95,850 95,900 3,981 2,522 98,850 98,900 4,178 2,68 89,950 90,000 3,605 2,196 92,900 3,796 2,362 95,950 96,000 3,987 2,528 98,950 99,000 4,178 2,68 89,950 90,000 3,605 2,196 92,950 3,000 3,796 2,362 95,950 96,000 5,987 2,528 98,950 99,000 4,178 2,68 89,950 90,000 3,605 2,196 92,950 3,300 93,050 3,796 2,362 95,950 96,000 5,987 2,528 98,950 99,000 4,178 2,68 90,050 90,050 3,602 2,193 92,950 93,000 3,796 2,362 95,950 96,000 5,987 2,528 98,950 99,000 4,178 2,68 90,050 90,050 90,050 3,602 2,193 92,950 93,100 3,809 2,373 96,150 96,000 90,050 3,603 2,196 92,196 93,100 93,150 3,809 2,373 96,150 96,000 90,050 3,603 2,204 93,150 93,200 3,809 2,373 96,150 96,000 90,050 3,603 2,21 2,210 93,200 93,250 3,809 2,373 96,150 96,000 90,050 3,603 2,21 2,210 93,200 93,250 3,809 2,373 96,150 96,000 90,050 3,603 2,21 2,210 93,200 93,250 3,812 2,378 96,150 96,200 4,000 2,547 99,250 99,950 4,191 2,77 90,350 90,400 3,618 2,201 93,300 93,550 3,809 3,300 93,550 3,809 93,550 4,000 2,547 99,350 99,300 93,550 4,000 2,555 99,350 99,350 4,000 2,555 99,350 99,350 4,000 2,555 99,350 99,350 4,000 3,828 2,338 96,450 96,500 4,000 2,555 99,350 99,950 4,201 2,77 90,550 90,500 3,662 2,249 93,550 93,600 38,851 2,3	•								,		1 '					2,663
89,500 89,650 3,580 2,174 92,550 92,600 3,771 2,340 95,550 95,600 3,962 2,506 98,650 98,650 4,153 2,675 89,600 89,650 3,568 2,180 92,650 92,650 3,774 2,345 95,650 95,700 3,966 2,511 98,650 98,650 4,156 2,675 89,700 89,750 3,586 2,182 92,700 92,750 3,778 2,345 95,650 95,700 3,966 2,514 98,700 98,750 4,165 2,675 89,700 89,750 3,580 2,182 92,700 92,750 3,780 2,344 95,700 95,750 3,971 2,514 98,700 98,750 4,163 2,68 89,800 3,595 2,185 92,750 92,800 3,780 2,354 95,550 95,800 3,975 2,517 98,750 98,800 4,166 2,68 89,800 3,596 2,185 92,800 92,850 3,780 2,354 95,800 95,850 3,978 2,519 98,800 98,850 4,166 2,68 89,900 3,590 2,191 92,850 92,950 3,790 2,356 95,850 95,900 3,981 2,522 98,850 98,900 4,172 2,68 89,950 3,600 2,193 92,950 3,790 2,365 95,950 3,984 2,525 98,950 98,950 4,175 2,68 99,900 90,050 3,605 2,196 92,950 93,000 3,790 2,365 95,950 3,981 2,525 98,950 99,950 99,000 90,000 3,605 2,196 92,950 93,000 3,790 2,365 95,950 3,981 2,525 98,950 99,900 99,900 99,000 90,000 3,605 2,196 92,950 93,000 3,790 2,365 95,950 3,991 2,533 99,000 99,000 99,000 90,000 3,615 2,204 93,100 93,150 3,806 2,370 96,100 96,150 3,997 2,554 99,200 99,150 4,185 2,66 90,500 90,250 3,621 2,210 93,200 93,250 3,812 2,376 96,000 96,500 4,000 2,541 99,200 99,250 4,184 2,77 90,350 90,300 3,624 2,213 93,250 93,300 3,815 2,378 96,550 96,500 4,000 2,544 99,250 99,350 4,185 2,789 90,400 90,350 3,641 2,278 93,350 93,350 3,819 2,381 96,300 96,550 4,000 2,544 99,250 99,350 4,185 2,789 90,400 90,550 3,641 2,218 93,350 93,350 3,815 2,378 96,550 96,500 4,006 2,544 99,250 99,350 4,185 2,7																2,666
89,600 89,650 3,583 2,177 92,600 92,650 3,774 2,343 95,650 3,965 2,508 98,600 98,650 98,700 3,586 2,180 92,650 92,700 3,777 2,345 95,650 95,700 3,968 2,511 98,650 98,700 4,159 2,668 89,700 3,780 2,348 95,750 95,750 3,971 2,514 98,700 98,750 98,750 98,800 4,163 2,68 89,750 89,800 3,592 2,185 92,750 92,800 3,781 2,351 95,750 95,800 3,975 2,517 98,750 98,800 4,163 2,68 89,850 89,850 3,592 2,188 92,800 92,800 3,790 2,356 95,850 95,850 3,978 2,517 98,800 98,850 4,169 2,68 89,950 3,930 2,356 95,850 95,850 3,981 2,525 98,800 98,850 4,172 2,68 89,950 99,000 3,931																2,671
88,650 89,700 3,586 2,180 92,650 92,700 3,777 2,345 95,650 95,700 3,988 2,511 98,650 98,750 4,163 2,68 89,700 89,800 3,589 2,185 92,750 92,800 3,780 2,348 95,700 95,750 98,800 4,163 2,68 89,800 3,589 2,185 92,750 92,800 3,780 2,351 95,700 95,850 3,975 2,517 98,750 98,800 4,166 2,68 89,800 3,599 2,191 92,800 92,850 3,793 2,356 95,850 3,981 2,525 98,800 89,850 4,169 2,68 89,900 3,981 2,525 98,900 98,950 4,172 2,68 89,900 3,602 2,193 92,900 3,793 2,365 95,900 3,984 2,528 98,900 98,950 4,172 2,68 89,950 90,000 90,000 3,984 2,528 98,900			3 583	l							3 965				4 156	2,674
89,750 89,800 3,569 2,182 92,700 92,750 3,780 2,348 95,700 95,800 3,971 2,514 98,700 98,750 4,163 2,68 89,800 89,850 3,592 2,185 92,750 92,800 3,784 2,351 95,750 95,800 3,975 2,517 98,800 98,850 4,163 2,68 89,850 89,950 3,599 2,191 92,850 92,900 3,790 2,356 95,850 95,800 3,981 2,522 98,850 98,900 4,172 2,68 89,950 3,602 2,193 92,900 92,950 3,793 2,359 95,950 3,984 2,525 98,900 98,950 4,175 2,68 89,950 3,602 2,196 92,950 93,000 3,796 2,362 95,950 95,950 3,984 2,525 98,950 99,000 4,175 2,68 89,950 90,000 3,605 2,196 92,950 3,793 2,359 95,950 96,000 3,987 2,528 98,950 99,000 4,175 2,68 90,000 90,050 3,605 2,196 92,950 3,793 2,359 95,950 96,000 90,050 3,605 2,196 92,950 33,050 3,799 2,365 96,000 90,050 3,612 2,202 93,050 33,100 3,831 2,369 96,000 96,050 3,991 2,530 99,000 99,050 4,182 2,68 90,100 90,150 3,615 2,204 93,150 93,150 3,806 2,370 96,150 96,150 3,994 2,533 99,050 99,150 4,182 2,68 90,250 90,250 3,618 2,207 93,150 93,200 3,803 2,373 96,150 96,200 4,000 2,539 99,150 99,200 4,191 2,77 90,200 90,250 3,621 2,210 93,250 93,300 3,815 2,376 96,200 96,250 90,300 3,627 2,215 93,300 93,350 3,815 2,376 96,200 96,550 4,001 2,547 99,200 99,350 4,194 2,77 90,300 90,450 3,631 2,218 93,350 93,350 3,819 2,381 96,350 96,400 96,550 4,010 2,547 99,300 99,350 4,201 2,77 90,350 90,450 3,643 2,221 93,450 93,550 3,825 2,384 96,350 96,400 96,550 4,010 2,547 99,300 99,350 4,201 2,77 90,350 90,450 3,643 2,221 93,450 93,550 3,825 2,384 96,350 96,500 4,010 2,547 99,350 99,550 99																2,677
89,800 89,850 3,596 2,188 92,800 92,850 3,787 2,354 95,800 95,850 3,978 2,519 98,800 98,850 4,169 2,66 89,850 89,900 3,599 2,191 92,855 92,900 3,793 2,356 95,500 95,900 3,981 2,522 98,850 98,900 4,172 2,66 89,950 90,000 3,605 2,196 92,950 93,000 3,796 2,362 95,950 96,000 3,981 2,525 98,900 99,950 4,175 2,66 89,950 90,000 90,050 3,605 2,196 92,950 93,000 3,796 2,362 95,950 96,000 3,987 2,528 98,950 99,000 4,178 2,66 90,000 90,050 3,605 2,202 93,100 93,150 3,803 2,367 96,050 96,100 3,994 2,533 99,050 99,100 4,182 2,66 90,100 90,150 3,615 2,204 93,100 93,150 3,806 2,370 96,150 96,100 96,150 3,997 2,536 99,100 99,150 4,188 2,77 90,150 90,200 3,618 2,207 93,150 93,200 33,809 2,373 96,150 96,200 4,000 2,539 99,150 99,200 4,191 2,70 90,200 90,250 3,621 2,210 93,200 93,350 3,815 2,378 96,250 96,300 4,003 2,541 99,200 99,250 4,191 2,70 90,350 90,400 3,631 2,218 93,300 93,350 3,815 2,378 96,250 96,300 4,003 2,541 99,200 99,250 4,194 2,77 90,350 90,400 3,631 2,218 93,350 93,400 3,822 2,384 96,350 96,400 4,013 2,550 99,350 99,350 4,201 2,77 90,450 90,500 3,637 2,224 93,400 93,550 3,812 2,376 96,250 90,550 4,003 2,541 99,200 99,250 4,194 2,77 90,450 90,500 3,631 2,218 93,350 93,400 3,822 2,384 96,350 96,400 4,013 2,550 99,350 99,400 4,204 2,77 90,450 90,550 3,631 2,218 93,350 93,400 3,822 2,384 96,350 96,400 4,013 2,550 99,350 99,400 99,450 4,201 2,77 90,450 90,550 3,640 2,227 93,550 93,550 33,811 2,392 96,550 96,500 4,010 2,547 99,350 99,550 4,211 2,77 90,550 90,600 3,643 2,229 93,550 93,550 3,838 2,389 96,450 96,550 96,600 4,022 2,558 99,500 99,550 4,210 2,77 90,550 90,600 3,650 3,643 2,229 93,550 93,550 3,838 2,389 96,550 96,600 4,032 2,564 99,600 99,550 4,210 2,77 90,550 90,600 3,650 3,643 2,229 93,550 93,550 3,838 2,389 96,550 96,600 4,022 2,558 99,500 99,550 4,210 2,77 90,550 90,600 3,650 3,643 2,229 93,550 93,550 3,838 2,389 96,550 96,600 4,032 2,566 99,650 99,550 4,210 2,77 90,550 90,600 3,665 2,240 93,750 93,800 3,850 3,861 2,401 96,650 96,600 4,038 2,577 99,850 99,900 4,223 2,73 90,550 90,600 90,650 3,666 2,240 93						92,750		2,348	95,700	95,750		2,514	98,700		4,163	2,680
88,860 89,900 3,599 2,191 92,850 92,900 3,790 2,356 95,500 95,950 3,981 2,522 98,850 98,900 4,172 2,68 89,900 99,500 3,602 2,196 92,950 93,000 3,793 2,359 95,950 95,950 3,981 2,522 98,950 98,950 4,175 2,68 90,000 92,900 93,000 3,790 2,365 96,000 3,981 2,528 98,950 99,000 4,175 2,68 90,000 93,000 93,000 33,000 3,799 2,365 96,000 3,991 2,530 99,000 99,050 4,182 2,68 90,100 30,100 33,050 3,799 2,365 96,000 3,991 2,533 99,000 99,050 4,182 2,68 90,100 30,150 3,620 33,050 3,793 2,365 96,000 3,991 2,5	89,750	89,800	3,592	2,185	92,750	92,800	3,784	2,351	95,750	95,800	3,975	2,517	98,750	98,800	4,166	2,682
89,900 89,950 3,602 2,196 92,950 92,950 3,793 2,352 95,950 95,950 3,884 2,525 98,950 98,950 4,175 2,68 90,000 90,000 90,000 90,000 90,000 90,000 99,000 99,000 90,000 90,050 3,608 2,199 93,000 93,050 3,793 2,365 96,000 96,050 3,991 2,533 99,000 99,050 90,100 90,150 3,615 2,204 93,100 93,150 3,803 2,377 96,150 3,997 2,530 99,050 99,150 4,182 2,66 90,100 90,150 3,618 2,207 93,150 93,150 3,803 2,373 96,150 3,997 2,536 99,100 99,150 4,188 2,77 90,250 3,621 2,210 93,200 3,812 2,378 96,200 96,250 4,000 2,541 99,200 99,250 4,191 2,77		•				,			· ·	•						2,685
89,950 90,000 3,605 2,196 92,950 93,000 3,796 2,362 95,950 96,000 3,987 2,528 98,950 99,000 4,178 2,685 90,000 90,050 3,608 2,199 93,000 93,050 3,799 2,365 96,050 96,050 3,991 2,530 99,000 99,050 99,100 4,182 2,689 90,100 90,150 3,612 2,204 93,100 93,150 3,806 2,370 96,100 96,150 3,997 2,536 99,100 99,150 4,188 2,70 90,150 90,150 3,618 2,204 93,150 3,806 2,370 96,100 96,150 3,997 2,536 99,100 99,150 4,188 2,70 90,200 3,621 2,210 93,250 3,812 2,376 96,200 96,250 4,003 2,541 99,250 4,198 2,77 90,300 90,350 3,627 2,215 93,300 3,815																2,688
90,000 90,550 3,608 2,199 93,000 93,050 3,799 2,365 96,000 96,050 3,991 2,530 99,000 99,050 99,050 99,050 99,050 99,050 99,050 99,050 99,050 99,050 4,182 2,636 96,050 96,100 3,994 2,533 99,050 99,150 4,185 2,66 2,670 90,150 3,615 2,204 93,150 38,06 2,370 96,150 96,100 3,997 2,536 99,100 99,150 4,185 2,67 90,150 3,618 2,207 93,150 38,00 2,373 96,150 96,200 4,000 2,538 99,100 99,150 4,185 2,77 90,200 90,250 3,621 2,210 93,200 3,812 2,376 96,200 96,250 4,003 2,541 99,200 99,250 4,194 2,77 90,250 90,300 3,624 2,213 93,350 3,819 2,381 96,250																2,693
90,000 90,050 3,608 2,199 93,000 93,050 3,799 2,365 96,000 96,050 3,991 2,530 99,000 99,050 99,100 4,185 2,66 90,050 90,100 3,612 2,202 93,150 3,803 2,387 96,050 96,100 3,994 2,533 99,050 99,100 4,185 2,66 90,150 3,615 2,204 93,100 93,150 3,806 2,370 96,150 96,200 4,000 2,539 99,150 4,182 2,68 90,200 30,200 36,21 2,				. ,	, , , , , , , ,				,	•			,	-		. ,
90,050 90,100 3,612 2,202 93,050 93,100 3,803 2,367 96,050 96,100 3,994 2,533 99,050 99,100 4,185 2,68 90,150 90,200 3,618 2,207 93,150 93,200 3,806 2,370 96,150 96,250 4,000 2,533 99,150 99,150 4,188 2,70 90,200 90,250 3,621 2,210 93,200 93,250 3,812 2,376 96,250 4,003 2,541 99,200 99,250 4,194 2,70 90,250 90,350 3,624 2,215 93,300 93,350 3,815 2,378 96,250 4,003 2,541 99,200 99,350 4,194 2,70 90,350 90,350 3,627 2,215 93,300 93,350 3,819 2,381 96,350 4,010 2,547 99,300 99,350 4,201 2,77 90,400 90,450 3,634 2,21 93,450 3,825 <th>90,000</th> <th>,</th> <th>3,608</th> <th>2,199</th> <th>93,000</th> <th>· · , · · ·</th> <th>3,799</th> <th>2,365</th> <th>96,000</th> <th></th> <th>3,991</th> <th>2,530</th> <th>99,000</th> <th></th> <th>4,182</th> <th>2,696</th>	90,000	,	3,608	2,199	93,000	· · , · · ·	3,799	2,365	96,000		3,991	2,530	99,000		4,182	2,696
90,150 90,200 3,618 2,207 93,150 93,200 3,809 2,373 96,150 96,200 4,000 2,539 99,150 99,200 4,191 2,70 90,200 90,250 3,621 2,210 93,200 93,250 3,812 2,376 96,200 96,250 4,003 2,541 99,200 99,250 4,194 2,70 90,250 90,300 3,624 2,213 93,250 93,300 3,815 2,378 96,300 4,006 2,544 99,250 99,300 4,198 2,7* 90,300 90,350 3,627 2,218 93,350 93,400 3,821 2,381 96,350 4,010 2,547 99,300 99,350 4,201 2,7* 90,450 3,634 2,221 93,400 93,450 3,825 2,387 96,450 4,016 2,552 99,400 99,450 4,210 2,7* 90,500 90,550 3,640 2,227 93,500 38,31 2,392 <th>90,050</th> <th>90,100</th> <th>3,612</th> <th>2,202</th> <th>93,050</th> <th>93,100</th> <th>3,803</th> <th>2,367</th> <th>96,050</th> <th>96,100</th> <th>3,994</th> <th>2,533</th> <th>99,050</th> <th>99,100</th> <th>4,185</th> <th>2,699</th>	90,050	90,100	3,612	2,202	93,050	93,100	3,803	2,367	96,050	96,100	3,994	2,533	99,050	99,100	4,185	2,699
90,200 90,250 3,621 2,210 93,200 93,250 3,812 2,376 96,200 96,250 4,003 2,541 99,200 99,250 4,194 2,77 90,300 90,350 3,627 2,215 93,300 93,350 3,819 2,381 96,300 96,350 4,010 2,547 99,300 99,350 4,201 2,77 90,350 90,400 3,631 2,218 93,350 93,400 3,822 2,384 96,350 96,400 4,013 2,550 99,350 99,400 4,204 2,77 90,400 90,450 3,634 2,221 93,450 3,825 2,387 96,400 96,450 4,016 2,552 99,400 99,450 4,207 2,77 90,450 90,500 3,637 2,224 93,450 93,550 3,828 2,389 96,450 96,500 4,016 2,555 99,450 99,550 4,213 2,77 90,500 90,550 3,641 2,222<													,			2,702
90,250 90,300 3,624 2,213 93,250 93,300 3,815 2,378 96,250 96,300 4,006 2,544 99,250 99,300 4,198 2,77 90,300 90,350 3,627 2,215 93,300 93,350 3,819 2,381 96,300 96,350 4,010 2,547 99,300 99,350 4,201 2,77 90,400 90,450 3,634 2,221 93,400 93,450 3,825 2,387 96,400 96,450 4,016 2,552 99,400 99,450 4,207 2,77 90,450 90,500 3,637 2,224 93,450 93,550 3,828 2,389 96,450 96,500 4,016 2,555 99,400 99,450 4,207 2,77 90,500 90,550 3,640 2,227 93,550 93,550 3,831 2,392 96,500 4,016 2,555 99,500 4,213 2,77 90,550 90,600 3,650 2,229 93,550<				l											1	2,704
90,300 90,350 3,627 2,215 93,300 93,350 3,819 2,381 96,350 96,350 4,010 2,547 99,300 99,350 99,400 4,201 2,77 90,400 90,450 3,634 2,221 93,400 93,450 3,825 2,387 96,400 96,450 4,016 2,552 99,400 99,450 99,500 4,207 2,77 90,450 90,500 3,637 2,224 93,450 93,550 3,828 2,389 96,450 96,500 4,019 2,555 99,450 99,500 4,210 2,77 90,500 90,550 3,640 2,227 93,500 93,550 3,831 2,392 96,500 96,500 4,019 2,555 99,450 99,550 4,213 2,77 90,550 90,600 3,643 2,229 93,550 93,600 3,834 2,395 96,550 96,600 4,022 2,558 99,550 4,213 2,77 90,600 90,650									,		1 '					2,707
90,350 90,400 3,631 2,218 93,350 93,400 3,822 2,384 96,350 96,400 4,013 2,550 99,350 99,400 4,204 2,77 90,400 90,450 3,634 2,221 93,400 93,450 3,825 2,387 96,400 96,450 4,016 2,552 99,400 99,450 4,207 2,77 90,500 90,550 3,640 2,227 93,500 93,550 3,831 2,392 96,500 4,019 2,555 99,500 99,550 4,210 2,77 90,550 90,600 3,643 2,229 93,550 3,831 2,392 96,500 4,022 2,558 99,500 99,550 4,213 2,72 90,600 30,643 2,229 93,550 3,834 2,395 96,550 96,600 4,026 2,561 99,550 99,550 4,213 2,72 90,650 90,650 3,647 2,232 93,600 93,650 3,834 2,398 </th <th></th> <th></th> <th></th> <th></th> <th></th> <th>,</th> <th></th> <th></th> <th></th> <th></th> <th></th> <th></th> <th></th> <th></th> <th></th> <th>2,710 2,713</th>						,										2,710 2,713
90,400 90,450 3,634 2,221 93,400 93,450 3,825 2,387 96,400 96,450 4,016 2,552 99,400 99,450 4,207 2,77 90,450 90,500 3,637 2,224 93,450 93,500 3,828 2,389 96,450 96,500 4,019 2,555 99,450 99,500 4,210 2,77 90,500 90,550 3,640 2,227 93,500 93,550 3,831 2,392 96,500 96,550 4,022 2,558 99,500 99,550 4,213 2,77 90,600 90,650 3,643 2,229 93,550 3,834 2,395 96,550 96,600 4,026 2,561 99,550 99,550 4,213 2,77 90,600 90,650 3,647 2,232 93,650 93,650 3,834 2,398 96,600 96,650 4,029 2,564 99,600 99,650 4,220 2,77 90,700 90,750 3,653 2,238<																2,715
90,450 90,500 3,637 2,224 93,450 93,500 3,828 2,389 96,450 96,500 4,019 2,555 99,450 99,500 4,210 2,72 90,500 90,550 3,640 2,227 93,500 93,550 3,831 2,392 96,500 96,550 4,022 2,558 99,500 99,550 4,213 2,72 90,600 90,650 3,643 2,229 93,550 93,600 3,834 2,398 96,550 96,600 4,026 2,561 99,550 99,600 4,217 2,72 90,600 90,650 3,647 2,232 93,600 93,650 3,838 2,398 96,600 96,650 4,029 2,564 99,600 99,650 4,220 2,77 90,650 90,700 3,650 2,235 93,650 93,700 3,841 2,401 96,650 96,700 4,032 2,566 99,650 99,700 4,223 2,77 90,750 90,800 3,656			3 634	l							1					2,718
90,500 90,550 3,640 2,227 93,500 93,550 3,831 2,392 96,500 96,550 4,022 2,558 99,500 99,550 4,213 2,72 90,550 90,600 3,643 2,229 93,550 93,600 3,834 2,395 96,550 96,650 4,026 2,561 99,550 99,600 4,217 2,72 90,600 90,650 3,647 2,232 93,600 93,650 3,838 2,398 96,600 96,650 4,029 2,564 99,600 99,650 4,220 2,77 90,650 90,700 3,650 2,235 93,650 93,700 3,841 2,401 96,650 96,700 4,032 2,566 99,650 99,700 4,223 2,77 90,700 90,750 3,653 2,238 93,700 93,750 3,844 2,403 96,700 96,750 4,035 2,569 99,700 99,750 4,226 2,77 90,800 3,659 2,243<				2,224			3,828	2,389			4,019					2,710
90,600 90,650 3,647 2,232 93,600 93,650 3,838 2,398 96,600 96,650 4,029 2,564 99,600 99,650 4,220 2,72 90,700 90,750 3,653 2,238 93,700 93,750 3,844 2,403 96,700 96,750 4,035 2,569 99,700 99,750 4,220 2,73 90,750 90,800 3,656 2,240 93,750 93,800 3,847 2,406 96,750 96,800 4,038 2,572 99,750 99,800 4,229 2,73 90,800 90,850 3,659 2,243 93,800 33,850 3,850 2,409 96,800 96,850 4,042 2,575 99,800 99,850 4,233 2,74 90,850 90,900 3,662 2,246 93,850 93,900 3,854 2,412 96,850 96,900 4,042 2,575 99,850 99,850 4,233 2,74 90,900 90,950 3,666	90,500	90,550	3,640	2,227	93,500	93,550	3,831	2,392	96,500	96,550	4,022	2,558	99,500	99,550	4,213	2,724
90,650 90,700 3,650 2,235 93,650 93,700 3,841 2,401 96,650 96,700 4,032 2,566 99,650 99,700 4,223 2,73 90,700 90,750 3,653 2,238 93,700 93,750 3,844 2,403 96,700 96,750 4,035 2,569 99,700 99,750 4,226 2,73 90,800 90,850 3,659 2,243 93,800 93,850 3,850 2,409 96,800 96,850 4,042 2,575 99,800 99,850 4,233 2,74 90,850 90,900 3,662 2,246 93,850 93,900 3,854 2,412 96,850 96,900 4,042 2,575 99,800 99,850 4,233 2,74 90,850 90,900 3,662 2,246 93,850 93,900 3,854 2,412 96,850 96,900 4,045 2,577 99,850 99,900 4,233 2,74 90,900 90,950 3,666	90,550	90,600	3,643	l	93,550	93,600	3,834		96,550	96,600	4,026	2,561	99,550	99,600	4,217	2,727
90,700 90,750 3,653 2,238 93,700 93,750 3,844 2,403 96,700 96,750 4,035 2,569 99,700 99,750 99,800 4,226 2,73 90,800 90,850 3,659 2,243 93,800 93,850 3,850 2,409 96,800 96,850 4,042 2,575 99,800 99,850 4,233 2,74 90,850 90,900 3,662 2,246 93,850 93,900 3,854 2,412 96,850 96,900 4,042 2,575 99,800 99,850 4,233 2,74 90,900 90,950 3,666 2,249 93,900 3,857 2,414 96,900 96,950 4,048 2,580 99,900 99,950 4,233 2,74 90,900 90,950 3,666 2,249 93,900 3,857 2,414 96,900 96,950 4,048 2,580 99,900 99,950 4,239 2,74					,				,							2,729
90,750 90,800 3,656 2,240 93,750 93,800 3,847 2,406 96,750 96,800 4,038 2,572 99,750 99,800 4,229 2,73 90,800 90,850 3,659 2,243 93,800 93,850 3,850 2,409 96,800 96,850 4,042 2,575 99,800 99,850 4,233 2,74 90,850 90,900 3,662 2,246 93,850 93,900 3,854 2,412 96,850 96,900 4,045 2,577 99,850 99,900 4,238 2,74 90,900 90,950 3,666 2,249 93,900 93,950 3,857 2,414 96,900 96,950 4,048 2,580 99,900 99,950 4,239 2,74																2,732
90,800 90,850 3,659 2,243 93,800 93,850 3,850 2,409 96,800 96,850 4,042 2,575 99,800 99,850 4,233 2,74 90,850 90,900 3,662 2,246 93,850 93,900 3,854 2,412 96,850 96,900 4,045 2,577 99,850 99,900 4,233 2,74 90,900 90,950 3,666 2,249 93,900 93,950 3,857 2,414 96,900 96,950 4,048 2,580 99,900 99,950 4,239 2,74																2,735 2,738
90,850 90,900 3,662 2,246 93,850 93,900 3,854 2,412 96,850 96,900 4,045 2,577 99,850 99,900 4,236 2,74 90,900 90,950 3,666 2,249 93,900 93,950 3,857 2,414 96,900 96,950 4,048 2,580 99,900 99,950 4,239 2,74				l			1									
90,900 90,950 3,666 2,249 93,900 93,950 3,857 2,414 96,900 96,950 4,048 2,580 99,900 99,950 4,239 2,74																2,740
	90,900	90,950		2,249	93,900		3,857	2,414				2,580	99,900	99,950	4,239	2,746
90,950 91,000 3 ,669 2 ,251 93,950 94,000 3 ,860 2 ,417 96,950 97,000 4 ,051 2 ,583 99,950 100,000 4 ,242 2 ,74			3,669	2,251	93,950		3,860		96,950		4,051	2,583	99,950		4,242	2,749

New Jersey Tax Rate Schedules 2008

FILING STATUS: Single Table A

Married/CU partner, filing separate return

		STEP 1	STEP 2	STEP 3
If Taxable Incom	ne (Line 37) is:	Enter Line 37	Multiply Line 37 by:	Subtract Your Tax
Over	But not over			
\$ 0	\$ 20,000		× .014 =	\$ 0 =
\$ 20,000	\$ 35,000		× .0175 =	- \$ 70.00 =
\$ 35,000	\$ 40,000		× .035 =	- \$ 682.50 =
\$ 40,000	\$ 75,000		× .05525 =	- \$ 1,492.50 =
\$ 75,000	\$500,000		× .0637 =	- \$ 2,126.25 =
\$500,000	and over		× .0897 =	- \$15,126.25 =

FILING STATUS: Married/CU couple, filing joint return Table B

Head of household

Qualifying widow(er)/surviving CU partner

		STEP 1	STEP 2		STEP 3		
If Taxable Incom	ne (Line 37) is:	Enter Line 37	Multiply Line 37 by:	:	Subtract		
Over	But not over						
\$ 0	\$ 20,000		× .014 =	=	- \$ 0 =		
\$ 20,000	\$ 50,000		× .0175 =	=			
\$ 50,000	\$ 70,000		× .0245 =	=	\$ 420.00 =		
\$ 70,000	\$ 80,000		× .035 =	=	- \$ 1,154.50 =		
\$ 80,000	\$150,000		× .05525 =	=	- \$ 2,775.00 =		
\$150,000	\$500,000		× .0637 =	=	- \$ 4,042.50 =		
\$500,000	and over		× .0897 =	=	- \$17,042.50 =		

When You Need Information...

by phone...

Call our Automated Tax Information System 1-800-323-4400 — (within NJ, NY, PA, DE, and MD) or 609-826-4400. Touch-tone phones only.

- Listen to recorded tax information on many topics.
- Order forms and publications through our message system.
- Get information on 2008 refunds from ARIS, our Automated Refund Inquiry System, 7 days a week (hours may vary).

Call our Automated Homestead Rebate Inquiry System 1-877-658-2972 — (within NJ, NY, PA, DE, and MD) or 609-826-4288. Touch-tone phones only. Get information on 2008 homestead rebates 7 days a week. Available seasonally August through April.

Contact our Customer Service Center

609-292-6400 — Speak directly to a Division of Taxation representative for tax information and assistance, 8:30 a.m. to 4:30 p.m., Monday through Friday (except holidays).

Text Telephone Service (TTY/TDD) for Hard-of-Hearing Users 1-800-286-6613 — (toll-free within NJ, NY, PA, DE, and MD) **or 609-984-7300.** These numbers are accessible *only* from TTY devices.

- Submit a text message on any tax matter.
- Receive a reply through NJ Relay Services (711).

online...

Visit the New Jersey Division of Taxation Home Page

Many State tax forms and publications are available on our Web site. Access the Division's home page at:

www.state.nj.us/treasury/taxation/

You may also reach us by e-mail at:

nj.taxation@treas.state.nj.us

Subscribe to *NJ Tax E-News*, the Division of Taxation's online information service, at:

www.state.nj.us/treasury/taxation/listservice.htm

in person...

Visit a New Jersey Division of Taxation Regional Office

Regional offices provide individual assistance at various locations throughout the State. Call the Automated Tax Information System or visit our home page for the address of the regional office nearest you.

To Get Forms...

- Call New Jersey's Forms Request System at 1-800-323-4400 (within NJ, NY, PA, DE, and MD) or 609-826-4400. Touch-tone phones only.
- Visit our Web site at:

www.state.nj.us/treasury/taxation/forms.htm

- Check with a New Jersey public library: forms are available at certain locations.
- Dial NJ TaxFax at 609-826-4500 from your fax machine's phone.
- Write to: NJ Division of Taxation

Taxpayer Forms Services

PO Box 269

Trenton, NJ 08695-0269

Who Can Help...

Trained volunteers in the VITA (Volunteer Income Tax Assistance) and TCE (Tax Counseling for the Elderly) Programs are available to help prepare both Federal and State returns at locations throughout New Jersey. For the location nearest you, contact the Division's Customer Service Center at 609-292-6400 or the Internal Revenue Service.

New Jersey Earned Income Tax Credit...

Call the Customer Service Center

609-292-6400 — For information, 8:30 a.m. to 4:30 p.m., Monday through Friday (except holidays).

NJ TaxTalk

TaxTalk is the portion of the Automated Tax Information System (ATIS) that provides recorded information to callers on a variety of New Jersey tax topics. Callers will have the opportunity, after certain topics, to request a form or publication pertaining to that topic. TaxTalk is available 24 hours a day, 7 days a week.

Select the 3-digit number of the topic you want to hear. Then from a Touchtone phone call 1-800-323-4400 (within NJ, NY, PA, DE, and MD) or 609-826-4400. Have paper and pencil available to take notes. Additional topics may become available after the printing of this booklet.

NJ INCOME TAX INFORMATION FOR INDIVIDUALS

Filing Your New Jersey Return

- 100 Who Must File
- 102 How and When to File an Extension
- 103 Military Extensions
- 104 How and When to Amend
- 106 Penalties, Interest & Collection Fees
- 108 Who is Required to Make Estimated Tax Payments
- 110 Interest on Underpayment of Estimated Tax Payments
- 112 Pennsylvania Residents Working in New Jersey/New Jersey Residents Working in Pennsylvania
- 114 Nonresidents

15 Nonresidents: Estimated Tax on Income From the Sale or Transfer of New Jersey Real Estate

TaxTalk — Topic Codes

- 116 Mailing Your Return With Refunds or No Tax Due
- 118 Mailing Your Return With Payments Due
- 120 How to Pay

Completing Your New Jersey Return

- 121 Social Security Number
- 122 Filing Status
- 123 Civil Union Partners
- 124 Part-Year Residents
- 126 Military Personnel
- 128 Deceased Taxpayers
- 130 Personal Exemptions

- 131 Domestic Partnership Exemption
- 132 Dependent Exemptions
- 133 Dependents Attending Colleges Exemptions
- 134 New Jersey Earned Income Tax Credit
- 135 Property Tax Deduction or Credit
- 136 Deductions
- 138 Reporting Wages
- 140 Nontaxable Income
- 142 Reporting Capital Gain Income
- 143 Reporting a Gain From the Sale of a Principal Residence
- 144 Reporting Net Profits From Your Business
- 145 Reporting Distributive Share of Partnership Income

- 146 Reporting Net Pro Rata Share of S Corporation Income
- 147 Use Tax Due on Out-of-State Purchases
- 148 Withholdings and Payments
- 150 Claiming Credit for Income or Wage Tax Paid to Another Jurisdiction
- 152 Claiming Excess Unemployment and Disability

Pension and IRA Information

- 154 Pension Income
- 156 Pension Exclusion
- 157 Employer Post-Retirement Contributions to Section 403(b) Plan
- 158 IRA Distributions
- 160 Establishing Your Roth IRA
- 162 Qualified Distributions From a Roth IRA
- 164 Nonqualified Distributions From a Roth IRA

NJ PROPERTY TAX RELIEF PROGRAMS

Homestead Rebate

- 228 General Information on the Homestead Rebate for Homeowners
- 229 General Information on the Homestead Rebate for Tenants
- 230 Amending the Homestead or FAIR Rebate Application for Tenants
- 231 Homestead Rebate Amounts for Homeowners
- 232 Homestead Rebate Amounts for Tenants
- 233 Check the Status of Your Homestead Rebate

Senior Freeze/Property Tax Reimbursement

- 216 General Information on the Senior Freeze/Property Tax Reimbursement
- 218 Eligibility Requirements
- 220 How to Apply for a Senior Freeze/ Property Tax Reimbursement

Property Tax Deduction or Credit

224 General Information on the Property
Tax Deduction or Credit

PAPERLESS FILING PROGRAMS

New Jersey WebFile

300 NJ WebFile

New Jersey E-File

304 NJ E-File

NJ TAX AND FEE INFORMATION FOR BUSINESSES

Business Registration

- 400 Starting a Business in NJ
- 401 How to File Taxes and Fees by Phone or Online
- 402 Small Business Workshops

- 404 Electing S Corporation Status
- 406 Businesses Operating in Both New York and New Jersey
- 410 Ending Your Tax Registration in New Jersey

Income Tax Withholding Information for Businesses

- 412 Reporting and Remitting NJ Income Tax Withheld
- 414 Reconciling Tax Withheld With Form NJ-W-3
- 416 Employee's Withholding Allowance Certificates, Forms W-4 and NJ-W-4
- 420 Withholding New Jersey Income Taxes
- 421 Withholding New Jersey Income Taxes for Contractor Services
- 422 Penalties, Interest & Collection Fees

Sales and Use Tax Information for Businesses

- 423 New Changes in Sales and Use Tax
- 424 General Information for Sales and Use Tax for Businesses
- 426 Use Tax
- 428 Annual Use Tax
- 429 New Jersey Sales and Use Tax EZ File Systems for Filing Forms ST-51/ST-50
- 430 Filing Sales and Use Tax Returns, Forms ST-51/ST-50
- 432 Filing Informal Sales and Use Tax Returns
- 434 Penalties, Interest & Collection Fees
- 436 Contractors
- 438 Mail Order and Internet Businesses
- 442 Urban Enterprise Zone

Lease and Rental Information for Businesses

- 444 Lease and Rental Transactions
- 448 Domestic Security Fee

Other Fees and Taxes

- 449 9-1-1 System and Emergency Response Fee
- 451 Cosmetic Medical Procedures
 Gross Receipts Tax
- 452 Dishonored Check Fee
- 454 Domestic Security Fee
- 455 Fur Clothing Retail Gross Receipts
 Tax
- 456 Hotel/Motel State Occupancy Fee and Municipal Occupancy Tax
- 458 Litter Control Fee
- 459 Motor Vehicle Tire Fee
- 460 Outdoor Advertising Fee

CORPORATIONS & PARTNERSHIPS Corporations

504 Otantina - Oam

- 501 Starting a Corporation
- 502 Filing Responsibilities
- 503 General Information on How to Dissolve, Withdraw, or Surrender a Corporation

- 504 Tax Rates and Accounting Periods
- 506 Electing S Corporation Status

Partnerships

- 508 Partnership Information
- 510 Partnership Filing Requirements
- 511 Prepayment of Partnership Filing Fee

INFORMATION FOR INDIVIDUALS ON SALES & USE TAX AND STATE FEES

General Information on Sales and Use Tax for Individuals

- 600 General Information on Sales and Use Tax for Individuals
- 601 New Changes in Sales and Use Tax

Out-of-State Purchases

602 Out-of-State Purchases

Mail Orders and Internet Purchases

604 Mail Orders and Internet Purchases

Home Improvements

606 Home Improvements

Taxability of Leases and Rentals

608 Taxability of Leases and Rentals

Other Fees and Taxes

- 609 9-1-1 System and Emergency Response Fee
- 615 Cosmetic Medical Procedures Gross Receipts Tax
- 616 Dishonored Check Fee
- 618 Domestic Security Fee
- 619 Fur Clothing Retail Gross Receipts
 Tax and Fur Clothing Use Tax
- 620 Hotel/Motel State Occupancy Fee and Municipal Occupancy Tax
- 621 Motor Vehicle Tire Fee

OTHER NJ TAX INFORMATION

New Jersey Division of Taxation Regional Offices

- 700 Asbury Park Office
- 702 Camden Office
- 704 Fair Lawn Office
- 706 Newark Office
- 708 Northfield Office
- 710 Somerville Office
- 712 Trenton Office

Income Tax Refund Information

713 Income Tax Refund Information

Other Ways to Contact the Division

714 Other Ways to Contact the Division

Order Forms Through New Jersey TaxFax

716 Order Forms Through NJ TaxFax

Taxpayers' Bill of Rights

718 Taxpayers' Bill of Rights

CATCH Program

720 CATCH Program

Inheritance and Estate Tax

722 Inheritance and Estate Tax

A	G	Property Tax Credit 30-35, 37, 42, 43
Accounting Method 14	Gains and Losses 23, 43	Property Tax Deduction 30-35, 42, 43
Address Label 16	Gambling Winnings 18, 26	Prostate Cancer Research Fund 7, 39
Age, Exemption for 17	General Rule Method 24	
- ·		Q
Alimony 18, 26, 30	Gubernatorial Elections Fund Check-Off 18	Qualified Conservation Contributions 30
Amended Returns 14	Н	Qualified Investment Fund 19, 21
Amount You Owe 39	Health Enterprise Zone Deduction 30	
Annuities 23		R
Archer MSAs 19, 30	Home, Sale of 44	Rebate, Homestead Tenant 46
	Homestead Rebate for Tenants 46	Record Keeping 15
Assembling Your Return 45	How to Pay 12	Refunds 13, 39
Awards, Prizes 18, 26		
В		Inquiry System 63
	Income—	Rental Income 18 , 26 , 45
Basis 44	Defined 18	Resident, Defined 8
Beneficiaries 14, 26	Exclusions 27, 28, 44	Residence Furnished by Employer 19, 27
Blindness, Exemption for 17	Exempt 19	Rollovers 24, 25
Breast Cancer Research Fund 5, 39	-	
Business Income 18, 22	In Respect of Decedent 14, 18, 26	Roth IRAs 25
	Installment Sales 44	Rounding Off to Whole Dollars 14
C	Interest 15	Royalties 18 , 26 , 45
Cafeteria Plans 19	Interest Income 18, 19, 21	S
Capital Gains and Losses 23, 43	IRA—	
*		S Corporations 18, 26
Capital Gains Distributions 22, 45	Contributions 24, 29	Sale of Home 44
Child Support 19 , 26 , 30	Roth 25	Scholarships and Fellowships 18, 19, 27
Children's Trust Fund 5, 39	Withdrawals 23 , 24 , 29	Self-Employed Health Insurance
Civil Unions 16	K	Deduction 30
Collection Fees 15		
Common Mistakes 7	Keogh Plan 23 , 29	Sheltered Workshop Tax Credit 36
	Korean Veterans' Memorial Fund 6, 39	Sick Pay 19, 21
Commuter Transportation Benefits 20	L	Signatures 15, 50
County/Municipality Code 16, 51	_	Social Security Number 16, 17
Credit From 2007 Return 37	Literacy Volunteers of America – New Jersey	Social Security Benefits—
Credit for Taxes Paid to Other Jurisdictions	Fund 6, 39	
35, 40	Lottery Winnings 19, 26	Exclusion for Persons not Receiving 28
20, 10	Lump-Sum Distributions 24, 41	Taxability of 19, 49
D		Statutory Employees 20
Deceased Taxpayers 13, 26	M	Students—
Dependents 17	Meals and Lodging 19	Filing Requirements 8
•	Medical Expenses 29	Dependents Attending Colleges 17
Disability—	Military Personnel 10	Dependents Attending Coneges 17
Exemption for 17		T
Income 19	Pensions, Military 23	Tax—
Disability Insurance Contributions, Excess	Moving Expenses 21	Preparers 15
Withheld 38	Mutual Funds, Reporting Dividends From 22	*
Dividends 18, 22		Rate Schedules 62
	N	Table 53
Domestic Partnership 17	New Jersey Veterans Haven Support Fund 7, 39	Withheld 36
Domicile 9	New York, Income From 41	Tax Assistance 63
Drug Abuse Education Fund 6, 39	NJ-AIDS Services Fund 6, 39	Tax-Exempt Housing 31, 49
E	Nonresident, Defined 8	Taxpayers' Bill of Rights 10
	Nomesiacht, Deimea 6	
Early Retirement Benefits 23	0	TaxTalk 63
Earned Income Tax Credit 29, 37	Other Retirement Income Exclusion 28	Three-Year Rule Method 23
Employee Business Expenses 20	Organ and Tissue Donor Awareness Education	Trusts and Estates 14, 18, 26
Enclosures With the NJ-1040 45		
Endangered Wildlife Fund 5, 39	Fund 6, 39	U
	Overpayment 13, 39	UI/WF/SWF, Excess Withheld 38
Estates and Trusts 14, 18, 26	Р	Unemployment Compensation 19
Estimated Tax 14, 37		Use Tax 36
Exemptions 17, 29	Part-Year Residents/Nonresidents 8, 9	U.S.S. NJ Educational Museum Fund 5, 39
Extension of Time to File 11	Partners and Partnerships 14, 18, 26	O.S.S. W. Educational Wascam I and S, S)
	Penalties 15	V
F	Early Withdrawal of Savings 21	Vietnam Veterans' Memorial Fund 5, 39
Federal/State Tax Agreement 15	Underpayment of Estimated Tax 36	
Filing Requirements 8		W
Filing Status 16	Pennsylvania, Income From 41	Wages 19
	Pension Exclusion 27	Wage and Tax Statement (W-2) 20, 37
Fiscal Year 11	Pensions 23	When to File 11
401(k) Plans 24	Philadelphia, Income From 42	
Fraudulent Return 15	Postmark Date 11	Where to Send Your Return/Application 13, 50
	Privacy Act Notification 15	Which Form to Use 8
		Who Must File 8
	Prizes, Awards 18, 26	World Trade Center Scholarshin Fund 7 30